

www.irs.gov

Form 656 (Rev. 02-2007) Catalog Number 16728N

Form 656


Offer in Compromise

IMPORTANT! THIS BOOKLET CONTAINS INFORMATION THAT YOU NEED IN ORDER TO PREPARE A COMPLETE AND ACCURATE OFFER IN COMPROMISE. PLEASE READ THESE INSTRUCTIONS CAREFULLY BEFORE ATTEMPTING TO COMPLETE THE ENCLOSED FORMS.

CONTENTS

	What is an Offer in Compromise?	1
	Step One: Is Your Offer in Compromise "Processable"?	2
	Step Two: What We Need to Fully Evaluate Your Offer	3
	Step Three: Determining the Amount of Your Offer	5
	Step Four: Completing Form 656, Offer in Compromise	.10
	Step Five: Offer in Compromise Application Fee and Payments	.12
	Step Six: Where you need to Send Your Offer	.14
	Step Seven: What to Expect After the IRS Receives Your Offer	.15
	Step Eight: Offer in Compromise Summary Checklist	.17
	Important Information You Need To Know Regarding the Offer in Compromise	.18
	Terms and Definitions	.19
•	Removable Forms – Form 656, Offer in Compromise Application Fee and Payment Worksheet, Form 656-A, Form 656 - PPV, Form 433-A, and Form 433-B,	.21

Note: If you have any questions, please call our toll-free number at 1-800-829-1040. You can get forms and publications by calling toll free at 1-800-829-3676 (1-800-TAX-FORM), or by visiting your local Internal Revenue Service (IRS) office or our web site at www.irs.gov.



What is an Offer in Compromise?

An Offer in Compromise (OIC) is an agreement between the taxpayer and the government that settles a tax liability for payment of less than the full amount owed.

The IRS will generally accept an Offer in Compromise when it is unlikely that the tax liability can be collected in full and the amount offered reasonably reflects collection potential. An OIC is a legitimate alternative to declaring a case currently not collectible or to a protracted installment agreement. The goal is to achieve collection of what is potentially collectible at the earliest possible time and at the least cost to the government.

The success of the Offer in Compromise program will be assured only if taxpayers make adequate compromise proposals consistent with their ability to pay and the Service makes prompt and reasonable decisions. Taxpayers are expected to provide reasonable documentation to verify their ability to pay. The ultimate goal is a compromise which is in the best interest of both the taxpayer and the Service. Acceptance of an adequate offer will also result in creating for the taxpayer an expectation of, and a fresh start toward, compliance with all future filling and payment requirements.

- Doubt as to Collectibility. This means that doubt exists that the taxpayer could ever pay the full amount of tax liability owed within the remainder of the statutory period for collection. The IRS will consider a doubt as to collectibility offer (absent special circumstances) when the taxpayer is unable to pay the taxes in full either by liquidating assets or through current installment agreement guidelines. The taxpayer must submit the appropriate collection information statement along with all required supporting documents.
- **Doubt as to Liability.** This means that a legitimate doubt exists that

the taxpayer owes part or all of the assessed tax liability. To submit a Doubt as to Liability OIC, the taxpayer must use Form 656-L, which can be obtained by calling the toll free number 1-800-829-1040, or by visiting their local IRS office, or our web site at www.irs.gov.

- Effective Tax Administration (ETA).

 This means that the taxpayer does not have any doubt that the tax is correct and there is potential to collect the full amount of the tax owed, but an exceptional circumstance exists that would allow us to consider an offer.

 To be eligible for compromise on this basis, a taxpayer must demonstrate that the collection of the tax would create an economic hardship or would be unfair and inequitable. For an ETA offer, a taxpayer must submit:
 - A collection information statement with all appropriate attachments,
 and
 - A written narrative explaining the taxpayer's special circumstances and why paying the tax liability in full would create an economic hardship or would be unfair and inequitable.

The taxpayer *must* also attach appropriate documentation that will support their request for an ETA offer such as proof of unusual expenses that would cause an economic hardship if the taxes were collected in full.

Note: An important factor in determining the type of offer to submit is the potential ability to pay the liability in full. If the taxpayer cannot pay their liability in full, then they should submit a Doubt as to Collectibility offer. However, if potential exists to pay their liability in full, but the collection of the tax would create an economic hardship or would be unfair or inequitable, then they should submit an Effective Tax Administration (ETA) offer.

Step One: Is Your Offer in Compromise "Processable?"



PLEASE DO NOT GO ANY FURTHER WITHOUT FIRST DETERMINING WHETHER OR NOT YOU ARE ELIGIBLE TO HAVE YOUR OFFER IN COMPROMISE PROCESSED AT THIS TIME.

	order to determine whether or not you are eligible to have your Offer in Compromise processed, pleaswer the three questions below:		NO
		YES	NO
1.	Do you currently have an open bankruptcy proceeding? You should contact your Bankruptcy Attorney if you are not certain. If you are involved in an open bankruptcy proceeding, contact your local IRS Insolvency office. If you do not know the location of your local IRS Insolvency office, then you may call 1-800-829-1040. They will be able to provide you with the local number. Any resolution of your outstanding tax liabilities generally must take place within the context of your bankruptcy proceeding. If you answered YES to this question, then stop here. You are not eligible to have your offer considered or processed at this time.		
2.	Offer in Compromise Application Fee — Your offer must include the \$150 application fee or a completed Form 656-A, Income Certification for Offer in Compromise Application Fee and Payment, if you are requesting an exception of the fee because of your income. Offers received without the \$150 fee or a completed Form 656-A will not be accepted for processing. Please see Step Five on Page 12 of this package for more information on the application fee and to determine if you qualify for the exception.		
	Have you attached the \$150 application fee or the Form 656-A, which ever is applicable, to the Form 656? If you answered NO to this question, Stop Here. You are not eligible to have your offer considered or processed at this time.		
3.	Cash payment and Periodic Payment Offers — Your offer must include your 20% payment for Lump Sum Cash payment offers, or your first installment payment of your Periodic Payment offer (Short Term or Deferred). If you are requesting an exception to the 20% down payment or your initial periodic payment because of your income level, then you must complete Form 656-A, Certification of Offer in Compromise Application Fee and Payment. Offers received without one of these will not be accepted for processing. Please see Step Five on Page 12 of this package for more information on the Cash Payment and Periodic Payment Offer.		
	Have you attached either the 20% payment for Lump Sum Cash payment offers or your first installment payment for a Periodic Payment Offer, or, the Form 656-A? If you answered NO to this question, Stop Here. You are not eligible to have your offer considered or processed at this time.		
N	OTE: If you currently have an approved installment agreement with IRS and are currently making installment payments to IRS, then you may stop making those installment agreement payments when you submit a Periodic Payment offer. This will allow you to make your payments required under the Periodic Payment guidelines. You do not have to make both installment agreement payments and periodic payments at the same time.		
	However this procedure does not apply to Lump Sum Cash Offers. If you submit a Lump Sum Cash offer and you are currently making installment agreement payments, then you must continue to make your installment agreement payments until your offer is accepted. If it is not		

accepted, then installment agreement payments must continue.

Step Two: What We Need to Fully Evaluate Your Offer

 You must file all tax returns that you were legally required to file prior to submitting an Offer in Compromise. If you have not filed all required tax returns, you will be asked to do so before we begin to evaluate your offer.

This includes but is not limited to:

All Income Tax, Employment Tax, and Excise Tax returns, along with all returns required to be filed by Partnerships, Limited Liability Companies, or closely held Sub-Chapter S Corporations.

If you did not file a return for a specific year prior to submitting your OIC because you were not legally required to file the return, then you **must** include a detailed explanation of your circumstances with your OIC.

If you used an employee leasing company for all or part of the time during the past three years, then please provide a detailed explanation of your circumstances with your offer by providing the exact dates you used the employee leasing company, the name and address of the leasing company, and EIN of the leasing company, and whether or not you are still using them.

- 2. If you are a business with employees, then you must have made all required federal tax deposits for the current quarter. If you have not made all the required deposits, you will be asked to do so before we begin to evaluate your offer. In addition, you must remain current on all filing and deposit requirements while your offer is being investigated.
- 3. ESTIMATED TAX PAYMENTS MUST BE UP TO DATE FOR THE CURRENT YEAR — We will not process your offer to completion if we determine that your estimated tax payments for the current year's income tax liability are not paid up to

date. If we determine this to be the case, you will have one opportunity to make the required payments before we return your offer.

NOTE: If you fail to comply with items 1, 2, and 3, then your offer will be returned to you and we will keep your \$150 application fee as well as any payments you made with your offer, such as the 20% payment or your first installment.

4. COMPLETE AN ACCURATE
FORM 656 — Complete all applicable
items on Form 656, which is the
official compromise agreement.
You must sign Form 656. If someone
else prepared the offer package, then
please see the instructions in Step
Four, Section IX and X, found on
Page 11 of this package. If your Form
656 was prepared by an authorized
representative, you must include
a completed Form 2848, Power
of Attorney and Declaration of
Representative, with your offer, unless
a copy is already on file with the IRS

Detailed instructions for the completion of Form 656 are found on Pages 10 and 11 of this package.

Common errors to avoid in completing Form 656:

- The taxpayer's name is missing.
- The street address is missing or incomplete.
- The social security number (SSN) or employer identification number (EIN) is missing, incomplete, or incorrect.
- The preprinted terms and conditions listed on the Form 656 have been altered or deleted.
- An offer amount or payment term is missing.
- A required signature is missing.

5. COMPLETE AN ACCURATE **COLLECTION INFORMATION** STATEMENT (Form 433-A and/or Form 433-B) — You *must* provide financial information when you submit offers based on doubt as to collectibility and effective tax administration. You *must* send us current information that reflects your financial situation for the three months immediately prior to the date you submitted your Offer in Compromise. Collection information statements *must* show all assets and income. The offer investigator needs this information to evaluate your offer and may ask you to update it or verify certain financial information. These forms must be filled in completely. We may return offer packages that are incomplete. Annotate items that do not apply to you with "N/A." Provide all the information required to support your financial condition. Required items of documentation are clearly indicated on the collection information statements with attachment symbols. Photo copies of these support documents are acceptable.

When only one spouse has a tax liability but both have incomes, only the spouse responsible for the tax debt is required to sign the necessary collection information statements. The responsible spouse should include only his/her assets and liabilities on his/her collection information statements. However, the income and expenses of the entire household is required on the responsible spouse's collection information statements. The entire household includes spouse. domestic partner, significant other. children, and others that contribute

to the household. This is necessary for the IRS to evaluate the income and expenses allocable to the liable taxpayer.

In states with community property laws, we require collection information statements from both spouses. We may also require financial information on the non-liable spouse, or cohabitant(s), for offer verification purposes, even when community property laws do not apply.

- 6. RESPOND PROMPTLY TO REQUESTS FOR ADDITIONAL INFORMATION While we are evaluating your offer, we may contact you for any information that is missing or requires clarification. You must respond within the time frame given to you by IRS or, we will not give your offer any further consideration. Your offer will be returned to you and we will keep your \$150 application fee as well as any payments you made with your offer such as the 20% payment or your first installment.
- 7. WE WILL NOT CONSIDER OFFERS WHERE LIABILITIES HAVE NOT BEEN ASSESSED You can not submit an offer that is solely for a tax year or tax period that has not been assessed. Your offer will be returned if you submit an offer that is solely for an unassessed tax year or tax period and you will forfeit your application fee and payment.
- 8. MAKE COPIES OF REMOVABLE FORMS AND DOCUMENTS — This is a reminder that you should make copies of all the removable forms and documents that you send to the IRS. You should keep these copies with your records.

Step Three: Determining the Amount of Your Offer

Doubt as to Collectibility

Your offer amount must equal or exceed your reasonable collection potential amount. The information provided on the collection information statements (Form 433-A and Form 433-B) assists us in determining the reasonable collection potential (RCP). The RCP equals the net equity of your assets plus the amount we could collect from your future income. If our financial analysis indicates that you have the ability to fully pay the tax liability, either immediately or through an installment agreement, your offer will be rejected. Exception: special circumstances. Please see below for more information on special circumstances. You must offer an amount greater than or equal to the RCP amount. All offer amounts must exceed zero.

If special circumstances cause you to offer an amount less than the RCP, you *must* complete Section VI, "Explanation of Circumstances," on Form 656, explaining your situation. You *must* also attach to Form 656 any supporting documents to help support your special circumstances. Special circumstances

may include factors such as advanced age, serious illness from which recovery is unlikely, or any other factors that have an impact upon your ability to pay the total RCP and continue to provide for the necessary living expenses for you and your family.

If you are a wage earner or selfemployed individual, completion of the worksheet on Pages 8 and 9 will give you a good estimate of what an acceptable offer amount may be. You will use the information on your Form 433-A to complete the worksheet.

Effective Tax Administration (ETA)

Complete Form 433-A or Form 433-B, as appropriate, and attach to Form 656. You *must* complete Section VI, "Explanation of Circumstances," on Form 656, explaining your exceptional circumstances and why requiring payment of the tax liability in full would either create an economic hardship or would be unfair and inequitable. You *must* also attach to Form 656 any documents to help support your exceptional circumstances.

Determine Your Payment Terms

There are three payment plans you and the IRS may agree to:

■ Lump Sum Cash Offer – This option requires the offer amount to be paid in five or fewer installments, upon written notice of acceptance. Twenty percent of the total amount of the offer must be paid when you submit the Form 656.

If these installments will be paid in five months or less, you should offer the realizable value of your assets plus the total amount we could collect over 48 months of payments (or the remainder of the statutory period for collection, whichever is less).

If these installments will be paid in more than five months, you should offer the realizable value of your assets plus the total amount we could collect over 60 months of payments (or the remainder of the statutory period for collection, whichever is less.)

We may file a Notice of Federal Tax Lien on tax liabilities to be compromised under Lump Sum Cash Offer.

■ Short Term Periodic Payment
Offer – This option requires the offer
amount to be paid within 24 months
from the date IRS received the offer.
The first payment must be submitted
with your Form 656. You must
continue to make regular payments
during your offer investigation. Failure
to make regular payments during your
offer investigation will cause your offer
to be withdrawn.

The offer must include the realizable value of your assets plus any amount we could collect over 60 months of payments (or the remainder of the statutory period of collection, whichever is less.) If you do not have this information you may call our toll free number at 1-800-829-1040.

We may file a Notice of Federal Tax Lien on tax liabilities to be compromised under Short Term Periodic Payment Offer.

■ Deferred Periodic Payment Offer – This option requires you to pay the offer amount over the remaining statutory period for collecting the tax. This offer option must include the realizable value of your assets plus the amount we could collect through monthly payments during the remaining life of the collection statute. As with the Short Term Periodic Payment above, the first payment must be submitted with your Form 656. You must make regular payments during your offer investigation. Failure to make regular payments during your offer investigation will cause your offer to be withdrawn.

NOTE: Generally the collection statute is 10 years from the date that your liability was assessed. You can call the toll free number 1-800-829-1040 for assistance in calculating the remaining time on your collection statute.

Use the worksheet on pages 8 and 9, multipy the amount from item 12, Box 0, by the number of months remaining on the collection statute. Add that amount to item 11, Box N, and use the total as the basis for your offer amount in Section IV of Form 656.

As with Short Term Periodic
Payment Offers, we may file a
Notice of Federal Tax Lien on tax
liabilities to be compromised under
Deferred Periodic Payment Offer.

Note: The worksheet on Pages 8 and 9 instructs wage earners and self-employed individuals how to figure the appropriate amount for Lump Sum Cash, Short Term Periodic Payment and Deferred Periodic Payment Offers.

Offer in Compromise Worksheet

Please see Pages 8 and 9.

Funding Your Offer

If you do not have the cash to pay your offer amount immediately, you should begin the process of exploring options to finance your offer amount. Options you may want to consider include liquidating assets, obtaining a loan from a lending institution, borrowing on your home equity through a second mortgage or reverse mortgage, or borrowing funds from family members or friends.

Worksheet to Calculate an Offer Amount For use by Wage Earners and Self-Employed Individuals.

Keep this worksheet for your records. Do not send to IRS.

Use this Worksheet to calculate an offer amount using information from Form 433-A.

1. Enter total	checking account bala	inces fror	m Item 11c			А	
2. Enter total other account balances from Item 12c							
If less than 0, enter							
	C						
4. Enter total	cash on hand from Ite	m 14a				D	
5. Enter life i	nsurance cash value fr	rom Item	16f			E	
6. Enter total	accounts/notes receive	able from	Item 23m			F	
				Subtotal: A	Add boxes A through F	= G	
7. Purchase	d Automobiles, Trucks	s, and Ot	ther License	d Assets		Individual asset value	
	Enter current value for each asset				Enter loan balance for each asset	(if less than 0, enter 0)	
Erom line 19e	\$	v 0 –	¢			_ =	
	\$					- = - =	
	\$				_\$	_ =	
Trom into 100	Ψ	_ x .0 -	Ψ	777	<u> </u>		
					Subtotal	= H	
8. Real Esta	te					Individual asset value	
	Enter current value				Enter loan balance	(if less than 0,	
	for each asset				for each asset	enter 0)	
		= 8. x	\$		-\$	_ =	
From line 20b	\$	_ x .8 =	\$		- \$	_ =	
					Subtotal	=	
9. Personal						Individual asset value	
	Enter current value for each asset				Enter loan balance for each asset	(if less than 0, enter 0)	
From line 21b	\$	_ x .8 =	\$		- \$,	
From line 21c	\$				 \$	_ =	
From line 21d	\$	_ x .8 =	\$		- \$	_ =	
From line 21e	\$	_ x .8 =	\$		- \$	_ =	
					Subtotal	= J	
From line 21a	\$	_ x .8 =	\$		- \$	_ =	
					Subtract	— \$ 7720.00	
					Subtotal	= K	
10.5						Individual	
10. Business	Assets Enter current value				E 1	Individual asset value	
	for each asset				Enter loan balance for each asset	(if less than 0, enter 0)	
From line 22b	\$	_ x .8 =	\$		- \$	_ =	
From line 22c	\$	_ x .8 =	\$		- \$	_ =	
	\$				- \$		
From line 22e	\$	_ x .8 =	\$		- \$	_ =	
					Subtotal	= L	
From line 22a	\$	_ x .8 =	\$			_ =	
					Subtract	— \$ 3860.00	
					Subtotal	_ M	

11. Add amounts in	n Boxes G through M to obtain your	total equity and assets = N
This	from Item 34 \$ rom Item 45 and subtract - \$ Net Difference = amount would be available monthly on your tax liability.	If Box O is 0 or less, STOP. Use the amount from Box N to base your offer amount in Section IV of Form 656. Your offer amount must equal or exceed (*) the amount shown in Box N.
13a. If you will pay the in 5 months on	he offer amount	13b. If you will pay the offer amount in more than 5 months but less than 2 years:
Enter amount from Box O Multiply by	\$ x 48 (or the number of months remaining on the ten-year statutory period for collection, whichever is less) = P	Enter amount from Box O Multiply by
Enter amount from Box N	+ 0	Enter amount from Box N +
Add amounts in Box P and Box Q	Use the amount from Box R to base your offer amount in Section IV of Form 656. Note: Your offer amount must equal or exceed (*) the amount shown in Box R.	Add amounts in Box S and Box T Use the amount from Box U to base your offer amount in Section IV of Form 656. Note: Your offer amount must equal or exceed (*) the amount shown in Box U.

Note: Do not compute your offer amount using 13a or 13b if your statute expiration date(s) is less than five years from the date of your offer. Instead, refer to Page 6 under Deferred Payment Offer.

* Unless you are submitting an offer under effective tax administration or doubt as to collectibility with special circumstances considerations, as described on Page 1.

By law, the IRS has the authority to collect outstanding federal taxes for ten years from the date your liability is assessed. There may be circumstances that extend the ten year collection statute such as when a taxpayer files bankruptcy or an Offer in Compromise.

The IRS may adjust the RCP during the investigation to a higher or lower amount, depending upon the facts and circumstances of your individual case.

Step Four: Completing Form 656, Offer in Compromise

Note: If you have any questions about completing this form, you may call toll free at 1–800–829–1040 or visit your local IRS office or our website at www.irs.gov. We may return your offer if you fail to follow these instructions.

Section I:

Enter your name and home or business street address. Show **both names** on a joint offer for joint liabilities. You also should include a mailing address if it is different from your street address.

If you owe a liability -

Jointly with another person and both of you agree to submit an offer, send only one Form 656, Offer in Compromise, and one \$150 application fee (or Form 656-A, if applicable) and one payment (20% of the amount offered or first initial payment).

By yourself (such as employment taxes), and other liabilities with another person (such as income taxes), but only you are submitting an offer, then list all tax liabilities on one Form 656 and submit one \$150 application fee (or Form 656-A, if applicable) and one payment (20% of amount offered or first initial payment).

By yourself and another one jointly, and both of you submit an offer, then you must show all tax liabilities on

your Form 656 and submit **one** \$150 application fee (or Form 656-A, if applicable) and payment (20% of offer amount or first initial payment). **The other person** should show **only** the joint tax liability on their Form 656 and submit **one** \$150 application fee (or Form 656-A, if applicable) and payment (20% of amount offered or first initial payment)

Please see the matrix in Step 5, Page 12, for further instructions and examples.

Enter the social security number(s) for the person(s) submitting the offer. For example, enter the social security number of both spouses when submitting a joint offer for a joint tax liability. However, when only one spouse submits an offer, enter only that spouse's social security number

Enter the employer identification number for offers from businesses.

Show the employer identification numbers for all other businesses that you own or in which you have an ownership interest, even if they are not included in the offer.

Section II:

Identify the type of tax liability you owe and enter the tax year or period. Letters and notices from us and Notices of Federal Tax Lien show the tax periods for trust fund recovery penalties.

Section III:

Check the appropriate box(es) describing the basis for your offer.

Doubt as to Collectibility offers require you to complete a Form 433-A, *Collection Information Statement for Wage Earners and Self-Employed Individuals*, if you are an individual taxpayer, or a Form 433-B, *Collection Information Statement for Businesses*, if you are a corporation or other business taxpayer.

Effective Tax Administration offers require you to complete a Form 433-A, Collection Information Statement for Wage Earners and Self-Employed Individuals, if you are an individual taxpayer, or a Form 433-B, Collection Information Statement for Businesses, if you are a corporation or other business taxpayer. Complete Section VI, "Explanation of Circumstances."

Note: Attach to the upper left corner of Form 656 the six (6) pages of the collection information statement(s) and all related documents before you send it to us.

Section IV:	Enter the total amount of your offer (see Page 5, Step Three, "Determining the Amount of Your Offer"). Your offer amount cannot include a refund we owe you or amounts you have already paid.	Check the appropriate payment box (Lump Sum Cash Offer, Short Term Periodic Payment Offer, or Deferred Periodic Payment Offer — see Page 6, "Determine Your Payment Terms") and describe your payment plan in the spaces provided.
Section V:	It is important that you understand the requirements listed in this section. Pay particular attention to Items (d), (f)	and (g), as they address the future compliance provision and refunds.
Section VI:	Explain your reason(s) for submitting your offer in the "Explanation of Circumstances." You may attach	additional sheets if necessary. Include your name and SSN or EIN on all attachments.
Section VII:	Explain where you will get the funds to pay the amount you are offering.	
Section VIII:	All persons submitting the offer must sign and date Form 656. Include titles of authorized corporate officers,	executors, trustees, Powers of Attorney, etc., where applicable.
Section IX:	If someone other than the taxpayer prepared this Offer in Compromise, the	taxpayer should insert the name and address of the preparer (if known) in Section IX.
Section X:	Paid Preparer Use Only.	Please see the "Privacy Act Notice" in Form 656.
Section XI:	If you want to allow the IRS to discuss your Offer in Compromise with a friend, family member, or any other person, including an individual you paid to prepare this form, check the "Yes" box in Section XI, "Third Party Designee," on your Form 656. Also enter the designee's name and phone number. Checking the "Yes" box allows the IRS to contact another person and discuss with that person any additional information the IRS needs to process your offer.	This additional information may include information about tax liabilities you failed to list in Section II on your Form 656 or returns you have failed to file. If your contact person is an attorney, CPA, or enrolled agent and you wish to have them represent you regarding this offer, a Form 2848, Power of Attorney and Declaration of Representative, should be completed and submitted with your offer.
Note: Staple in the upper left corner the four (4) pages of Form 656 k send it to us.		

Step Five: Offer in Compromise Application Fee and Payments

		1	1	1	Y	1	
	One person is liable	Two people are liable for one joint liability	Two people have joint liabilities but want to file separate offers	Two people have joint liabilities and one has joint and separate liabilities	Corporation is proposing an offer	Partnership is proposing an offer	Individual and Corpo- rate or Partnership liabilities
Number of Forms 656 required	1	1	2 Each will show the joint liabilities	One with the joint and the 2nd with the joint and separate liabilities	1	1	2
Number of fees to be sent with the Form 656*	1 - \$150 fee	1 - \$150	2 - \$150	2 - \$150	1 - \$150	1 - \$150	2 - \$150
Lump Sum Cash Offer amount to be sent with the Form 656	20% of the amount offered	20% of the amount offered	20% for each offered amount	20% for each offered amount	20% of the amount offered	20% of the amount offered	20% for each offered amount
Amount to be sent with the Short Term or Deferred Periodic Payment Offer	First payment amount shown in Section IV of the Form 656	First payment amount shown in Section IV of the Form 656	First payment for each offer that is shown in Section IV of the Form 656	First payment for each offer that is shown in Section IV of the Form 656	First payment amount shown in Section IV of the Form 656	First payment amount shown in Section IV of the Form 656	First payment for each offer that is shown in Section IV of the Form 656

- A. The application fee and payment are due on all offers at the time you submit your offer. Please staple **both** the application fee **and** payment to the front of your Form 656. Any offer submitted without the application and payment will be returned to you without further consideration.
 - * **EXCEPTION:** If you certify that your total monthly household income is at or below levels based on the IRS OIC Low Income Guidelines, then you may be exempt from the application fee and the payment (20% of the amount offered or the initial payment) as described above. The exception for taxpayers with incomes below these levels only apply to individuals. It does not apply to other entities such as corporations, partnerships, and LLC.'s.
 - To determine if you qualify for the exemption, please complete the attached Offer in Compromise Application Fee and Payment Worksheet. If you do qualify, then you must complete and sign form 656A.
- B. Do not send cash. Please make all checks or money orders payable to the "United States Treasury".
- C. The application fee can only be returned to you if the IRS determines that your offer is not processable. If your offer is determined to be not processable (see Page 2 for the 3 processable requirements), then IRS will return your application fee.

However if your offer is determined to be not processable and you have made either the 20% initial payment for Lump Sum Cash offer, or the first initial installment for the Short Term Periodic Payment Offer or Deferred Periodic Payment Offer, these payments will not be refunded to you. They will be applied to your outstanding tax liability and your offer will be returned to you as not processable.

- D. If your offer is determined to be processable and later in the investigation, the offer is returned, rejected, or withdrawn, the application fee and payments will be applied to your outstanding tax liability.
- E. If you have any additional questions about your Offer in Compromise, application fee or payments, please call toll free at 1-800-829-1040, visit our web site at www.irs.gov or visit your nearest IRS office. You will find the exact address in your local phone book under U.S. Government.

Step Six: Where You Need to Send Your Offer

Where to File

IF YOU RESIDE IN

Alaska, Alabama, Arizona, California, Colorado, Hawaii, Idaho, Kentucky, Louisiana, Mississippi, Montana, Nevada, New Mexico, Oregon, Tennessee, Texas, Utah, Washington, Wisconsin or Wyoming,

AND

You are a wage earner, retiree, or a self-employed individual without employees,

THEN MAIL

Form 656 and attachments to:

Memphis Internal Revenue Service Center COIC Unit PO Box 30803, AMC Memphis, TN 38130-0803 You are **OTHER** than a wage earner, retiree, or a self-employed individual without employees,

THEN MAIL

AND

Form 656 and attachments to:

Memphis Internal Revenue Service Center COIC Unit PO Box 30804, AMC Memphis, TN 38130-0804

IF YOU RESIDE IN

Arkansas, Connecticut, Delaware, District of Columbia, Florida, Georgia, Illinois, Indiana, Iowa, Kansas, Maine, Maryland, Massachusetts, Michigan, Minnesota, Missouri, Nebraska, New Hampshire, New Jersey, New York, North Carolina, North Dakota, Ohio, Oklahoma, Pennsylvania, Puerto Rico, Rhode Island, South Carolina, South Dakota, Vermont, Virginia, West Virginia or have a foreign address,

AND

You are a wage earner, retiree, or a self-employed individual without employees,

THEN MAIL

Form 656 and attachments to:
Brookhaven Internal Revenue Service
Center COIC Unit
PO Box 9007
Holtsville, NY 11742-9007

AND

You are **OTHER** than a wage earner, retiree, or a self-employed individual without employees,

THEN MAIL

Form 656 and attachments to:
Brookhaven Internal Revenue Service
Center COIC Unit
PO Box 9008
Holtsville, NY 11742-9008

Step Seven: What to Expect After the IRS Receives Your Offer

How We Consider Your Offer	An offer examiner will evaluate your offer and may request additional documentation from you to verify financial or other information you provide. The examiner will then make a recommendation to accept or reject the offer. The examiner may also	return your offer if you do not provide the requested information. The examiner may decide that a larger offer amount is necessary to justify acceptance. You will have the opportunity to amend your offer.	
Additional Agreements	When you submit certain offers, we may also request that you sign an additional agreement requiring you to:	Pay a percentage of your future earnings.Waive certain present or future tax benefits.	
Withholding Collection Activities	There are certain circumstances where we will withhold collection activities while we consider your offer. We will not act to collect the tax liability: While we investigate and evaluate your offer. For 30 days after we reject an offer.	 While you appeal an offer rejection. The above do not apply if we find any indication that you submitted your offer to delay collection or cause a delay which will jeopardize our ability to collect the tax. However, a Notice of Federal Tax Lien may be filed at any time while your offer is being considered 	
Periodic Payments Requirements	If you choose one of the Periodic Payment options, then you are required to continue to make payments while your offer is being investigated. The removable Form 656-PPV is to be used to make these periodic payments. The instructions to complete Form 656-PPV are contained on the form as well as the proper address to mail your payments to. It is important to note that	the address where you send your periodic payments is different from the address where you submit your offer form. Be sure you send your periodic payment and Form 656-PPV to the address listed on the Form 656-PPV, as it applies to where you originally filed your offer.	

NOTE: Step Seven continues on Page 16.

If We Accept Your Offer

If we accept your offer, we will notify you by mail. When you receive your acceptance letter, you must:

- Promptly pay any unpaid amounts that become due under the terms of the offer agreement. You must comply with the payment terms specified in the agreement in a timely manner or your offer and agreement will be in default.
- Comply with all the terms and conditions of the offer, along with those of any additional agreement.
- Promptly notify us of any change of address until you meet the conditions of your offer. Your acceptance letter will indicate the IRS office to contact if your address changes. Your notification allows us to contact you immediately regarding the status of your offer.

We will release all Notices of Federal Tax Lien when you satisfy the payment terms of the offered amount. For an immediate release of a lien, you can submit certified funds with a request letter to the address on the acceptance letter.

Once your offer is accepted, not filing returns or paying taxes when due could result in the default of an accepted offer (see Section V (d) of Form 656 for the

future compliance provision). If you default your agreement, we will reinstate the unpaid amount of the original tax liability, file a Notice of Federal Tax Lien on any tax liability without a filed notice, and resume collection activities. The future compliance provision applies to all offers based on **Doubt as to Collectibility and Effective Tax Administration offers**.

We will not default your offer agreement when you have filed a joint offer with your spouse or ex-spouse as long as you have kept or are keeping all the terms of the agreement, even if your spouse or exspouse violates the future compliance provision.

The offer agreement requires you to forego certain refunds, and to return those refunds to us if they are issued to you by mistake. These conditions are also listed on Form 656, Sections V (f) and (g). For example, if your offer was accepted by the IRS in the tax year 2006, the IRS would keep the refund due to you with respect to the tax year 2006, which you would normally receive in calendar year 2007 (because the due date for filing the tax year 2006 is April 15, 2007).

If We Reject Your Offer

We will notify you by mail if we reject your offer. In our letter, we will explain our reason for the rejection. We will also keep your \$150 application fee and payments. If your offer is rejected, you have the right to:

Appeal our decision to the Office of Appeals within thirty days from the date of our letter. The letter will include detailed instructions on how to appeal the rejection.

Step Eight: Offer in Compromise Summary Checklist

you	ow is a checklist of items that you should ur Form 656, <i>Offer in Compromise</i> . This chamit with your offer.				
	Did you answer YES to question one on Page 2? If you did, then please do not submit Form 656 because you are not eligible to have your offer considered at this time.		You either attached the application fee in the designated area on the Form 656 or attached the Form 656-A certification, whichever is applicable. If you attached Form 656-A, then		
	Did you answer NO to questions two or three on Page 2? If you did, then please do not submit Form 656 because you are not eligible to have your offer considered at this time.				you must complete the Offer in Compromise (OIC) Application Fee and Payment Worksheet and attach it to your offer.
	Have you properly completed Form 656, <i>Offer in Compromise</i> , by following the instructions on Pages 10 and 11?			You have attached to Form 656 either the 20% payment for the Lump Sum Cash offer, or the first installment payment for either the Short Term Periodic Payment or	
	The preprinted terms and conditions listed on Form 656 have not been altered or deleted.			Deferred Periodic Payment, OR attached Form 656-A certification, which ever is applicable. If you attached Form 656-A, then you mus	
	Are you using the most current versions of Form 656, Form 433-A, and Form 433-B as instructed on Page 4?				
	You included your name (or names, if joint).		places on Form 433-A and/or Form 433-B.		
	You included your social security number (SSN) (both SSNs are required if filing a joint offer) and/or employer identification number (EIN) and it is accurate.		Your offer amount is greater than or equal to the reasonable collection potential (RCP) as described on Page 5 and calculated on Page 9, unless your offer is based on Effective Tax Administration.		
	You included an offer amount (the amount must be greater than		If applicable, are Sections IX and XI, on Form 656 completed?		
	zero) or payment term. You signed the Form 656. If this is		If applicable, is Section X on Form 656 completed and signed ?		
	a joint Form 656, both spouses must sign Form 656.		Have you properly identified where to mail your Form 656 from the		
	You included complete financial information (Form 433-A or Form 433-B, or both) and all attachments as instructed on Page 4		instructions on Page 14?		

If you have any questions, please call our toll-free number at 1–800–829–1040. You can get forms and publications by calling toll free at 1–800–829–3676 (1–800–TAX–FORM), or by visiting your local Internal Revenue Service (IRS) office or our website at www.irs.gov.

Important Information Regarding the Offer in Compromise

Statute of Limitations for Assessment and Collection is Suspended — The statute of limitations for assessment and collection of a tax debt is suspended while an OIC is "pending," or being reviewed. The Offer in Compromise is pending starting with the date an authorized IRS employee determines the Form 656 Offer in Compromise, can be processed and signs the Form 656. The OIC remains pending until an authorized IRS employee accepts, rejects, returns, or acknowledges withdrawal of the offer in writing. If a taxpayer appeals an OIC that was rejected, the IRS will continue to treat the OIC as pending until the Appeals Office accepts or rejects the OIC in writing.

Taxpayers Must File and Pay Taxes — In order to avoid defaulting an OIC once it is accepted by the IRS, taxpayers must remain in compliance in the filing and payment of all required taxes for a period of five years, or until the offered amount is paid in full, whichever is longer. Failure to comply with these conditions will result in the default of the OIC and the reinstatement of the tax liability.

Federal Tax Liens Are Not Released — If there is a Notice of Federal Tax Lien on record prior to the OIC being submitted, the lien is not released until the terms of the offer in compromise are satisfied, or until the liability is paid, whichever comes first.

The IRS generally files a Notice of Federal Tax Lien to protect the Government's interest on all payment offers. This tax lien will be released when the payment terms of the offer agreement have been satisfied.

Effect of the Offer on the Taxpayer's Refund — The IRS will keep any refund, including interest due to the taxpayer because of overpayment of any tax or other liability, for tax periods extending through the calendar year that the IRS accepts the offer. The taxpayer may not designate an overpayment ordinarily subject to refund, to which the IRS is entitled, to be applied to estimated tax payments for the following year.

Effect of the Offer on Levies — The IRS will keep all payments and credits made, received or applied to the total original

tax liability before submission of this offer. The IRS may keep any proceeds from a levy served prior to submission of the offer, but not received at the time the offer is submitted. If a levy has been served prior to submission of the offer, or if a levy was served after the offer was filed, then immediately contact the IRS person or function whose name and phone number appear on the levy as the contact person.

Public Inspection Files for Accepted Offer in Compromise Files — The law requires IRS to make certain information from accepted Offers in Compromise available for public inspection and review. These public inspection files are located in designated IRS Area Offices. It is important to know that certain information regarding your accepted Offer in Compromise will be publicly known.

Taxpayer Advocate Services — The Taxpayer Advocate Service (TAS) is an independent organization within the IRS whose employees assist taxpayers who are experiencing harm, who are seeking help in resolving tax problems that have not been resolved through normal channels, or who believe that an IRS system or procedure is not working as it should. If you believe you are eligible for TAS assistance, you can reach TAS by calling toll free 1-877-777-4778, or TTY/TTD 1-800-829-4059.

Low Income Taxpayer Clinic (LITC) — Low Income Taxpayer Clinics are independent organizations that provide low income taxpayers with representation in Federal tax controversies with the IRS for free or for a nominal charge. The clinics also provide tax education and outreach for taxpayers with limited English proficiency or who speak English as a second language. IRS Publication 4134, Low Income Taxpayer Clinic List, provides information on clinics in your area and is available through the IRS website at HYPERLINK "http://www.irs. gov" www.irs.gov, by phone at 1-800-TAX-FORM (1-800-829-3676). or at your local IRS office.

Penalties and Interest — Penalties and interest will continue to accrue on your unpaid balance of assessment(s) while your offer is being considered.

Terms and Definitions

An understanding of the following terms and conditions will help you to prepare offers based upon doubt as to collectibility or effective tax administration.

Current Value — The amount you could reasonably expect from the sale of an asset today. Provide an accurate valuation of each asset. Determine value from realtors, used car dealers, publications, furniture dealers, or other experts on specific types of assets. Please include a copy of any written estimate with your Collection Information Statement.

Expenses Not Generally Allowed — We typically do not allow you to claim tuition for private schools, public or private college expenses, charitable contributions, voluntary retirement contributions, payments on unsecured debts such as credit card bills, cable television charges and other similar expenses as necessary living expenses. However, we may allow these expenses when you can prove that they are necessary for the health and welfare of you or your family or for the production of income.

Future Income — We generally determine the amount we could collect from your future income by subtracting necessary living expenses from your monthly income over a set number of months. For a lump sum cash offer paid in five months or less, you must offer what you could pay in monthly payments over forty-eight months (or the remainder of the ten-year statutory period for collection, whichever is less). For a Lump Sum Cash Offer paid in more than five months or a Short Term Periodic Payment Offer, you must offer what you could pay in monthly payments over 60 months (or the remainder of the statutory period for collection, whichever is less). For a deferred periodic payment offer, you must offer what you could pay in monthly payments during the remaining time we could legally receive payments.

Necessary Expenses — Necessary expenses are the allowable payments you make to support you and your family's health and welfare and/or the production of income. This expense does not apply to businesses. See our web site at www.irs.gov for an explanation of National Standard Expenses and the amounts that are allowed. We derive these amounts from the Bureau of Labor Statistics Consumer Expenditure Survey. We also use information from the Bureau of the Census to determine local expenses for housing, utilities, and transportation.

NOTE:


If the IRS determines that the facts and circumstances of your situation indicate that using the scheduled allowance of necessary expenses is inadequate, we will allow you an adequate means for providing basic living expenses. However you must provide documentation that using national and local expense standards leaves you an inadequate means of providing for basic living expenses.

Quick Sale Value (**QSV**) — The amount you could reasonably expect from the sale of an asset if you sold it quickly, typically in ninety days or less. This amount generally is less than current value, but may be equal to current value, based on local circumstances.

Realizable Value — The quick sale value amount minus what you owe to a secured creditor. The creditor must have priority over a filed Notice of Federal Tax Lien before we allow a subtraction from the asset's value.

Reasonable Collection Potential (RCP)

 The total realizable value of your assets plus your future income. The total is generally your minimum offer amount.



Form **656** (February 2007)

Department of the Treasury — Internal Revenue Service

Offer in Compromise

Attach Applicatio	n Fee and Payme	ent (check or	money order) here.	IDO DECENTE DATE
Section I	IRS RECEIVED DATE			
Taxpayer's First Name and Middle				
If a joint offer, spouse's First Name	and Middle Initial	Last Name		
in a joint offer, opedage of mot Hame	and Middle IIIIIai	Lastranio		
Business Name				
Taxpayer's Address (Home or Busine	ess) (number, street, an	d room or suite i	no., city, state, ZIP code)	
Mailing Address (if different from about	ve) (number, street, and	d room or suite n	o., citv. state. ZIP code)	
3	,,,		· , · · , , · · · · · · ,	
				DATE RETURNED
Social Security Number (SSN) (Primary)	(Secondary)		Employer Identification Number (EII (EIN included in offer)	N) <i>(EIN not included in offer)</i>
	-	-	-	-
Section II	To: Co	mmissioner	of Internal Revenue Service	
				ies, additions to tax, and additional amounts rect description and fill-in the correct tax period(s),
1040/1120 Income Tax — Ye	ar(s)			
941 Employer's Quarterly Fed	deral Tax Return — 0	Quarterly perio	od(s)	
			(m. Marada)	
Trust Fund Recovery Penalty	·	•		
for failure to pay withholding	and Federal Insuran	ce Contributior	ns Act taxes (Social Security taxes), for	or period(s) ending
Other Federal Tax(es) [speci			- '1 "Au-alamant I - Fama 050 Data I	" Cinn and date the
attachment following the listi			e it "Attachment to Form 656 Dated _	" Sign and date the
Section III		Reason for	Offer in Compromise	
I/We submit this offer for the reason	` '			
Doubt as to Collectibility — "I Statement, Form 433-A and/o		sets and incom	ne to pay the full amount." You must in	nclude a complete Collection Information
	cause an economic h	nardship or wo	uld be unfair and inequitable." You m	out due to my exceptional circumstances, ust include a complete Collection Information
Section IV		Offer in (Compromise Terms	
I/We offer to pay \$	_(must be more than ze	ero). Complete	Section VII to explain where you will	obtain the funds to make this offer.
Check only one of the following:	of the amount of the	offer ¢	must be cent with Form 65	6. Upon written accontance of the offer the
Lump sum cash offer – 20% balance must be paid in 5 or f		e olier \$	must be sent with Form 65	6. Upon written acceptance of the offer, the
	withinmore withinmore	nths after acce		
\$payable	within mor	nths after acce	ptance	
\$payable \$payable	withinmore withinmore	nths after acce nths after acce		
Short Term Periodic Payme	nt Offer – Offer amo	ount is paid with		eived your offer. The first payment must be applete the following:
·			in the month after the offer is submitt	·
day of each mor	nth, \$	will be sent in t	for a total ofmonths. (Cannot	ot extend more than 24 months from the date

Section IV Cont.

Deferred Periodic Payment Offer – Offer amount will be paid over the remaining life of the collection statute. The first payment must be submitted with your Form 656. You must make regular payments during your offer investigation. Complete the following:	е
\$ will be submitted with the Form 656. Beginning in the month after the offer is submitted (insert month)	, on the
day of each month, \$ will be sent in for a total ofmonths.	
Optional - Designation of Required Payment under IRC 7122(c)	
You have the option to designate the required payment you made under Section IV above. If you chose not to designate your required payment the IRS will apply your payment in the best interest of the government. Please complete the following if you choose to designate your payment:	•
\$ paid under IRC 7122 (c) is to be applied to my Tax Year/Quarter(s) (whichever is applicable) for my/our tax	
form	
If you pay more than the required payment when you submit your offer and want any part of that additional payment treated as a deposit, check box below and insert the amount. It is not required that you designate any portion of your payment as a deposit. Note: If the required payment is paid, the offer will be returned even if you make a payment you designate as a deposit. I am making a deposit of \$with this offer.	

Section V By submitting this offer, I/we have read, understand and agree to the following conditions:

- (a) I/We voluntarily submit all tax payments made on this offer, including the mandatory payments of tax required under section 7122(c). These tax payments are not refundable even if I/we withdraw the offer prior to acceptance or the IRS returns or rejects the offer. If the offer is accepted, the IRS will apply payments made after acceptance in the best interest of the government.
- (b) Any payments made in connection with this offer will be applied to the tax liability unless I have specified that they be treated as a deposit. Only amounts that exceed the mandatory payments can be treated as a deposit. Such a deposit will be refundable if the offer is rejected or returned by the IRS or is withdrawn. I/we understand that the IRS will not pay interest on any deposit.
- (c) The application fee for this offer will be kept by the IRS unless the offer was not accepted for processing.
- (d) I/We will comply with all provisions of the Internal Revenue Code relating to filing my/our returns and paying my/our required taxes for 5 years or until the offered amount is paid in full, whichever is longer. In the case of a jointly submitted Offer in Compromise joint liabilities, I/we understand that default with respect to the compliance provisions described in this paragraph by one party to this agreement will not result in the default of the entire agreement. The default provisions described in Section V(i) of this agreement will be applied only to the party failing to comply with the requirements of this paragraph.
- (e) I/We waive and agree to the suspension of any statutory periods of limitation (time limits provided by law) for the IRS assessment of the liability for the periods identified in Section II. I/We understand that I/we have the right not to waive these statutory periods or to limit the waiver to a certain length or to certain periods. I/We understand, however, that the IRS may not consider this offer if I/we refuse to waive the statutory periods for assessment or if we provide only a limited waiver. The amount of any Federal tax due for the periods described in Section II may be assessed at any time prior to the acceptance of this offer or within one year of the rejection of this offer. I/We understand that the statute of limitations for collection will be suspended during the period an offer is considered pending by the IRS (paragraph (k) of this section defines pending).

- (f) The IRS will keep all payments and credits made, received or applied to the total original liability before submission of this offer and all payments required under section 7122(c). The IRS will also keep all payments in excess of those required by section 7122(c) that are received in connection with the offer and that are not designated as deposits in Section IV. The IRS may keep any proceeds from a levy served prior to submission of the offer, but not received at the time the offer is submitted. As additional consideration beyond the amount of my/our offer, the IRS will keep any refund, including interest, due to me/us because of overpayment of any tax or other liability, for tax periods extending through the calendar year in which the IRS accepts the offer. The date of acceptance is the date on the written notice of acceptance issued by the IRS to me/us or to my/our representative. I/We may not designate an overpayment ordinarily subject to refund, to which the IRS is entitled, to be applied to estimated tax payments for the following year.
- (g) I/We will return to the IRS any refund identified in paragraph (f) received after submission of this offer.
- (h) The IRS cannot collect more than the full amount of the liability under this offer.
- (i) I/We understand that I/we remain responsible for the full amount of the liabilities, unless and until the IRS accepts the offer in writing and I/we have met all the terms and conditions of the offer. The IRS will not remove the original amount of the liabilities from its records until I/we have met all the terms and conditions of the offer. I/We understand that the liabilities I/we offer to compromise are and will remain liabilities until I/we meet all the terms and conditions of this offer. If I/we file for bankruptcy before the terms and conditions of this offer are completed, any claim the IRS files in the bankruptcy proceedings will be a tax claim
- (j) Once the IRS accepts the offer in writing, I/we have no right to contest, in court or otherwise, the amount of the liability.
- (k) The offer is pending starting with the date an authorized IRS official signs the form. The offer remains pending until an authorized IRS official accepts, rejects, returns or acknowledges withdrawal of the offer in writing. If I/we appeal an IRS rejection decision on the offer, IRS will continue to treat the offer as pending until the Appeals Office accepts or rejects the offer in writing.

If I/we don't file a protest within 30 days of the date the IRS notifies me/us of the right to protest the decision, I/we waive the right to a hearing before the Appeals Office about the Offer in Compromise.

- (I) If I/we fail to meet any of the terms and conditions of the offer and the offer defaults, the IRS may:
 - $_{\rm n}$ immediately file suit to collect the entire unpaid balance of the offer:
 - n immediately file suit to collect an amount equal to the original amount of the liability, minus any payment already received under the terms of this offer;
 - n disregard the amount of the offer and apply all amounts already paid under the offer against the original amount of the liability; and/or
 - $_{\rm n}$ file suit or levy to collect the original amount of the liability, without further notice of any kind.

The IRS will continue to add interest, as section 6601 of the Internal Revenue Code requires, on the amount the IRS determines is due after default. The IRS will add interest from the date the offer is defaulted until I/we completely satisfy the amount owed.

- (m) The IRS generally files a Notice of Federal Tax Lien to protect the Government's interest on offers with deferred payments. Also, the IRS may file a Notice of Federal Tax Lien during the offer investigation. This tax lien will be released when the payment terms of the offer agreement have been satisfied.
- (n) I/We understand that IRS employees may contact third parties in order to respond to this request and I/we authorize the IRS to make such contacts. Further, by authorizing the IRS to contact third parties, I/we understand that I/we will not receive notice, pursuant to section 7602(c) of the Internal Revenue Code, of third parties contacted in connection with this request.
- (o) I/We are offering to compromise all the liabilities assessed against me/us as of the date of this offer and under the taxpayer identification numbers listed in Section II above. I/We authorize the IRS to amend Section II, above, to include any assessed liabilities we failed to list on Form 656.

Section VI	Explanation of Circumstances				
I am requesting an	Offer in Compromise for the reason(s) listed below:				
Note: If you believe you have special circumstances affecting your ability to fully pay the amount due, explain your situation. You may attack sheets if necessary. Please include your name and SSN or EIN on all additional sheets or supporting documentation.					
Section VII	Source of Funds				
I / We shall obtain t	the funds to make this offer from the following source(s):				

Section VIII	Mandatory Signatures					
	If I / We submit this offer on a substitute form, I/ we affirm that this form is a verbatim duplicate of the official Form 656, and I/we agree to be bound by all the terms and conditions set forth in the official Form 656.					
	Under penalties of perjury, I declare that I ha and to the best of my knowledge and belief, i			g schedules and statements,		
Taxpayer Attestation	Signature of Taxpayer	Date				
	Signature of Taxpayer			Date		
Official Use Only I accept the waive	/ r of the statutory period of limitations on assessme	nt for the Internal Reven	ue Service, as described i	n Section V(e).		
Signature of Author	orized Internal Revenue Service Official	Title		Date		
Section IX	Application Prepared by Someone Other	than the Taxpayer				
If this application wa	as prepared by someone other than the taxpayer, p	lease fill in that person's	name and address below	<i>I</i> .		
Name						
Address (if known) (S	Street, City, State, ZIP code)					
Section X	Paid Preparer Use Only					
Name of Preparer						
Signature of Prepar	er	Date	Check if self-employed	Preparer's CAF no. or PTIN		
Firm's name (or you	rs if self-employed), address, and ZIP code		EIN			
			Telephon (e number)		
Section XI	Third Party Designee		,			
Do you want to allow	w another person to discuss this offer with the IRS?	Yes. Com	plete the information below	w. No		
Designee's name			Telepho	ne number)		
	Privac	y Act Statement	I			

We ask for the information on this form to carry out the internal revenue laws of the United States. Our authority to request this information is Section 7801 of the Internal Revenue Code.

Our purpose for requesting the information is to determine if it is in the best interests of the IRS to accept an Offer in Compromise. You are not required to make an Offer in Compromise; however, if you choose to do so, you must provide all of the taxpayer information requested. Failure to provide all of the information may prevent us from processing your request.

If you are a paid preparer and you prepared the Form 656 for the taxpayer submitting an offer, we request that you complete and sign Section X on Form 656, and provide identifying information. Providing this information is voluntary. This information will be used to administer and enforce the internal revenue laws of the United States and may be used to regulate practice before the Internal Revenue Service for those persons subject to Treasury Department Circular No. 230, Regulations Governing the Practice of Attorneys, Certified Public Accountants, Enrolled Agents, Enrolled Actuaries, and Appraisers before the Internal Revenue Service. Information on this form may be disclosed to the Department of Justice for civil and criminal litigation.

We may also disclose this information to cities, states and the District of Columbia for use in administering their tax laws and to combat terrorism. Providing false or fraudulent information on this form may subject you to criminal prosecution and penalties.

Offer in Compromise Application Fee and Payment Worksheet

If you answered YES to question one on Page 2, then do not proceed any further. You are not eligible to have your offer considered at this time.

If you answered NO to question one on Page 2 of this booklet, then you may be eligible to have your offer considered and you may proceed completing the worksheet. However, it is important that you use the current version Form 656 (Rev. 02-2007), Offer in Compromise, and the (Rev. 5-2001) versions of Forms 433-A, Collection Information Statement for Wage Earners and Self-Employed Individuals, and / or 433-B, Collection Information Statement for Businesses that are included in this package.

The application fee and payment does not apply to individuals whose income falls at or below levels based on IRS Offers in Compromise Monthly Low Income Guidelines. The exception for taxpayers with incomes below these levels only applies to individuals; it does not apply to other entities such as corporations or partnerships. If you are self employed, then you must first look at Section 9, Line 27 of the Form 433A. If you entered a net income from your business, then you may need to make an adjustment for this item. For the purposes of determining item 2, Total Household Monthly Income, you must deduct any depreciation of assets that you itemized on your Tax Form 1040 Schedule C, that was used to determine your net income from your business, line 27. Adjusting line 27 will affect the amount on line 34 of the Form 433A. Therefore line 34 must be adjusted and carried over to this worksheet item 2 for Total Household Monthly Income. If you had no depreciation of assets on Schedule C, then there is no adjustment to be made.


If you are an individual, follow the steps below to determine if you must remit the application fee along with your Form 656, Offer in Compromise.

- 1. **Family Unit Size____**. Enter the total number of dependants (including yourself and your spouse) listed in Section 1 of Form 433-A, *Collection Information Statement for Wage Earners and Self-Employed individuals*.
- 2. **Total Household Monthly Income**______. Enter the amount of your total household monthly income from Section 9, Line 34 of the Form 433-A, *Collection Information Statement for Wage Earners and Self-Employed Individuals*. Please see Page 4 under Step Two, item 5, for a definition of total household income.
- 3. Compare the information you entered in items 1 and 2, above, to the monthly IRS OIC Monthly Low Income Guidelines table below. Find the "Family Unit Size" equal to the number you entered in item 1. Next, find the column which represents where you reside (48 Contiguous states, DC ..., Hawaii or Alaska). Compare the "Total Household Monthly Income" you entered in item 2 to the number in the row and column that corresponds to your family unit size and residence. For example, if you reside in one of the 48 contiguous states, and your family unit size from item 1 above is 4, and your total household monthly income from item 2 above is \$3000, then you are exempt from the fee and payment because your income is less than the \$4,167 guideline amount.

Size of Family Unit 48 Contiguous States and D.C. Hawaii Alaska \$2,348 \$2,552 1 \$2,042 2 \$2,750 \$3,163 \$3,438 3 \$3,458 \$3,977 \$4,323 4 \$4,792 \$4,167 \$5,208 5 \$4,875 \$5,606 \$6,094 6 \$5,583 \$6,421 \$6,979 7 \$7,235 \$6,292 \$7,865 \$8,050 \$8,750 \$7,000 For each additional person, add \$708 \$815 \$885

IRS OIC Monthly Low Income Guidelines

- 4. If the total household monthly income you entered in item 2 is **more** than the amount shown for your family unit size and residence in the monthly IRS OIC Monthly Low Income Guidelines table above, **you must send the \$150 application fee and any 20% payment or first initial installment with each OIC you submit.**
 - Your check or money order should be made payable to the "United States Treasury" and attached to the front of your Form 656, Offer In Compromise. Do Not Send Cash. Send a separate application fee with each OIC; do not combine it with any other tax payments as this may delay processing of your OIC. Your OIC will be returned to you without further consideration if the application fee and the required payments are not properly remitted, or if your check is returned for insufficient funds.
- 5. If the total income you entered in item 2 is equal to or less than the amount shown for your family unit size and residence in the table above, do not send the application fee or the required payments. Sign and date Form 656-A, *Income Certification for Offer in Compromise Application Fee and Payment*. Attach the certification and this worksheet to the front of your Form 656.



Form **656-A** (February 2007)

Department of the Treasury — Internal Revenue Service


Income Certification for Offer in Compromise Application Fee and Payment

(For Individual Taxpayers Only)

If you are not required to submit the fee or payments based on your income level, you must complete this form and attach both it and the worksheet to the front of your Form 656.

Your Name (Last, First, Middle initial) (Please Print)	Social Security Number (SSN) or Taxpayer Identification Number (TIN)
Spouse's Name (Last, First, Middle initial) (Please Print)	Social Security Number (SSN) or Taxpayer Identification Number (TIN)
Certification: I/We certify under penalty of perjury that I am not require fee and payment, based on my family unit size and incom	·
Your Signature	Date
Spouse's Signature (if submitting a joint Offer in Compromise)	Date

Note: If the Internal Revenue Service determines that you were required to pay a fee or payment, your Offer in Compromise will be returned without further consideration.



Form **656-PPV**

Department of the Treasury — Internal Revenue Service

(February 2007)

Offer in Compromise - Periodic Payment Voucher

If you filed an offer in compromise and the offered amount is to be paid in 24 months or fewer (Short Term Periodic Payment Offer) or monthly installments paid within the statutory period (Deferred Periodic Payment Offer) in accordance with the Tax Increase Prevention and Reconciliation Act of 2005, you must continue to make the payments during the investigation of the offer until you receive a decision letter (accepted, rejected, returned, or withdrawn). Mail this voucher with your check or money order payable to the "United States Treasury." Write your social security number or employer identification number on the check or money order. Do not send cash. You may designate a specific tax liability to apply the payments. If you chose to do this, please write it in the "Apply to" section of the 656-PPV.

Enclose your payment with this voucher and mail to:

For those offers originally sent to Holtsville, NY, please send payments to: P.O. Box 9011, Holtsville, NY 11742 For those offers originally sent to Memphis, TN, please send payments to: AMC-Stop 880, PO Box 30834, Memphis, TN 38130-0834

(Please Print or Type)

Taxpayer's First Name and Initial

Taxpayer's Last Name

Your Social Security Number (SSN) or Employer Identification Number (EIN)

Taxpayer's Address (number, street, and room or suite no., city, state, ZIP code)

Amount of Your Payment


(Dollars)

\$

Apply Payment to: (optional)

Form
Period
Period

Catalog Number 31131Y www.irs.gov Form **656-PPV** (2-2007)





Department of the Treasury Internal Revenue Service

www.irs.gov

Form 433-A (Rev. 5-2001) Catalog Number 20312N

Collection Information Statement for Wage Earners and Self-Employed Individuals

Complete all entry spaces with the most current data available.

Important! Write "N/A" (not applicable) in spaces that do not apply. We may require additional information to support "N/A" entries.

Failure to complete all entry spaces may result in rejection or significant delay in the resolution of your account.

	<u>·</u>	
Section 1 Personal Information	1. Full Name(s) Street Address State Zip County of Residence How long at this address?	Telephone () am pm (Enter Hour) 2. Marital Status: Married Separated
	4. Spouse's Social Security No.	3a. Your Date of Birth (mm/dd/yyyy) 4a. Spouse's Date of Birth (mm/dd/yyyy) re rent, live with relative)
Check this box when all spaces in Sect. 1 are filled in.	6. List the dependents you can claim on your tax return: (Attach First Name Relationship Age Does this person live with you? No Yes	sheet if more space is needed.) First Name Relationship Age Does this person live with you? No Yes
Section 2 Your Business Information Check this box when all spaces in Sect. 2 are filled in and attachments provided.	7. Are you or your spouse self-employed or operate a business? No Yes If yes, provide the following information: 7a. Name of Business 7b. Street Address City State Zip ATTACHMENTS REQUIRED: Please include p months (e.g., invoices, commissions, sales recommissions, sales recommissions, sales recommissions, sales recommissions, sales recommissions.	7c. Employer Identification No., if available :
Section 3 Employment Information Check this box when all spaces in Sect. 3 are filled in and attachments provided.	Street AddressState Zip Work telephone no. () May we contact you at work?	Work telephone no. ()
Section 4 Other Income Information Check this box when all spaces in Sect. 4 are filled in and attachments provided.		(specify, i.e. child support, alimony, rental) proof of pension/social security/other income for the tatements showing deductions. If year-to-date

Name				SSN					
Section 5	11. (CHECKING A	CCOUNTS. List all check	king accounts. (If yo	u need a	dditional space, at	tach a separate sheet.)		
Banking, Investment,		Type of Account	Full Name of Bank, Sa Credit Union or Financ	vings & Loan,		Bank Routing No.	Bank Account No.	Current Account Balar	nce
Cash, Credit,	11a.	Checking	Name					\$	
and Life Insurance		<u> </u>	Street Address						
Information			City/State/Zip						
Complete all	11b.	Checking	Name				_		
entry spaces			Street Address						
with the most			City/State/Zip			11c. Total Check	ting Account Balances	\$	
current data available.	12. 0	OTHER ACCO	UNTS. List all acounts, i	ncluding brokerage,	savings,	and money marke	t, not listed on line 11.		
		Type of Account	Full Name of Bank, Sav Credit Union or Financia			Bank Routing No.	Bank Account No.	Current Account Balanc	се
	12a.		Name					\$	
			Street Address						
			City/State/Zip						
	12b.		Name					\$	
			Street Address						
			City/State/Zip			12c. Total Ot	her Account Balances	\$	
	13.		money market, and brown market. List all investment as sets such as IRAs, Keog	skerage accounts) for seets below. Include	the pas	t three months for bonds, mutual fund	ds, stock options, certific	cates of deposits, a	 and
		Name of Com	npany	Number of Shares / Units	ロ Curre Value		Loan Amount	Used as collatera on loan?	al ——
☐ Current	13a.				\$		\$	□ No □ Ye	es
Value: Indicate the	13b.						_	□ No □ Ye	es
amount you could sell the	13c.							□ No □ Ye	es
asset for today.				Total Investments	\$				
	15. 15a.	AVAILABLE (Full Name of Credit Institute) Name Street Address City/State/Zip Name	tion	credit, including cred	it cards.	Credit Limit		\$ Available Cred \$	tit
		City/State/Zip)			150	Total Credit Available	\$	

\$

15c. Total Credit Available

Name		SSN				
Section 5 continued	16. LIFE INSURANCE. Do you have (Term Life insurance does not he of the second of the	ave a cash value.)				
	16b. Policy Number(s) 16c. Owner of Policy 16d. Current Cash Value \$					
	Tod. Outlett Gasti value \$		oc. Odistandin			
Check this box when all spaces in Sect. 5 are filled in and attachments provided.	ATTACHMENTS	Loan Balance" line 16e f REQUIRED: Please inclu- cash/loan value amounts.	de a statement	from the life insurance	companies that	
Section 6 Other	17. OTHER INFORMATION. Responser space.)	and to the following question	ons related to y	our financial condition: (Attach sheet if you	ı need
Illorillation	17a. Are there any garnishments against the creditor?			ained judgement	Amount of	debt \$
	17b. Are there any judgments agains If yes, who is the creditor?			ained judgement	Amount of	debt \$
	17c. Are you a party in a lawsuit? If yes, amount of suit \$		o	Subject	matter of suit	
	17d. Did you ever file bankruptcy? If yes, date filed		o 🗌 Yes			
	17e. In the past 10 years did you trar assets out of your name for lest their actual value? If yes, what asset?	sfer any s than	o 🗌 Yes		nsfer \$	
	When was it transferred?		ransferred?			
	income in the next two years? If yes, why will the income increase. How much will it increase?	use?	o 🗌 Yes	(Attach	sheet if you need	more space.)
	17g. Are you a beneficiary of a trust of lf yes, name of the trust or estate When will the amount be received.	e		ticipated amount to be re	eceived \$	
Check this box when all spaces in Sect. 6 are filled in.	17h. Are you a participant in a profit solution of plan	01	o 🗌 Yes	Value in plan \$		
Section 7 Assets and	18. PURCHASED AUTOMOBILES (If you need additional space, a		ICENSED ASS	SETS. Include boats, RV	's, motorcycles, tra	
Liabilities	Description (Year, Make, Model, Mileage)	디 Current Value	Current Loan Balance	Name of Lender	Purchase Date	Amount of Monthly Payment
☐ Current Value: Indicate the	18a. Year Make/Model Mileage	\$	\$			\$
amount you could sell the asset for today.	18b. Year Make/Model Mileage	\$	\$			\$
	18c. Year					
	Make/Model Mileage	\$	\$			\$

Amount of

Section 7	19.	LEASED AUTOMOBILES, TRUCKS AN (If you need additional space, attach a s		ISED ASSETS. Include bo	ats, RV's, motorcycles, trailer	s, etc.
continued		Description	Lease	Name and Address of	Lease	A M

	Description (Year, Make, Model)	Lease Balance	Address of Lessor	Lease Date	Monthly Payment
19a.	Year				
	Make/Model	\$			\$
19b.	Year				
	Make/Model	\$			\$



ATTACHMENTS REQUIRED: Please include your current statement from lender with monthly car payment amount and current balance of the loan for each vehicle purchased or leased.

☐ Current

Value: Indicate the amount you could sell the asset for today.

* Date of Final Payment: Enter the date the loan or lease will be fully paid.

20.	REAL ESTATE. List all real	estate you ow	n. (If you ne	ed additional spa	ce, attach a se	parate sheet.)		
	Street Address, City, State, Zip, and County	Date Purchased	Purchase Price	ロ Current Value	Loan Balance	Name of Lender or Lien Holder	Amount of Monthly Payment	*Date of Final Payment
20a.								
		- -	\$	\$	\$		\$	
20b.								
		-	\$	\$	\$		\$	



ATTACHMENTS REQUIRED: Please include your current statement from lender with monthly payment amount and current balance for each piece of real estate owned.

21. PERSONAL ASSETS. List all Personal assets below. (If you need additional space, attach separate sheet.) Furniture/Personal Effects includes the total current market value of your household such as furniture and appliances. Other Personal Assets includes all artwork, jewelry, collections (coin/gun, etc.), antiques or other assets.

Description	☐ Current Value	Loan Balance	Name of Lender	Monthly Payment	Final Payment
Furniture/Personal Effects	\$	\$		\$	
Other: (List below)					
Artwork	\$	\$		\$	
Jewelry					
	Furniture/Personal Effects	Description Value Furniture/Personal Effects Other: (List below) Artwork Jewelry	Description Value Balance Furniture/Personal Effects \$ Other: (List below) Artwork \$ Jewelry	Description Value Balance Name of Lender Furniture/Personal Effects \$ Other: (List below) Artwork \$ Jewelry	Description Current Value Balance Name of Lender Monthly Payment Furniture/Personal Effects \$ Other: (List below) Artwork Jewelry S \$ \$ \$ \$ \$ \$ \$ \$ \$ \$ \$ \$

22. BUSINESS ASSETS. List all business assets and encumbrances below, include Uniform Commercial Code (UCC) filings. (If you need additional space, attach a separate sheet.) Tools used in Trade or Business includes the basic tools or books used to conduct your business, excluding automobiles. Other Business Assets includes any other machinery, equipment, inventory or other assets. ※Date of Amount of

☐ Current

	Description	☐ Current Value	Loan Balance	Name of Lender	Monthly Payment	Final Payment
22a.	Tools used in Trade/Business	\$	\$		\$	
	Other: (List below)					
22b.	Machinery	\$	\$		\$	
22c.	Equipment					
22d.						
22e.						

※Data of

ble	Description	Amount Due	Date Due	Age of Account
:r 23:	a. Name	\$		☐ 0 - 30 days
if 23	Street Address			☐ 30 - 60 days ☐ 60 - 90 days
	City/State/Zip			☐ 90 - 90 days
this —		Φ.		
ction 23 eded.	b. Name	\$		☐ 30 - 60 days
eueu.	Street Address			☐ 60 - 90 days
	City/State/Zip			□ 90+ days
23	c. Name	\$		☐ 0 - 30 days
20	Street Address			☐ 30 - 60 days
	City/State/Zip			☐ 60 - 90 days
_				90+ days
22	d. Name	\$		☐ 0 - 30 days
230	Street Address	•		☐ 30 - 60 days
	City/State/Zip			☐ 60 - 90 days☐ 90+ days
_	- y			
		¢.		☐ 0 - 30 days
236	. Name	\$		☐ 30 - 60 days
	Street Address City/State/Zip			☐ 60 - 90 days
_	City/State/Zip			☐ 90+ days
231	Name	\$		☐ 0 - 30 days
	Street Address			☐ 30 - 60 days
	City/State/Zip			☐ 60 - 90 days ☐ 90+ days
_		Φ.		☐ 0 - 30 days
239	g. Name	\$		☐ 30 - 60 days
	Street Address			☐ 60 - 90 days
	City/State/Zip			☐ 90+ days
		Φ.		☐ 0 - 30 days
23h	n. Name	\$		☐ 30 - 60 days
	Street Address			☐ 60 - 90 days
	City/State/Zip			☐ 90+ days
				☐ 0 - 30 days
23	i. Name	\$		☐ 30 - 60 days
	Street Address			☐ 60 - 90 days
_	City/State/Zip			☐ 90+ days
23	j. Name	\$		0 - 30 days
	Street Address		-	☐ 30 - 60 days
	City/State/Zip			☐ 60 - 90 days ☐ 90+ days
_				☐ 0 - 30 days
23	k. Name	\$		☐ 0 - 30 days
	Street Address			☐ 60 - 90 days
	City/State/Zip			90+ days
				0 - 30 days
23	I. Name	\$		- □ 30 - 60 days
	Street Address			☐ 60 - 90 days
	City/State/Zip			☐ 90+ days

Collection Name	ection Information Statement for Wage Earners and Self-Employed Individuals SSN SSN							
Section 9	Total Income		Total Living Expenses					
	Source	Gross Monthly	Expense Items ⁴	Actual Monthly				
Monthly Income and	24. Wages (Yourself) ¹	\$	35. Food, Clothing and Misc. ⁵	\$				
Expense	25. Wages (Spouse) ¹	· *	36. Housing and Utilities ⁶	· ·				
Analysis	26. Interest - Dividends		37. Transportation ⁷					
_	27. Net Income from Business ²		38. Health Care					
If only one	28. Net Rental Income ³		39. Taxes (Income and FICA)	-				
spouse has a tax liability, but	29. Pension/Social Security (Yourself)		40. Court ordered payments					
both have income, list the	30. Pension/Social Security (Spouse)		41. Child/dependent care					
	31. Child Support		42. Life insurance					
total household income and	32. Alimony		43. Other secured debt					
expenses.	33. Other		44. Other expenses					
	34. Total Income	\$	45. Total Living Expenses	\$				
	 If paid semi-monthly (twice each Net Income from Business: Enter necessary monthly business expense or less than the previous year, you shongative number. Net Rental Income: Enter your monthly rental expenses. If your net Expenses not generally allowed: expenses, charitable contributions, you 	month) - multiply sem r your monthly net bus es. This figure should hould attach an explan onthly net rental income rental income is a loss We generally do not a columntary retirement co	relate to the yearly net profit from you nation. If your net business income is the amount you earn after s, enter "0". Do not enter a negative allow you to claim tuition for private so ntributions, payments on unsecured	le: \$856.23 x 2 = \$1,700 pay bur Form 1040 Schedis a loss, enter "0". Do you pay ordinary and number.	ordinary and ule C. If it is more not enter a I necessary ate college card bills, cable			
	television and other similar expenses. However, we may allow these expenses, if you can prove that they are necessary for the health and welfare of you or your family or for the production of income. ⁵ Food, Clothing and Misc.: Total of clothing, food, housekeeping supplies and personal care products for one month. ⁶ Housing and Utilities: For your principal residence: Total of rent or mortgage payment. Add the average monthly expenses for the following: property taxes, home owner's or renter's insurance, maintenance, dues, fees, and utilities. Utilities include gas, electricity,							
	water, fuel, oil, other fuels, trash collection and telephone. 7 Transportation: Total of lease or purchase payments, vehicle insurance, registration fees, normal maintenance, fuel, public transportation, parking and tolls for one month.							
	ATTACHMENT	S REQUIRED: Pleas	e include:					
	A copy of you	ur last Form 1040 with	n all Schedules.					
		urrent expenses that yroperty taxes, etc.	you paid for the past 3 months, inclu	ding utilities, rent,				
		on-business transport rance, parking, registr	tation expenses (e.g., car payments, ration).	lease payments,				
Check this	Proof of payr		including health insurance premium for the past 3 months.	s, co-payments,				
box when all spaces in Sect. 9 are filled in and attachments provided.			g payment and proof of such paymen tements showing such deductions) t					
Check this box when all spaces in all sections are filled in and all attachments provided.	Failure to complete all account.	l entry spaces may r	esult in rejection or significant de	lay in the resolution	of your			
novided.	Certification: Under penalties of perliabilities, and other information is tr	•		lief this statement of	f assets,			

Spouse's Signature

Your Signature

Date



Collection Information Statement for Businesses

Department of the Treasury Internal Revenue Service

www.irs.gov

Form 433-B (Rev. 5-2001) Catalog Number 16649P Complete all entry spaces with the most current data available.

Important! Write "N/A" (not applicable) in spaces that do not apply. We may require additional information to support "N/A" entries.

Failure to complete all entry spaces may result in rejection or significant delay in the resolution of your account.

		_					
Section 1 Business Information Check this box when all spaces in Sect. 1 are filled in.	1b. 2a. 2b.	Business Name Business Street Address CityStateZip County Business Telephone () Employer Identification No. (EIN) Type of Entity (Check appropriate box below) Partnership		3b. Contact's I Extension Best Time 3c. Contact's I Best Time 3d. Contact's O Telephone	ameare Business Telephone To Callare Home Telephone To Call are Other Telephone (Type (i.e. fax, cellulare E-mail Address	e () m m m y, pager)	_pm (Enter Hour) _pm (Enter Hour)
Section 2 Business Personnel and Contacts		PERSON RESPONSIBLE FOR DEPOSITING PAYROLL TAX Full Name Title Home Street Address City State Zip	_	Social Security Home Telepho	y Number one () ercentage & Shares		
Commons		PARTNERS, OFFICERS, MAJOR SHAREHOLDERS, ETC. Full Name Title Home Street Address State Zip		Home Telepho	ry Number one () ercentage & Shares		
	5b.	Full NameTitle Home Street Address City State Zip		Home Telepho	ry Number one () ercentage & Shares		
	5c.	Full NameTitle Home Street Address City State Zip	_	Home Telepho	ry Number one () ercentage & Shares		
Check this box when all spaces in Sect. 2 are filled in.		Full NameTitle Home Street Address City State Zip	_	Home Telepho	y Number one () ercentage & Shares		
Section 3 Accounts/ Notes	6.	ACCOUNTS/NOTES RECEIVABLE. List all contracts separate Description		, including contra Amount Due	acts awarded, but n Date Due	Age of	f Account
Receivable See page 6 for additional	6a.	NameStreet Address City/State/Zip	-	\$		☐ 30 ☐ 60	- 60 days - 90 days + days
space, if needed.	6b.	Name Street Address City/State/Zip 6a + 6b = 6c Amount from		\$ 6c \$		☐ 30 ☐ 60	- 30 days - 60 days - 90 days + days
Check this box when all spaces in Sect. 3 are filled in.		Page 6 6q. Total Accounts/ Notes Receivable		6c + 6p = 6q			

Collection Ir	ıform	ation Statement for Businesses				For	m 433-B			
Business Nar	ne _			EIN						
Section 4	7.	OTHER FINANCIAL INFORMATION. Re	spond to the follo	owing business f	inancial questions.					
Other Financial Information	7a.	Does this business have other business relationships (e.g. subsidiary or parent, corporation, partnership, etc.)?								
	7b.	Does anyone (e.g. officer, stockholder, partner or employees) have an outstanding loan borrowed from the business?								
	7c.	Are there any judgments or liens against If yes, who is the creditor?								
	7d.	Is your business a party in a lawsuit? If yes, amount of suit \$								
	7e.		ess ever filed bankruptcy?							
	7f.	In the past 10 years have you transferred any assets from your business name for less than their actual value?								
	7g.	Do you anticipate any increase in busines If yes, why will the income increase? How much will it increase?			(Attac	ch sheet if you need	additional space.)			
Check this box when all spaces in Sect. 4 are filled in.	7h.	Is your business a beneficiary of a trust, If yes, name of the trust, estate or polic When will the amount be received?	cy?							
Section 5	8.	PURCHASED AUTOMOBILES, TRUCKS (If you need additional space, attach a se		ICENSED ASS	ETS. Include boats, F	RV's, motorcycles, tr				
Assets		Description (Year, Make, Model, Mileage)	ロ Current Value	Loan Balance	Name of Lender	Purchase Date	Amount of Monthly Payment			
Current Value: Indicate the amount you could sell the asset for today.	8a.	Year Make/Model Mileage	\$	\$			\$			
	8b.	Year								
		Make/Model Mileage	\$	\$			\$			
	8c.	Year Make/Model								
		Mileage	\$	\$			\$			

LEASED AUTOMOBILES, TRUCKS AND OTHER LICENSED ASSETS. Include boats, RV's, motorcycles, trailers, etc. (If you need additional space, attach a separate sheet.) Description (Year, Make, Model) Name of Lessor Lease Lease Date Balance

Payment Year Make/Model

9b. Year Make/Model \$



ATTACHMENTS REQUIRED: Please include your current statement from lender with monthly car payment amount and current balance of the loan for each vehicle purchased or leased.

Page 2 of 6

Amount of

Monthly

Business Nai	e				EIN				
Section 5	10.	REAL ESTATE. List all real	estate owned	-		ed additional s	pace, attach a separa	ate sheet.) Amount of	*Date
continuea		Street Address, City, State, Zip, and County	Date Purchased	Purchase Price	ロスタイプ Current Value	Loan Balance	Name of Lender or Lien Holder	Monthly Payment	of Final Payment
☐ Current Value:	10a.								
Indicate the amount you				•	¢	\$		•	
could sell the asset for today.			-	\$	\$	Į.		<u>\$</u>	
* Date of Final	10b.								
Payment: Enter the date the loan or				\$	\$	\$		\$	
lease will be fully paid.					<u>*</u>	· ·		Ψ	_
. 7 1	Atachn	ATTACHMENTS REQU	IRED: Pleas	e include you for each pie	ur current stater ce of real estat	ment from lend	er with monthly		
	L			۲					
☐ Check this	11.	BUSINESS ASSETS. List a need additional space, attac					iform Commercial Conscipion Schedule, the attacl		
box if you are attaching a		all of the information reques	sted below.	Silect.)	ote. Il attacimi	g a depreciation		mount of	*Date
depreciation schedule for		Description	Current Value		Loan Balance	Name of L		fonthly ayment	of Final Payment
machinery/ equipment in	11a.	Machinery	\$		\$			<u> </u>	
lieu of completing									_
line 11.									
		Equipment							_
		Merchandise							
		Other Assets: (List below)							
	11b.		\$		\$			i	_
	11c.								
Check this box when all spaces in	Atta	ATTACHMENTS REQU	IRED: Pleas	e include vou	ur current state	ment from lend	er with monthly		
Sect. 5 are filled in and attachments	Attachn	payment amount and cu							
provided.									
Section 6 Investment,	12.	INVESTMENTS. List all inve		s below. Inc lumber of	lude stocks, bo Current		nds, stock options and Loan		f deposits. collateral
Banking and Cash		Name of Company	S	hares / Units	S Value		Amount	on loan?	
Information					\$		<u>\$</u>	<u>No</u>	Yes
	12b.			tal Investme	ents \$			No	Yes
			120. 10	iiivosiiilo	Ψ				

Collection I	Information St	atement for Businesses			Form 433-B				
Business Na	ıme		EIN						
Section 6	13. BANK ACCOUNTS. List all checking and savings accounts. (If you need additional space, attach a separate st								
continued	Type of Account	Full Name of Bank, Savings & Loan, Credit Union or Financial Institution	Bank Routing No.	Bank Account No.	Current Account Balance				
Complete all entry spaces	13a. Checking	Name			\$				
with the most		Street Address							
current data available.		City/State/Zip							
	13b. Checking	Name			\$				
		Street Address							
		City/State/Zip							
	13c. Savings	Name			\$				
		Street Address							
		City/State/Zip	13d. Total Bank A	Account Balances	\$				
		COUNTS. List all accounts including brokerage ac line #13 and any other accounts not listed in this s Full Name of Bank, Savings & Loan, Credit Union or Financial Institution	section. Bank	Bank Account No.	Current Account Balance				
			Routing No.		Account Balance \$				
	14a	Street Address							
		City/State/Zip							
	14b	Name			\$				
		Street Address							
		City/State/Zip	14c. Total Ot	her Account Balances	\$				
	ATTACHMENTS REQUIRED: Please include your current bank statements (checking, savings, money market, and brokerage accounts) for the past three months for all accounts.								
	15. CASH ON F	HAND. Include any money that you have that is no		a. Total Cash on Hand	\$				
	16. AVAILABLE	E CREDIT. List all lines of credit, including credit ca	ards.						
	Full Name of Credit Institu		Credit Limit	Amount Owed	Available Credit				
	16a. Name				\$				
	Street Addre	ess							
	City/State/Zi	p							
☐Check this box					\$				

Street Address City/State/Zip _

\$

Business Nai	me		EIN				
Section 7 Monthly Income and Expenses	 17. The following information applies to income and expenses from your most recently filed Form 1120 or Form 1065. Fiscal Year Period to						
Complete all							
entry spaces	The information included on lines 19	9 through 39 should re	econcile to your business federal tax return.				
with the most	Total Income Total Expenses						
current data	Source	Gross Monthly	Expense Items	Actual Monthly			
available.	19. Gross Receipts	\$	27. Materials Purchased ¹	\$			
avanabic.	20. Gross Rental Income	Ψ	28. Inventory Purchased ²	Ψ			
	21. Interest		29. Gross Wages & Salaries	· -			
	22. Dividends		30. Rent	· 			
	Other Income (specify in lines 23-25)		31. Supplies ³	-			
	23.		32. Utilities / Telephone ⁴				
	24.		33. Vehicle Gasoline / Oil				
	25.		34. Repairs & Maintenance				
	(Add lines 19 through 25)		35. Insurance				
	26. TOTAL INCOME	\$	36. Current Taxes ⁵				
			Other Expenses (include installment payments, specify in lines 37-38) 37.				
			38.				
			(Add lines 27 through 38)				
			39. TOTAL EXPENSES	\$			
☐Check this box when all spaces in Sect. 7 are filled in.	 Inventory Purchased: Goods boug Supplies: Supplies are items used cost of books, office supplies, profe Utilities: Utilities include gas, electron 	ht for resale. in your business that ar essional instruments, ef icity, water, fuel, oil, oth nd local income tax, ex	to the production of a product or service. The consumed or used up within one year, this could be total. The triangle of the could be total total total triangle of the could be total total total triangle of the could be total total triangle of the could be triangle of				
Check this box when all spaces in all sections are filled in and all attachments provided.	Failure to complete all en	ntry spaces may resul	t in rejection or significant delay in the resolution o	f your account.			
	Certification: Under penalties statement of assets, liabilities, a		nat to the best of my knowledge and belief this is true, correct and complete.				
	Print Name		Title				
	<u> </u>						
	Your Signature		Date				

Business Name ______ EIN _____

Section 3 Accounts/ Notes Receivable continued
Use only if needed.
☐ Check this

box if this page is not needed.

ACCOUNTS/NOTES RECEIVABLE CONTINUA	ATION PAGE. LIST All CONTRACT	its separately, including co	ontracts awarded, but no
started. (If you need additional space, copy this	s page and attach to the 433-	-B package.)	

	Description	Amount Due	Date Due	Age of Account
		Φ.		☐ 0 - 30 days
6d.	Name	<u>\$</u>		☐ 30 - 60 days
	Street Address			☐ 60 - 90 days
	City/State/Zip			☐ 90+ days
_		\$		☐ 0 - 30 days
6e.	Name			30 - 60 days
	Street Address			☐ 60 - 90 days
	City/State/Zip			☐ 90+ days
		\$		☐ 0 - 30 days
6f.	Name	<u> </u>		_ \ \ \ \ \ \ \ \ \ \ \ \ \ \ \ \ \ \ \
	Street Address			☐ 60 - 90 days
	City/State/Zip			☐ 90+ days
_				☐ 0 - 30 days
6g.	Name	<u></u> \$		- □ 30 - 60 days
	Street Address			☐ 60 - 90 days
	City/State/Zip			☐ 90+ days
		Φ.		□ 0 - 30 days
6h.	Name	<u> </u>		30 - 60 days
	Street Address			☐ 60 - 90 days
	City/State/Zip			☐ 90 + days
				□ 0 - 30 days
6i.	Name	<u> </u>		-
	Street Address			30 - 60 days
	City/State/Zip			☐ 60 - 90 days
				☐ 90+ days
C:	Nama	\$		☐ 0 - 30 days
6j.	Name			□ 30 - 60 days
	Street Address			☐ 60 - 90 days
	City/State/Zip			☐ 90+ days
6k.	Name	\$		☐ 0 - 30 days
0.1.1	Street Address			☐ 30 - 60 days
	City/State/Zip			☐ 60 - 90 days
	011// 01(10/21)			☐ 90+ days
61.	Name	\$		☐ 0 - 30 days
	Street Address			☐ 30 - 60 days
	City/State/Zip			☐ 60 - 90 days
				☐ 90+ days
		\$		☐ 0 - 30 days
6m.	Name			□ 30 - 60 days
	Street Address			☐ 60 - 90 days
	City/State/Zip			☐ 90+ days
G	Nama	\$		☐ 0 - 30 days
6n.	Name	<u> </u>		☐ 30 - 60 days
	Street Address			☐ 60 - 90 days
	City/State/Zip			☐ 90+ days
60	Name	¢		☐ 0 - 30 days
00.				☐ 30 - 60 days
	Street Address			☐ 60 - 90 days
	City/State/Zip			90+ days

Check this box when all spaces in Sect. 3 are filled in.

Add lines 6d through 6o = 6p \$

(Add this amount to amount on line 6c, Section 3, page 1)