

Publication 463 Cat. No. 11081L

Department of the Treasury

Internal Revenue Service

Travel, Entertainment, Gift, and Car Expenses

For use in preparing **2002** Returns



Get forms and other information faster and easier by:

Computer • <u>www.irs.gov</u> or **FTP** • <u>ftp.irs.gov</u> **FAX** • 703-368-9694 (from your FAX machine)

Contents

Important Changes	1
Important Reminders	2
Introduction	2
1. Travel	3 3 4
Milat Travel Expenses Are Deductible? Meals Travel in the United States Travel Outside the United States Luxury Water Travel	4 5 6 7 8
Conventions	9
2. Entertainment	9 10 11 11 12 12
3. Gifts	13
4. Transportation	15 15 16 23
5. Recordkeeping	24 24
Records? What If I Have Incomplete Records?	
Separating and Combining Expenses	
Examples of Records	26
6. How To Report	26
Employer Reimbursements Accountable Plans Nonaccountable Plans Rules for Independent	27 27 30
Contractors and Clients Completing Forms 2106 and 2106–EZ	31 32
7. How To Get Tax Help	38
Appendices	39
Index	49

Important Changes

Standard mileage rate. The standard mileage rate for the cost of operating your car in 2002 is $36^{1/2}$ cents a mile for all business miles.

Car expenses and use of the standard mileage rate are explained in chapter 4.

Special depreciation allowance. Generally, new cars bought and placed in service in 2002 gualify for a special depreciation allowance. The special allowance is a depreciation deduction equal to 30% of the adjusted basis of the car. The special depreciation allowance can be claimed for cars used more than 50% in a qualified business use. See Special Depreciation Allowance under Actual Car Expenses in chapter 4.

Depreciation limits on cars. If you claim the special depreciation allowance, the limit on the 2002 depreciation deduction for a car (including any section 179 deduction) is increased to \$7,660. For cars that do not qualify for (or for which you choose not to claim) the special depreciation allowance, the limit remains \$3,060. See Depreciation Limits under Actual Car Expenses in chapter 4.

Exception for electric cars. If you claim the special depreciation allowance for an electric car. the limit on the 2002 depreciation deduction (including any section 179 deduction) is increased to \$22,980. For electric cars that do not qualify for (or for which you choose not to claim) the special depreciation allowance, the limit is \$9,180. See Exceptions for clean-fuel cars under Depreciation Limits in chapter 4.

Important Reminders

Claiming the special depreciation allowance for 2001. If you filed your 2001 calendar year return before June 1, 2002, and did not claim the new special depreciation allowance for a qualified car, you can claim it by filing an amended return on Form 1040X, Amended U.S. Individual Income Tax Return, by April 15, 2003. At the top of the Form 1040X, print "Filed pursuant to Revenue Procedure 2002-33." If you are an employee, attach Form 2106, Employee Business Expenses. If you are self-employed, attach Form 4562, Depreciation and Amortization.

Or, you can claim the special depreciation allowance by filing Form 3115, Application for Change in Accounting Method, with your 2002 return. For details, see Revenue Procedure 2002 - 33

Standard meal allowance. The standard meal allowance (also referred to as the limit on meals and incidental expenses (M&IE rate)) for most small localities in the United States is \$30. However, the standard meal allowance is higher for most major cities and many other localities in the continental United States. See Publication 1542, Per Diem Rates.

These rates (allowances/limits) are also listed in Appendix A of Chapter 41, Part 301 of the Code of Federal Regulations. If you have a computer, you can find them on the Internet at www.policyworks.gov/perdiem. Click on "2002 Domestic Per Diem Rates" for the period January 1, 2002, through September 30, 2002, and on "2003 Domestic Per Diem Rates" for the period October 1, 2002, through December 31, 2002. Use of the standard meal allowance is explained in chapter 1.

Meal expenses when subject to "hours of service" limits. Generally, you can deduct only 50% of your business-related meal ex-

penses while traveling away from your tax home for business purposes. You can deduct a higher percentage if the meals take place during or incident to any period subject to the Department of Transportation's "hours of service" limits. (These limits apply to certain workers who are under certain federal regulations.) The percentage is 65% for 2002. Business meal expenses are covered in chapter 1.

Limits that apply to employee deductions. If you are an employee, deduct your work-related expenses discussed in this publication as a miscellaneous itemized deduction on Schedule A (Form 1040). Generally, the amount of miscellaneous itemized deductions you can deduct is limited to the amount that is more than 2% of your adjusted gross income. It may be further limited if your adjusted gross income is more than \$137,300 (\$68,650 if you are married filing separately). How to report your expenses is covered in chapter 6.

Photographs of missing children. The Internal Revenue Service is a proud partner with the National Center for Missing and Exploited Children. Photographs of missing children selected by the Center may appear in this publication on pages that would otherwise be blank. You can help bring these children home by looking at the photographs and calling 1-800-THE-LOST (1-800-843-5678) if you recognize a child.

Introduction

You may be able to deduct the ordinary and necessary business-related expenses you have for:

- Travel.
- Entertainment,
- · Gifts, or
- Transportation.

An ordinary expense is one that is common and accepted in your field of trade, business, or profession. A *necessary expense* is one that is helpful and appropriate for your business. An expense does not have to be required to be considered necessary.

This publication explains what expenses are deductible, how to report them on your return, what records you need to prove your expenses, and how to treat any expense reimbursements vou may receive.

Who should use this publication. You should read this publication if you are an employee or a sole proprietor who has business-related travel, entertainment, gift, or transportation expenses.

Users of employer-provided vehicles. If an employer-provided vehicle was available for your use, you received a fringe benefit. Generally, your employer must include the value of the use or availability in your income as pay. However, there are exceptions if the use of the vehicle qualifies as a working condition fringe benefit (such as the use of a qualified nonpersonal use vehicle).

A working condition fringe benefit is any property or service provided to you by your employer for which you could deduct the cost as an employee business expense if you had paid for it.

A qualified nonpersonal use vehicle is one that is not likely to be used more than minimally for personal purposes because of its design.

For information on how to report your car expenses that your employer did not provide or reimburse you for (such as when you pay for gas and maintenance for a car your employer provides), see Vehicle Provided by Your Employer in chapter 6.

Who does not need to use this publication. Other businesses (such as partnerships, corporations, and trusts) and employers who reimburse their employees for business expenses should refer to their tax form instructions and chapter 13 of Publication 535, Business Expenses, for information on deducting travel, meals, entertainment, and transportation expenses.

If you are an employee, you will not need to read this publication if all of the following are true.

- 1) You fully accounted to your employer for your work-related expenses.
- 2) You received full reimbursement for your expenses.
- 3) Your employer required you to return any excess reimbursement and you did so.
- 4) Box 12 of your Form W-2, Wage and Tax Statement, shows no amount with a code Ι.

If you meet these four conditions, there is no need to show the expenses or the reimbursements on your return. If you would like more information on reimbursements and accounting to your employer, see chapter 6.



If you meet these conditions and your employer included reimbursements on your Form W-2 in error, ask your emplover for a corrected Form W-2.

Volunteers. If you perform services as a volunteer worker for a qualified charity, you may be able to deduct some of your costs as a charitable contribution. See Out-of-Pocket Expenses in Giving Services in Publication 526, Charitable Contributions, for information on the expenses you can deduct.

Comments and suggestions. We welcome your comments about this publication and your suggestions for future editions.

You can e-mail us while visiting our web site at www.irs.gov.

You can write to us at the following address:

Internal Revenue Service Tax Forms and Publications W:CAR:MP:FP 1111 Constitution Ave. NW Washington, DC 20224

We respond to many letters by telephone. Therefore, it would be helpful if you would include your daytime phone number, including the area code, in your correspondence.

Useful Items

You may want to see:

Publication

- 225 Farmer's Tax Guide
- 529 Miscellaneous Deductions

- 535 Business Expenses
- 946 How To Depreciate Property
- □ 1542 Per Diem Rates

Form (and Instructions)

- Schedule A (Form 1040) Itemized
 Deductions
- Schedule C (Form 1040) Profit or Loss
 From Business
- Schedule C-EZ (Form 1040) Net Profit From Business
- Schedule F (Form 1040) Profit or Loss From Farming
- **2106** Employee Business Expenses
- 2106-EZ Unreimbursed Employee Business Expenses
- □ 4562 Depreciation and Amortization

See chapter 7, *How To Get Tax Help*, for information about getting these publications and forms.

1.

Travel

If you temporarily travel away from your tax home, you can use this chapter to determine if you have deductible travel expenses. This chapter defines "travel expenses," "tax home," "temporary assignment," and the "standard meal allowance." It also discusses the rules for travel inside and outside the United States, luxury water travel, and deductible convention expenses.

Travel expenses defined. For tax purposes, travel expenses are the ordinary and necessary expenses of traveling away from home for your business, profession, or job.

An ordinary expense is one that is common and accepted in your field of trade, business, or profession. A necessary expense is one that is helpful and appropriate for your business. An expense does not have to be required to be considered necessary.

You will find examples of deductible travel expenses in *Table 1*, later.

Traveling away from home. You are traveling away from home if:

- Your duties require you to be away from the general area of your tax home (defined later) substantially longer than an ordinary day's work, and
- You need to sleep or rest to meet the demands of your work while away from home.

This rest requirement is not satisfied by merely napping in your car. You do not have to be away from your tax home for a whole day or from dusk to dawn as long as your relief from duty is long enough to get necessary sleep or rest.

Example 1. You are a railroad conductor. You leave your home terminal on a regularly scheduled round-trip run between two cities and return home 16 hours later. During the run, you have 6 hours off at your turnaround point where you eat two meals and rent a hotel room to get necessary sleep before starting the return trip. You are considered to be away from home.

Example 2. You are a truck driver. You leave your terminal and return to it later the same day. You get an hour off at your turnaround point to eat. Because you are not off to get necessary sleep and the brief time off is not an adequate rest period, you are not traveling away from home.

Members of the Armed Forces. If you are a member of the U.S. Armed Forces on a permanent duty assignment overseas, you are not traveling away from home. You cannot deduct your expenses for meals and lodging. You cannot deduct these expenses even if you have to maintain a home in the United States for your family members who are not allowed to accompany you overseas. If you are transferred from one permanent duty station to another, you may have deductible moving expenses, which are explained in Publication 521, *Moving Expenses*.

A naval officer assigned to permanent duty aboard a ship that has regular eating and living facilities has a tax home aboard ship for travel expense purposes.

Tax Home

To determine whether you are traveling away from home, you must first determine the location of your tax home.

Generally, your tax home is your regular place of business or post of duty, regardless of where you maintain your family home. It includes the *entire city or general area* in which your business or work is located.

If you have more than one regular place of business, your tax home is your main place of business. See *Main place of business or work*, later.

If you do not have a regular or a main place of business because of the nature of your work, then your tax home may be the place where you regularly live. See *No main place of business or work*, later.

If you do not have a regular place of business or post of duty and there is no place where you regularly live, you are considered a **transient** (an itinerant) and your tax home is wherever you work. As a transient, you cannot claim a travel expense deduction because you are never considered to be traveling away from home.

Main place of business or work. If you have more than one place of work, consider the following when determining which one is your main place of business or work.

- 1) The total time you ordinarily spend in each place.
- The level of your business activity in each place.
- Whether your income from each place is significant or insignificant.

Example. You live in Cincinnati where you have a seasonal job for 8 months each year and earn \$25,000. You work the other 4 months in

Miami, also at a seasonal job, and earn \$9,000. Cincinnati is your main place of work because you spend most of your time there and earn most of your income there.

No main place of business or work. You may have a tax home even if you do not have a regular or main place of work. Your tax home may be the home where you regularly live.

Factors used to determine tax home. If you do not have a regular or main place of business or work, use the following three factors to determine where your tax home is.

- You perform part of your business in the area of your main home and use that home for lodging while doing business in the area.
- You have living expenses at your main home that you duplicate because your business requires you to be away from that home.
- 3) You have not abandoned the area in which both your historical place of lodging and your claimed main home are located; you have a member or members of your family living at your main home; or you often use that home for lodging.

If you satisfy all three factors, your tax home is the home where you regularly live. If you satisfy only two factors, you may have a tax home depending on all the facts and circumstances. If you satisfy only one factor, you are a *transient*; your tax home is wherever you work and you cannot deduct travel expenses.

Example 1. You are single and live in Boston in an apartment you rent. You have worked for your employer in Boston for a number of years. Your employer enrolls you in a 12-month executive training program. You do not expect to return to work in Boston after you complete your training.

During your training, you do not do any work in Boston. Instead, you receive classroom and on-the-job training throughout the United States. You keep your apartment in Boston and return to it frequently. You use your apartment to conduct your personal business. You also keep up your community contacts in Boston. When you complete your training, you are transferred to Los Angeles.

You do not satisfy factor (1) because you did not work in Boston. You satisfy factor (2) because you had duplicate living expenses. You also satisfy factor (3) because you did not abandon your apartment in Boston as your main home, you kept your community contacts, and you frequently returned to live in your apartment. You have a tax home in Boston.

Example 2. You are an outside salesperson with a sales territory covering several states. Your employer's main office is in Newark, but you do not conduct any business there. Your work assignments are temporary, and you have no way of knowing where your future assignments will be located. You have a room in your married sister's house in Dayton. You stay there for one or two weekends a year, but you do no work in the area. You do not pay your sister for the use of the room.

You do not satisfy any of the three factors listed earlier. You are a transient and have no tax home.

Travel to family home. If you (and your family) do not live at your tax home (defined earlier), you cannot deduct the cost of traveling between your tax home and your family home. You also cannot deduct the cost of meals and lodging while at your tax home. See *Example 1* that follows.

If you are working temporarily in the same city where you and your family live, you may be considered as traveling away from home. See *Example 2*, below.

Example 1. You are a truck driver and you and your family live in Tucson. You are employed by a trucking firm that has its terminal in Phoenix. At the end of your long runs, you return to your home terminal in Phoenix and spend one night there before returning home. You cannot deduct any expenses you have for meals and lodging in Phoenix or the cost of traveling from Phoenix to Tucson. This is because Phoenix is your tax home.

Example 2. Your family home is in Pittsburgh, where you work 12 weeks a year. The rest of the year you work for the same employer in Baltimore. In Baltimore, you eat in restaurants and sleep in a rooming house. Your salary is the same whether you are in Pittsburgh or Baltimore.

Because you spend most of your working time and earn most of your salary in Baltimore, that city is your tax home. You cannot deduct any expenses you have for meals and lodging there. However, when you return to work in Pittsburgh, you are away from your tax home even though you stay at your family home. You can deduct the cost of your round trip between Baltimore and Pittsburgh. You can also deduct your part of your family's living expenses for meals and lodging while you are living and working in Pittsburgh.

Temporary Assignment or Job

You may regularly work at your tax home and also work at another location. It may not be practical to return to your tax home from this other location at the end of each work day.

Temporary assignment vs. indefinite assignment. If your assignment or job away from your main place of work is *temporary*, your tax home does not change. You are considered to be away from home for the whole period you are away from your main place of work. You can deduct your travel expenses if they otherwise qualify for deduction. Generally, a temporary assignment in a single location is one that is realistically expected to last (and does in fact last) for one year or less.

However, if your assignment or job is *indefinite*, the location of the assignment or job becomes your new tax home and you cannot deduct your travel expenses while there. An assignment or job in a single location is considered indefinite if it is realistically expected to last for more than one year, whether or not it actually lasts for more than one year.

If your assignment is indefinite, you must include in your income any amounts you receive from your employer for living expenses, even if they are called travel allowances and you account to your employer for them. You may be able to deduct the cost of relocating to your new tax home as a moving expense. See Publication 521 for more information.

Exception for federal crime investigations or prosecutions. If you are a federal employee participating in a federal crime investigation or prosecution, you are not subject to the one-year rule. This means you may be able to deduct travel expenses even if you are away from your tax home for more than one year.

For you to qualify, the Attorney General must certify that you are traveling:

- 1) For the federal government,
- 2) In a temporary duty status, and
- To investigate or prosecute, or provide support services for the investigation or prosecution of, a federal crime.

You can deduct your otherwise allowable travel expenses throughout the period of certification.

Determining temporary or indefinite. You must determine whether your assignment is temporary or indefinite when you start work. If you expect an assignment or job to last for one year or less, it is temporary unless there are facts and circumstances that indicate otherwise. An assignment or job that is initially temporary may become indefinite due to changed circumstances. A series of assignments to the same location, all for short periods but that together cover a long period, may be considered an indefinite assignment.

The following examples illustrate whether an assignment or job is temporary or indefinite.

Example 1. You are a construction worker. You live and regularly work in Los Angeles. You are a member of a trade union in Los Angeles that helps you get work in the Los Angeles area. Because of a shortage of work, you took a job on a construction project in Fresno. Your job was scheduled to end in 8 months. The job actually lasted 10 months.

You realistically expected the job in Fresno to last 8 months. The job actually did last less than 1 year. The job is temporary and your tax home is still in Los Angeles.

Example 2. The facts are the same as in *Example 1,* except that you realistically expected the work in Fresno to last 18 months. The job actually was completed in 10 months.

Your job in Fresno is indefinite because you realistically expected the work to last longer than 1 year, even though it actually lasted less than 1 year. You cannot deduct any travel expenses you had in Fresno because Fresno became your tax home.

Example 3. The facts are the same as in *Example 1,* except that you realistically expected the work in Fresno to last 9 months. After 8 months, however, you were asked to remain for 7 more months (for a total actual stay of 15 months).

Initially, you realistically expected the job in Fresno to last for only 9 months. However, due to changed circumstances occurring after 8 months, it was no longer realistic for you to expect that the job in Fresno would last for one year or less. You can only deduct your travel expenses for the first 8 months. You cannot deduct any travel expenses you had after that time because Fresno became your tax home when the job became indefinite. Going home on days off. If you go back to your tax home from a temporary assignment on your days off, you are not considered away from home while you are in your hometown. You cannot deduct the cost of your meals and lodging there. However, you can deduct your travel expenses, including meals and lodging, while traveling between your temporary place of work and your tax home. You can claim these expenses up to the amount it would have cost you to stay at your temporary place of work.

If you keep your hotel room during your visit home, you can deduct the cost of your hotel room. In addition, you can deduct your expenses of returning home up to the amount you would have spent for meals had you stayed at your temporary place of work.

Probationary work period. If you take a job that requires you to move, with the understanding that you will keep the job if your work is satisfactory during a probationary period, the job is indefinite. You cannot deduct any of your expenses for meals and lodging during the probationary period.

What Travel Expenses Are Deductible?

Once you have determined that you are traveling away from your tax home, you can determine what travel expenses are deductible.

You can deduct ordinary and necessary expenses you have when you travel away from home on business. The type of expense you can deduct depends on the facts and your circumstances.

Table 1 summarizes travel expenses you may be able to deduct. You may have other deductible travel expenses that are not covered there, depending on the facts and your circumstances.

When you travel away from home on business, you should keep records of all the expenses you have and any advances you receive from your employer. You can use a log, diary, notebook, or any other written record to keep track of your expenses. The types of expenses you need to record, along with supporting documentation, are described in *Table 4* (see chapter 5).

Separating costs. If you have one expense that includes the costs of meals, entertainment, and other services (such as lodging or transportation), you must allocate that expense between the cost of meals and entertainment and the cost of other services. You must have a reasonable basis for making this allocation. For example, you must allocate your expenses if a hotel includes one or more meals in its room charge.

Travel expenses for another individual. If a spouse, dependent, or other individual goes with you (or your employee) on a business trip or to a business convention, you generally cannot deduct his or her travel expenses.

Employee. You can deduct the travel expenses of someone who goes with you if that person:

1) Is your employee,

Table 1. Travel Expenses You Can Deduct

This chart summarizes expenses you can deduct when you travel away from home for business purposes.

IF you have expenses for	THEN you can deduct the cost of
Transportation	Travel by airplane, train, bus, or car between your home and your business destination. If you were provided with a ticket or you are riding free as a result of a frequent traveler or similar program, your cost is zero. If you travel ship, see <i>Luxury Water Travel</i> and <i>Cruise ships</i> (under <i>Conventions</i>) for additional rules and limits.
Taxi, commuter bus, and airport limousine	 Fares for these and other types of transportation that take you between: 1) The airport or station and your hotel, and 2) The hotel and the work location of your customers or clients, your business meeting place, or your temporary work location.
Baggage and shipping	Sending baggage and sample or display material between your regular and temporary work locations.
Car	Operating and maintaining your car when traveling away from home on business. You can deduct actual expenses or the standard mileage rate, as well as business-related tolls and parking. If you rent a car while away from home on business, you can deduct only the business-use portion of the expenses.
Lodging and meals	Your lodging and meals if your business trip is overnight or long enough that you need to stop for sleep or rest to properly perform your duties. Meals include amounts spent for food, beverages, taxes, and related tips. See <i>Meals</i> for additional rules and limits.
Cleaning	Dry cleaning and laundry.
Telephone	Business calls while on your business trip. This includes business communication by fax machine or other communication devices.
Tips	Tips you pay for any expenses in this chart.
Other	Other similar ordinary and necessary expenses related to your business travel. These expenses might include transportation to or from a business meal, public stenographer's fees, computer rental fees, and operating and maintaining a house trailer.

- 2) Has a bona fide business purpose for the travel, and
- 3) Would otherwise be allowed to deduct the travel expenses.

Business associate. If a business associate travels with you and meets the conditions in (2) and (3) above, you can deduct the travel expenses you have for that person. A business associate is someone with whom you could reasonably expect to actively conduct business. A business associate can be a current or prospective (likely to become) customer, client, supplier, employee, agent, partner, or professional advisor.

Bona fide business purpose. A bona fide business purpose exists if you can prove a real business purpose for the individual's presence. Incidental services, such as typing notes or assisting in entertaining customers, are not enough to make the expenses deductible.

Example. Jerry drives to Chicago on business and takes his wife, Linda, with him. Linda is not Jerry's employee. Linda occasionally types notes, performs similar services, and accompanies Jerry to luncheons and dinners. The performance of these services does not establish that her presence on the trip is necessary to the conduct of Jerry's business. Her expenses are not deductible.

Jerry pays \$115 a day for a double room. A single room costs \$90 a day. He can deduct the total cost of driving his car to and from Chicago, but only \$90 a day for his hotel room. If he uses public transportation, he can deduct only his fare.

Meals

You can deduct the cost of meals in either of the following two situations.

- It is necessary for you to stop for substantial sleep or rest to properly perform your duties while traveling away from home on business.
- 2) The meal is business-related entertainment.

Business-related entertainment is discussed in chapter 2. The following discussion deals only with meals that are not business-related enter-tainment.

Lavish or extravagant. You cannot deduct expenses for meals that are lavish or extravagant. An expense is not considered lavish or extravagant if it is reasonable based on the facts and circumstances. Expenses will not be disallowed merely because they are more than a fixed dollar amount or take place at deluxe restaurants, hotels, nightclubs, or resorts. **50% limit on meals.** You can figure your meals expense using either of the following two methods.

- 1) Actual cost.
- 2) The standard meal allowance.

Both of these methods are explained below. But, regardless of the method you use, you generally can deduct only 50% of the unreimbursed cost of your meals.

If you are reimbursed for the cost of your meals, how you apply the 50% limit depends on whether your employer's reimbursement plan was accountable or nonaccountable. If you are not reimbursed, the 50% limit applies whether the unreimbursed meal expense is for business travel or business entertainment. Chapter 2 discusses the 50% limit in more detail, and chapter 6 discusses accountable and nonaccountable plans.

Actual Cost

You can use the actual cost of your meals to figure the amount of your expense before reimbursement and application of the 50% deduction limit. If you use this method, you must keep records of your actual cost.

Standard Meal Allowance

Generally, you can use the "standard meal allowance" method as an alternative to the actual cost method. It allows you to use a set amount for your daily **meals and incidental expenses** (**M&IE**), instead of keeping records of your actual costs. The set amount varies depending on where and when you travel. In this publication, "standard meal allowance" refers to the federal rate for M&IE, discussed later under Amount of standard meal allowance. If you use the standard meal allowance, you still must keep records to prove the time, place, and business purpose of your travel. See the recordkeeping rules for travel in chapter 5.

Incidental expenses. These include, but are not limited to, your costs for the following items.

- Laundry, cleaning and pressing of clothing. (These expenses are not considered incidental expenses after December 31, 2002.)
- Fees and tips for persons who provide services, such as porters and baggage carriers.

Incidental expenses do not include taxicab fares, lodging taxes, or the costs of telegrams or telephone calls.

Incidental expenses only method. Effective after September 30, 2002, you can use an optional method (instead of actual cost) for deducting incidental expenses only. The amount of the deduction is \$2 per day for incidental expenses paid or incurred for travel away from home if you did **not** pay or incur any meal expenses. This method is subject to the proration rules for partial days. See *Travel for days you depart and return*, later in this chapter.

Federal employees should refer to the Federal Travel Regulations at www.policyworks.gov/ftr for changes affecting their claims for reimbursement of these expenses. **50% limit may apply.** If you use the standard meal allowance method for meal expenses and you are not reimbursed or you are reimbursed under a nonaccountable plan, you can generally deduct only 50% of the standard meal allowance. If you are reimbursed under an accountable plan and you are deducting amounts that are more than your reimbursements, you can deduct only 50% of the excess amount. The 50% limit is discussed in more detail in chapter 2, and accountable and nonaccountable plans are discussed in chapter 6.



There is no optional standard lodging amount similar to the standard meal allowance. Your allowable lodging ex-

pense deduction is your actual cost. Who can use the standard meal allowance.

You can use the standard meal allowance whether you are an employee or self-employed, and whether or not you are reimbursed for your traveling expenses.

Who cannot use the standard meal allowance. You cannot use the standard meal allowance if you are related to your employer as defined next.

Related to employer. You are related to your employer if:

- 1) Your employer is your brother or sister, half brother or half sister, spouse, ancestor, or lineal descendant,
- Your employer is a corporation in which you own, directly or indirectly, more than 10% in value of the outstanding stock, or
- Certain relationships (such as grantor, fiduciary, or beneficiary) exist between you, a trust, and your employer.

You may be considered to indirectly own stock, for purposes of (2), if you have an interest in a corporation, partnership, estate, or trust that owns the stock or if a member of your family or your partner owns the stock.

Use of the standard meal allowance for other travel. You can use the standard meal allowance to figure your meal expenses when you travel in connection with investment and other income-producing property. You can also use it to figure your meal expenses when you travel for qualifying educational purposes. You *cannot* use the standard meal allowance to figure the cost of your meals when you travel for medical or charitable purposes.

Amount of standard meal allowance. The standard meal allowance is the federal M&IE rate. For travel in 2002, the rate is *\$30 a day* for most small localities in the United States. Most major cities and many other localities in the United States are designated as high-cost areas, qualifying for higher standard meal allowances. These rates are listed in Publication 1542.



You can also find this information on the internet at www.policyworks.gov/ perdiem. Click on "2002 Domestic Per

Diem Rates" for the period January 1, 2002 – September 30, 2002, and on "2003 Domestic Per Diem Rates" for the period October 1, 2002 – December 31, 2002. If you travel to more than one location in one day, use the rate in effect for the area where you stop for sleep or rest. If you work in the transportation industry, however, see *Special rate for transportation workers*, later.

Standard meal allowance for areas outside the continental United States. The standard meal allowance rates do not apply to travel in Alaska, Hawaii, or any other locations outside the continental United States. The federal per diem rates for these locations are published monthly in the Maximum Travel Per Diem Allowances for Foreign Areas.



You can access foreign per diem rates at www.state.gov/m/a/als/prdm.



Your employer may have these rates available, or you can purchase the publication from the:

Superintendent of Documents U.S. Government Printing Office P.O. Box 371954 Pittsburgh, PA 15250–7954



You can also order it by calling the Government Printing Office at **1-202-512-1800** (not a toll-free

Special rate for transportation workers. You can use a special standard meal allowance if you work in the transportation industry. You are in the transportation industry if your work:

- Directly involves moving people or goods by airplane, barge, bus, ship, train, or truck, and
- Regularly requires you to travel away from home and, during any single trip, usually involves travel to areas eligible for different standard meal allowance rates.

If this applies to you, you can claim a standard meal allowance of **\$38 a day** (\$42 for travel outside the continental United States) for January 1, 2002, through September 30, 2002, and **\$40 a day** (\$45 for travel outside the continental United States) for October 1, 2002, through December 31, 2002.

Using the special rate for transportation workers eliminates the need for you to determine the standard meal allowance for every area where you stop for sleep or rest. If you choose to use the special rate for any trip, you must use the special rate (and not use the regular standard meal allowance rates) for all trips you take that year.

Travel for days you depart and return. For both the day you depart for and the day you return from a business trip, you must prorate the standard meal allowance (figure a reduced amount for each day). You can do so by one of two methods.

- *Method 1:* You can claim ³/₄ of the standard meal allowance.
- Method 2: You can prorate using any method that you consistently apply and that is in accordance with reasonable business practice.

Example. Jen is employed in New Orleans as a convention planner. In March, her employer sent her on a 3-day trip to Washington, DC, to attend a planning seminar. She left her home in New Orleans at 10 a.m. on Wednesday and arrived in Washington, DC, at 5:30 p.m. After spending two nights there, she flew back to New Orleans on Friday and arrived back home at 8:00 p.m. Jen's employer gave her a flat amount to cover her expenses and included it with her wages.

Under *Method 1*, Jen can claim $2^{1/2}$ days of the standard meal allowance for Washington, DC: 3/4 of the daily rate for Wednesday and Friday (the days she departed and returned), and the full daily rate for Thursday.

Under *Method 2*, Jen could also use any method that she applies consistently and that is in accordance with reasonable business practice. For example, she could claim 3 days of the standard meal allowance even though a federal employee would have to use *Method 1* and be limited to only $2^{1/2}$ days.

Travel in the United States

The following discussion applies to travel in the United States. For this purpose, the United States includes the 50 states and the District of Columbia. The treatment of your travel expenses depends on how much of your trip was business related and on how much of your trip cocurred within the United States. See *Part of Trip Outside the United States*, later.

Trip Primarily for Business

You can deduct all of your travel expenses if your trip was entirely business related. If your trip was primarily for business and, while at your business destination, you extended your stay for a vacation, made a personal side trip, or had other personal activities, you can deduct your business-related travel expenses. These expenses include the travel costs of getting to and from your business destination and any business-related expenses at your business destination.

Example. You work in Atlanta and take a business trip to New Orleans. On your way home, you stop in Mobile to visit your parents. You spend \$630 for the 9 days you are away from home for travel, meals, lodging, and other travel expenses. If you had not stopped in Mobile, you would have been gone only 6 days, and your total cost would have been \$580. You can deduct \$580 for your trip, including the cost of round-trip transportation to and from New Orleans. The deduction for your meals is subject to the 50% limit on meals mentioned earlier.

Trip Primarily for Personal Reasons

If your trip was primarily for personal reasons, such as a vacation, the entire cost of the trip is a nondeductible personal expense. However, you can deduct any expenses you have while at your destination that are directly related to your business.

A trip to a resort or on a cruise ship may be a vacation even if the promoter advertises that it is primarily for business. The scheduling of incidental business activities during a trip, such as viewing videotapes or attending lectures dealing with general subjects, will not change what is really a vacation into a business trip.

Part of Trip Outside the United States

If part of your trip is outside the United States, use the rules described later in this chapter under *Travel Outside the United States* for that part of the trip. For the part of your trip that is inside the United States, use the rules for travel in the United States. Travel outside the United States does not include travel from one point in the United States to another point in the United States. The following discussion can help you determine whether your trip was entirely within the United States.

Public transportation. If you travel by public transportation, any place in the United States where that vehicle makes a scheduled stop is a point in the United States. Once the vehicle leaves the last scheduled stop in the United States on its way to a point outside the United States, you apply the rules under *Travel Outside the United States*.

Example. You fly from New York to Puerto Rico with a scheduled stop in Miami. You return to New York nonstop. The flight from New York to Miami is in the United States, so only the flight from Miami to Puerto Rico is outside the United States. Because there are no scheduled stops between Puerto Rico and New York, all of the return trip is outside the United States.

Private car. Travel by private car in the United States is travel between points in the United States, even though you are on your way to a destination outside the United States.

Example. You travel by car from Denver to Mexico City and return. Your travel from Denver to the border and from the border back to Denver is travel in the United States, and the rules in this section apply. The rules under *Travel Outside the United States* apply to your trip from the border to Mexico City and back to the border.

Travel Outside the United States

If any part of your business travel is outside the United States, some of your deductions for the cost of getting to and from your destination may be limited. For this purpose, the United States includes the 50 states and the District of Columbia.

How much of your travel expenses you can deduct depends in part upon how much of your trip outside the United States was business related.

Travel Entirely for Business or Considered Entirely for Business

You can deduct all your travel expenses of getting to and from your business destination if your trip is entirely for business or considered entirely for business.

Travel entirely for business. If you travel outside the United States and you spend the entire time on business activities, you can deduct all of your travel expenses.

Travel considered entirely for business. Even if you did not spend your entire time on business activities, your trip is considered entirely for business if you meet at least one of the following four exceptions.

Exception 1 – No substantial control. Your trip is considered entirely for business if you did not have substantial control over arranging the trip. The fact that you control the timing of your trip does not, by itself, mean that you have substantial control over arranging your trip.

You do not have substantial control over your trip if you:

- 1) Are an employee who was reimbursed or paid a travel expense allowance,
- 2) Are not related to your employer, and
- 3) Are not a managing executive.

"Related to your employer" was defined earlier in this chapter under *Standard Meal Allowance.*

A "managing executive" is an employee who has the authority and responsibility, without being subject to the veto of another, to decide on the need for the business travel.

A self-employed person generally has substantial control over arranging business trips.

Exception 2 – Outside United States no more than a week. Your trip is considered entirely for business if you were outside the United States for a week or less, combining business and nonbusiness activities. One week means seven consecutive days. In counting the days, do not count the day you leave the United States, but do count the day you return to the United States.

Example. You traveled to Brussels primarily for business. You left Denver on Tuesday and flew to New York. On Wednesday, you flew from New York to Brussels, arriving the next morning. On Thursday and Friday, you had business discussions, and from Saturday until Tuesday, you were sightseeing. You flew back to New York, arriving Wednesday afternoon. On Thursday, you flew back to Denver.

Although you were away from your home in Denver for more than a week, you were not outside the United States for more than a week. This is because the day you depart does not count as a day outside the United States.

You can deduct your cost of the round-trip flight between Denver and Brussels. You can also deduct the cost of your stay in Brussels for Thursday and Friday while you conducted business. However, you cannot deduct the cost of your stay in Brussels from Saturday through Tuesday because those days were spent on nonbusiness activities.

Exception 3 – Less than 25% of time on personal activities. Your trip is considered entirely for business if:

- 1) You were outside the United States for more than a week, and
- You spent less than 25% of the total time you were outside the United States on nonbusiness activities.

For this purpose, count both the day your trip began and the day it ended.

Example. You flew from Seattle to Tokyo, where you spent 14 days on business and 5 days on personal matters. You then flew back to

Seattle. You spent one day flying in each direction.

Because only 5/21 (less than 25%) of your total time abroad was for nonbusiness activities, you can deduct as travel expenses what it would have cost you to make the trip if you had not engaged in any nonbusiness activity. The amount you can deduct is the cost of the round-trip plane fare and 16 days of meals (subject to the 50% limit), lodging, and other related expenses.

Exception 4 – Vacation not a major consideration. Your trip is considered entirely for business if you can establish that a personal vacation was not a major consideration, even if you have substantial control over arranging the trip.

Travel Primarily for Business

If you travel outside the United States primarily for business but spend some of your time on other activities, you generally cannot deduct all of your travel expenses. You can only deduct the business portion of your cost of getting to and from your destination. You must allocate the costs between your business and other activities to determine your deductible amount. See *Travel allocation rules*, below.

You do not have to allocate your travel expenses if you meet one of the four exceptions listed earlier under Travel considered entirely for business. In those cases, you can deduct the total cost of getting to and from your destination.

Travel allocation rules. If your trip outside the United States was primarily for business, you must allocate your travel time on a day-to-day basis between business days and nonbusiness days. The days you depart from and return to the United States are both counted as days outside the United States.

To figure the deductible amount of your round-trip travel expenses, use the following fraction. The numerator (top number) is the total number of business days outside the United States. The denominator (bottom number) is the total number of travel days outside the United States.

Counting business days. Your business days include transportation days, days your presence was required, days you spent on business, and certain weekends and holidays.

Transportation day. Count as a business day any day you spend traveling to or from a business destination. However, if because of a nonbusiness activity you do not travel by a direct route, your business days are the days it would take you to travel a reasonably direct route to your business destination. Extra days for side trips or nonbusiness activities cannot be counted as business days.

Presence required. Count as a business day any day your presence is required at a particular place for a specific business purpose. Count it as a business day even if you spend most of the day on nonbusiness activities.

Day spent on business. If your principal activity during working hours is pursuit of your trade or business, count the day as a business day. Also, count as a business day any day you

are prevented from working because of circumstances beyond your control.

Certain weekends and holidays. Count weekends, holidays, and other necessary standby days as business days if they fall between business days. But if they follow your business meetings or activity and you remain at your business destination for nonbusiness or personal reasons, do not count them as business days.

Example 1. Your tax home is New York City. You travel to Quebec, where you have a business appointment on Friday. You have another appointment on the following Monday. Because your presence was required on both Friday and Monday, they are business days. Because the weekend is between business days, Saturday and Sunday are counted as business days. This is true even though you use the weekend for sightseeing, visiting friends, or other nonbusiness activity.

Example 2. If, in *Example 1*, you had no business in Quebec after Friday, but stayed until Monday before starting home, Saturday and Sunday would be nonbusiness days.

Nonbusiness activity on the way to or from your business destination. If you stopped for a vacation or other nonbusiness activity either on the way from the United States to your business destination, or on the way back to the United States from your business destination, you must allocate part of your travel expenses to the nonbusiness activity.

The part you must allocate is the amount it would have cost you to travel between the point where travel outside the United States begins and your nonbusiness destination and a return to the point where travel outside the United States ends.

You determine the nonbusiness portion of that expense by multiplying it by a fraction. The numerator of the fraction is the number of nonbusiness days during your travel outside the United States and the denominator is the total number of days you spend outside the United States.

Example. You live in New York. On May 4 you flew to Paris to attend a business conference that began on May 5. The conference ended at noon on May 14. That evening you flew to Dublin where you visited with friends until the afternoon of May 21, when you flew directly home to New York. The primary purpose for the trip was to attend the conference.

If you had not stopped in Dublin, you would have arrived home the evening of May 14. You did not meet any of the exceptions that would allow you to consider your travel entirely for business. May 4 through May 14 (11 days) are business days and May 15 through May 21 (7 days) are nonbusiness days.

You can deduct the cost of your meals (subject to the 50% limit), lodging, and other business-related travel expenses while in Paris.

You cannot deduct your expenses while in Dublin. You also cannot deduct 7_{18} of what it would have cost you to travel round-trip between New York and Dublin.

You paid \$450 to fly from New York to Paris, \$200 to fly from Paris to Dublin, and \$500 to fly from Dublin back to New York. Round trip airfare from New York to Dublin would have been \$850. You figure the deductible part of your air travel expenses by subtracting $^{7}/_{18}$ of the round-trip fare and other expenses you would have had in traveling directly between New York and Dublin ($\$850 \times ^{7}/_{18} = \331) from your total expenses in traveling from New York to Paris to Dublin and back to New York (\$450 + \$200 + \$500 = \$1,150).

Your deductible air travel expense is 819 (1,150 - 331).

Nonbusiness activity at, near, or beyond business destination. If you had a vacation or other nonbusiness activity at, near, or beyond your business destination, you must allocate part of your travel expenses to the nonbusiness activity.

The part you must allocate is the amount it would have cost you to travel between the point where travel outside the United States begins and your business destination and a return to the point where travel outside the United States ends.

You determine the nonbusiness portion of that expense by multiplying it by a fraction. The numerator of the fraction is the number of nonbusiness days during your travel outside the United States and the denominator is the total number of days you spend outside the United States.

None of your travel expenses for nonbusiness activities at, near, or beyond your business destination are deductible.

Example. Assume that the dates are the same as in the previous example but that instead of going to Dublin for your vacation, you fly to Venice, Italy, for a vacation.

You cannot deduct any part of the cost of your trip from Paris to Venice and return to Paris. In addition, you cannot deduct $7/_{18}$ of the airfare and other expenses from New York to Paris and back to New York.

You can deduct ^{11/18} of the round-trip plane fare and other travel expenses from New York to Paris, plus your meals, lodging, and any other business expenses you had in Paris. (Assume these expenses total \$900). If the round-trip plane fare and other travel-related expenses (such as food during the trip) are \$800 from New York to Paris, you can deduct travel costs of \$489 (¹¹/₁₈ × \$800), plus the full \$900 for the expenses you had in Paris.

Other methods. You can use another method of counting business days if you establish that it more clearly reflects the time spent on other than business activities outside the United States.

Travel Primarily for Personal Reasons

If you travel outside the United States primarily for vacation or for investment purposes, the entire cost of the trip is a nondeductible **personal expense**. If you spend some time attending brief professional seminars or a continuing education program, you can deduct your registration fees and other expenses you have that are directly related to your business.

Example. The university from which you graduated has a continuing education program for members of its alumni association. This program consists of trips to various foreign countries where academic exercises and

conferences are set up to acquaint individuals in most occupations with selected facilities in several regions of the world. However, none of the conferences are directed toward specific occupations or professions. It is up to each participant to seek out specialists and organizational settings appropriate to his or her occupational interests.

Three-hour sessions are held each day over a 5-day period at each of the selected overseas facilities where participants can meet with individual practitioners. These sessions are composed of a variety of activities including workshops, mini-lectures, role playing, skill development, and exercises. Professional conference directors schedule and conduct the sessions. Participants can choose those sessions they wish to attend.

You can participate in this program since you are a member of the alumni association. You and your family take one of the trips. You spend about 2 hours at each of the planned sessions. The rest of the time you go touring and sightseeing with your family. The trip lasts less than 1 week.

Your travel expenses for the trip are not deductible since the trip was primarily a vacation. However, registration fees and any other incidental expenses you have for the five planned sessions you attended that are directly related and beneficial to your business are deductible business expenses. These expenses should be specifically stated in your records to ensure proper allocation of your deductible business expenses.

Luxury Water Travel

If you travel by ocean liner, cruise ship, or other form of luxury water transportation for business purposes, there is a daily limit on the amount you can deduct. The limit is *twice* the highest federal per diem rate allowable at the time of your travel. (Generally, the federal per diem is the amount paid to federal government employees for daily living expenses when they travel away from home, but in the United States, for business purposes.)

Daily limit on luxury water travel. The highest federal per diem rate allowed and the daily limit for luxury water travel in 2002 is shown in the following table.

2002	Highest Federal	Daily Limit on Luxury
Dates	Per Diem	Water Travel
Jan. 1–Sep. 30 Oct. 1–Dec. 31	\$254 258	\$508 516

Example. Caroline, a travel agent, traveled by ocean liner from New York to London, England, on business in May. Her expense for the 6-day cruise was \$3,500. Caroline's deduction for the cruise cannot exceed \$3,048 (6 days \times \$508 daily limit).

Meals and entertainment. If your expenses for luxury water travel include **separately stated** amounts for meals or entertainment, those amounts are subject to the 50% limit on meals and entertainment before you apply the daily limit. For a discussion of the 50% limit, see chapter 2.

Example. In the previous example, Caroline's luxury water travel had a total cost of \$3,500. Of that amount, \$1,600 was separately

stated as meals and entertainment. Caroline, who is self-employed, is not reimbursed for any of her travel expenses. Caroline figures her deductible travel expenses as follows.

Meals and entertainment\$1,600 50% limit ×.50 Allowable meals & entertainment \$800 Other travel expenses +1,900 Allowable cost before the daily limit	
Daily limit for May 2002 \$ 508 Times number of days × 6 Maximum luxury water travel deduction	
Amount of allowable deduction	\$2,700

Caroline's deduction for her cruise is limited to \$2,700, even though the limit on luxury water travel is higher.

Not separately stated. If your meal or entertainment charges are not separately stated or are not clearly identifiable, you do not have to allocate any portion of the total charge to meals or entertainment.

Exceptions

The daily limit on luxury water travel (discussed earlier) does not apply to expenses you have to attend a convention, seminar, or meeting on board a cruise ship. See Cruise Ships under Conventions Held Outside the North American Area.

Conventions

You can deduct your travel expenses when you attend a convention if you can show that your attendance benefits your trade or business. You cannot deduct the travel expenses for your family.

If the convention is for investment, political, social, or other purposes unrelated to your trade or business, you cannot deduct the expenses.



Your appointment or election as a delegate does not, in itself, determine whether you can deduct travel expenses. You can deduct your travel expenses only if your attendance is connected to your own trade or business.

Convention agenda. The convention agenda or program generally shows the purpose of the convention. You can show your attendance at the convention benefits your trade or business by comparing the agenda with the official duties and responsibilities of your position. The agenda does not have to deal specifically with your official duties and responsibilities; it will be enough if the agenda is so related to your position that it shows your attendance was for business purposes.

Conventions Held Outside the North American Area

You cannot deduct expenses for attending a convention, seminar, or similar meeting held outside the North American area unless:

- 1) The meeting is directly related to your trade or business, and
- 2) It is as reasonable to hold the meeting outside the North American area as in it.

If the meeting meets these requirements, you also must satisfy the rules for deducting expenses for business trips in general, discussed earlier under Travel Outside the United States.

North American area. The North American area includes the following locations.

American Samoa Baker Island Barbados Bermuda Canada Costa Rica Dominica Dominican Republic Grenada Guam Guvana Honduras Howland Island Jamaica Jarvis Island Johnston Island

Kingman Reef Marshall Islands Mexico Micronesia Midway Islands Northern Mariana Islands Palau Palmyra Puerto Rico Saint Lucia Trinidad and Tobago USA U.S. Virgin Islands Wake Island

Reasonableness test. The following factors are taken into account to determine if it was reasonable to hold the meeting outside the North American area.

- 1) The purpose of the meeting and the activities taking place at the meeting.
- The purposes and activities of the spon-2) soring organizations or groups.
- 3) The homes of the active members of the sponsoring organizations and the places at which other meetings of the sponsoring organizations or groups have been or will be held.
- 4) Other relevant factors you may present.

Cruise Ships

You can deduct up to \$2,000 per year of your expenses of attending conventions, seminars, or similar meetings held on cruise ships. All ships that sail are considered cruise ships.

You can deduct these expenses only if all five of the following requirements are met.

- 1) The convention, seminar, or meeting is directly related to your trade or business.
- 2) The cruise ship is a vessel registered in the United States.
- All of the cruise ship's ports of call are in 3) the United States or in possessions of the United States.
- 4) You attach to your return a written statement signed by you that includes information about:
 - a) The total days of the trip (not including the days of transportation to and from the cruise ship port),
 - b) The number of hours each day that you devoted to scheduled business activities, and
 - c) A program of the scheduled business activities of the meeting.
- 5) You attach to your return a written statement signed by an officer of the organization or group sponsoring the meeting that includes:

- a) A schedule of the business activities of each day of the meeting, and
- b) The number of hours you attended the scheduled business activities.

Entertainment

You may be able to deduct business-related entertainment expenses you have for entertaining a client, customer, or employee. The rules and definitions are summarized in Table 2.

You can deduct entertainment expenses only if they are both ordinary and necessary and meet one of the following two tests.

- 1) Directly-related test.
- 2) Associated test.

2.

Both of these tests are explained later under What Entertainment Expenses Are Deductible.

An ordinary expense is one that is common and accepted in your field of trade, business, or profession. A necessary expense is one that is helpful and appropriate for your business. An expense does not have to be required to be considered necessary.

The amount you can deduct for entertainment expenses may be limited. Generally, you can deduct only 50% of your unreimbursed entertainment expenses. This limit is discussed later under 50% Limit.

Club dues and membership fees. You cannot deduct dues (including initiation fees) for membership in any club organized for:

- 1) Business,
- 2) Pleasure,
- 3) Recreation, or
- 4) Other social purpose.

This rule applies to any membership organization if one of its principal purposes is either:

- 1) To conduct entertainment activities for members or their guests, or
- 2) To provide members or their guests with access to entertainment facilities, discussed later.

The purposes and activities of a club, not its name, will determine whether or not you can deduct the dues. You cannot deduct dues paid to:

- 1) Country clubs,
- 2) Golf and athletic clubs,
- 3) Airline clubs,
- 4) Hotel clubs, and
- 5) Clubs operated to provide meals under circumstances generally considered to be conducive to business discussions.

Entertainment facilities. Generally, you cannot deduct any expense for the use of an entertainment facility. This includes expenses for depreciation and operating costs such as rent, utilities, maintenance, and protection.

An entertainment facility is any property you own, rent, or use for entertainment. Examples include a yacht, hunting lodge, fishing camp, swimming pool, tennis court, bowling alley, car, airplane, apartment, hotel suite, or home in a vacation resort.

Out-of-pocket expenses. You can deduct out-of-pocket expenses, such as for food and beverages, catering, gas, and fishing bait, that you provided during entertainment at a facility. These are not expenses for the use of an entertainment facility. However, these expenses are subject to the directly-related and associated tests and to the 50% limit, all discussed later.

Gift or entertainment. Any item that might be considered either a gift or entertainment generally will be considered entertainment. However, if you give a customer packaged food or beverages that you intend the customer to use at a later date, treat it as a gift.

If you give a customer tickets to a theater performance or sporting event and you do not go with the customer to the performance or event, you have a choice. You can treat the tickets as either a gift or entertainment, whichever is to your advantage.

You can change your treatment of the tickets at a later date by filing an amended return. Generally, an amended return must be filed within 3 years from the date the original return was filed or within 2 years from the time the tax was paid, whichever is later.

If you go with the customer to the event, you must treat the cost of the tickets as an entertainment expense. You cannot choose, in this case, to treat the tickets as a gift.

What Entertainment **Expenses** Are Deductible?

This section explains different types of entertainment expenses that you may be able to deduct. It also explains the directly-related test and the associated test.

Entertainment. Entertainment includes any activity generally considered to provide entertainment, amusement, or recreation. Examples include entertaining guests at nightclubs; at social, athletic, and sporting clubs; at theaters; at sporting events; on yachts; or on hunting, fishing, vacation, and similar trips.

Entertainment also may include meeting personal, living, or family needs of individuals, such as providing meals, a hotel suite, or a car to customers or their families.

A meal as a form of entertainment. Entertainment includes the cost of a meal you provide to a customer or client, whether the meal is a part of other entertainment or by itself. A meal expense includes the cost of food, beverages, taxes, and tips for the meal. To deduct an entertainment-related meal, you or your employee must be present when the food or beverages are provided.



You cannot claim the cost of your meal both as an entertainment expense and as a travel expense.

Meals sold in the normal course of your TIP business are not considered entertainment.

Deduction may depend on your type of business. Your kind of business may determine if a particular activity is considered entertainment. For example, if you are a dress designer and have a fashion show to introduce your new designs to store buyers, the show generally is not considered entertainment. This is because fashion shows are typical in your business. But, if you are an appliance distributor and hold a fashion show for the spouses of your retailers, the show generally is considered entertainment.

Separating costs. If you have one expense that includes the costs of entertainment, and other services (such as lodging or transportation), you must allocate that expense between the cost of entertainment and the cost of other services. You must have a reasonable basis for making this allocation. For example, you must allocate your expenses if a hotel includes entertainment in its lounge on the same bill with your room charge.

Taking turns paying for meals or entertainment. If a group of business acquaintances take turns picking up each others' meal or entertainment checks without regard to whether any business purposes are served, no member of the group can deduct any part of the expense.

Lavish or extravagant expenses. You cannot deduct expenses for entertainment that are lavish or extravagant. An expense is not considered lavish or extravagant if it is reasonable considering the facts and circumstances. Expenses will not be disallowed just because they are more than a fixed dollar amount or take place at deluxe restaurants, hotels, nightclubs, or resorts.

Allocating between business and nonbusiness. If you entertain business and nonbusiness individuals at the same event, you must divide your entertainment expenses between business and nonbusiness. You can deduct only the business part. If you cannot establish the part of the expense for each person participating, allocate the expense to each participant on a pro rata basis.

Example. You entertain a group of individuals that includes yourself, three business prospects, and seven social quests. Only 4/11 of the expense qualifies as a business entertainment expense. You cannot deduct the expenses for the seven social guests because those costs are nonbusiness expenses.

Trade association meetings. You can deduct entertainment expenses that are directly related to and necessary for attending business meetings or conventions of certain exempt organizations if the expenses of your attendance are related to your active trade or business. These organizations include business leagues, chambers of commerce, real estate boards, trade associations, and professional associations.

Entertainment tickets. Generally, you cannot deduct more than the face value of an entertainment ticket, even if you paid a higher price. For example, you cannot deduct service fees you pay to ticket agencies or brokers or any amount over the face value of the tickets you pay to scalpers.

Exception for events that benefit charitable organizations. Different rules apply when the cost of a ticket to a sports event benefits a charitable organization. You can take into account the full cost you pay for the ticket, even if it is more than the face value, if all of the following conditions apply.

- 1) The event's main purpose is to benefit a qualified charitable organization.
- 2) The entire net proceeds go to the charity.
- 3) The event uses volunteers to perform substantially all the event's work.



The 50% limit on entertainment does not apply to any expense for a package deal that includes a ticket to such a charitable sports event.

Example 1. You purchase tickets to a golf tournament organized by the local volunteer fire company. All net proceeds will be used to buy new fire equipment. The volunteers will run the tournament. You can deduct the entire cost of the tickets as a business expense if they otherwise qualify as an entertainment expense.

Example 2. You purchase tickets to a college football game through a ticket broker. After having a business discussion, you take a client to the game. Net proceeds from the game go to colleges that qualify as charitable organizations. However, since the colleges also pay individuals to perform services, such as coaching and recruiting, you can only use the face value of the tickets in determining your business deduction.

Skyboxes and other private luxury boxes. If you rent a skybox or other private luxury box for more than one event at the same sports arena, you generally cannot deduct more than the price of a nonluxury box seat ticket.

To determine whether a skybox has been rented for more than one event, count each game or other performance as one event. For example, renting a skybox for a series of playoff games is considered renting it for more than one event. All skyboxes you rent in the same arena, along with any rentals by related parties, are considered in making this determination.

Related parties include:

- 1) Family members (spouses, ancestors, and lineal descendants),
- 2) Parties who have made a reciprocal arrangement involving the sharing of skyboxes,
- 3) Related corporations,
- 4) A partnership and its principal partners, and
- 5) A corporation and a partnership with common ownership.

Example. You pay \$3,000 to rent a 10-seat skybox at Team Stadium for three baseball games. The cost of regular nonluxury box seats

Table 2. When Are Entertainment Expenses Deductible?

General rule	You can deduct ordinary and necessary expenses to entertain a client, customer, or employee if the expenses meet the directly-related test or the associated test.
Definitions	• Entertainment includes any activity generally considered to provide entertainment, amusement, or recreation, and includes meals provided to a customer or client.
	• An <u>ordinary</u> expense is one that is common and accepted in your field of business, trade, or profession.
	 A <u>necessary</u> expense is one that is helpful and appropriate, although not necessarily required, for your business.
Tests to be met	Directly-related test
	• Entertainment took place in a clear business setting, or
	 Main purpose of entertainment was the active conduct of business, and
	You did engage in business with the person during the entertainment period, <i>and</i>
	You had more than a general expectation of getting income or some other specific business benefit.
	Associated test
	• Entertainment is associated with your trade or business, and
	• Entertainment directly precedes or follows a substantial business discussion.
Other rules	 You cannot deduct the cost of your meal as an entertainment expense if you are claiming the meal as a travel expense.
	 You cannot deduct expenses that are lavish or extravagant under the circumstances.
	 You generally can deduct only 50% of your unreimbursed entertainment expenses (see 50% Limit).

at each event is \$20 a seat. You can deduct (subject to the 50% limit) \$600 ((10 seats \times \$20 each) \times 3 events).

Food and beverages in skybox seats. If expenses for food and beverages are separately stated, you can deduct these expenses in addition to the amounts allowable for the skybox, subject to the requirements and limits that apply. The amounts separately stated for food and beverages must be reasonable. You cannot inflate the charges for food and beverages to avoid the limited deduction for skybox rentals.

Directly-Related Test

To meet the directly-related test for entertainment expenses (including entertainment-related meals), you must show that:

- The main purpose of the combined business and entertainment was the active conduct of business,
- 2) You did engage in business with the person during the entertainment period, and
- You had more than a general expectation of getting income or some other specific business benefit at some future time.

Business is generally not considered to be the main purpose when business and entertainment are combined on hunting or fishing trips, or on yachts or other pleasure boats. Even if you show that business was the main purpose, you generally cannot deduct the expenses for the use of an entertainment facility. See *Entertainment facilities* earlier in this chapter.

You must consider all the facts, including the nature of the business transacted and the reasons for conducting business during the entertainment. It is not necessary to devote more time to business than to entertainment. However, if the business discussion is only incidental to the entertainment, the entertainment expenses do not meet the directly-related test.



expense.

You do not have to show that business income or other business benefit actually resulted from each entertainment

Clear business setting. If the entertainment takes place in a clear business setting and is for your business or work, the expenses are considered directly related to your business or work. The following situations are examples of entertainment in a clear business setting.

- Entertainment in a hospitality room at a convention where business goodwill is created through the display or discussion of business products.
- 2) Entertainment that is mainly a price rebate on the sale of your products (such as a restaurant owner providing an occasional free meal to a loyal customer).
- Entertainment of a clear business nature occurring under circumstances where there is no meaningful personal or social

relationship between you and the persons entertained. An example is entertainment of business and civic leaders at the opening of a new hotel or play when the purpose is to get business publicity rather than to create or maintain the goodwill of the persons entertained.

Expenses not considered directly related. Entertainment expenses generally are not considered directly related if you are not there or in situations where there are substantial distractions that generally prevent you from actively conducting business. The following are examples of situations where there are substantial distractions.

- 1) A meeting or discussion at a nightclub, theater, or sporting event.
- A meeting or discussion during what is essentially a social gathering, such as a cocktail party.
- A meeting with a group that includes persons who are not business associates at places such as cocktail lounges, country clubs, golf clubs, athletic clubs, or vacation resorts.

Associated Test

Even if your expenses do not meet the directly-related test, they may meet the associated test.

To meet the associated test for entertainment expenses (including entertainment-related meals), you must show that the entertainment is:

- 1) Associated with the active conduct of your trade or business, and
- 2) Directly before or after a substantial business discussion (defined later).

Associated with trade or business. Generally, an expense is associated with the active conduct of your trade or business if you can show that you had a clear business purpose for having the expense. The purpose may be to get new business or to encourage the continuation of an existing business relationship.

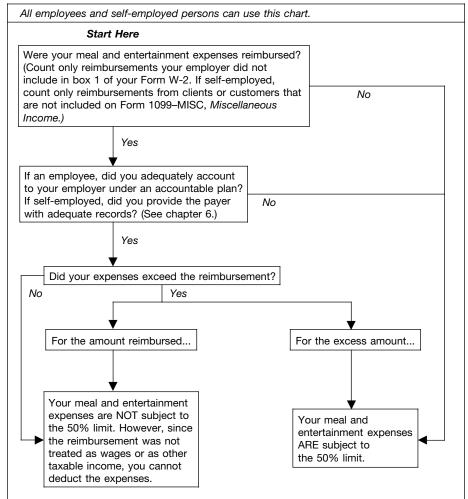
Substantial business discussion. Whether a business discussion is substantial depends on the facts of each case. A business discussion will not be considered substantial unless you can show that you actively engaged in the discussion, meeting, negotiation, or other business transaction to get income or some other specific business benefit.

The meeting does not have to be for any specified length of time, but you must show that the business discussion was substantial in relation to the meal or entertainment. It is not necessary that you devote more time to business than to entertainment. You do not have to discuss business during the meal or entertainment.

Meetings at conventions. You are considered to have a substantial business discussion if you attend meetings at a convention or similar event, or at a trade or business meeting sponsored and conducted by a business or professional organization. However, your reason for attending the convention or meeting must be to further your trade or business. The organization that sponsors the convention or meeting must schedule a program of business activities that is the main activity of the convention or meeting.

Figure A. Does the 50% Limit Apply to Your Expenses?

There are exceptions to these rules. See Exceptions to the 50% Limit.



Directly before or after business discussion. If the entertainment is held on the same day as the business discussion, it is considered to be held directly before or after the business discussion.

If the entertainment and the business discussion are not held on the same day, you must consider the facts of each case to see if the associated test is met. Among the facts to consider are the place, date, and duration of the business discussion. If you or your business associates are from out of town, you must also consider the dates of arrival and departure, and the reasons the entertainment and the discussion did not take place on the same day.

Example. A group of business associates comes from out of town to your place of business to hold a substantial business discussion. If you entertain those business guests on the evening before the business discussion, or on the evening of the day following the business discussion, the entertainment generally is considered to be held directly before or after the discussion. The expense meets the associated test.

Expenses for spouses. You generally cannot deduct the cost of entertainment for your spouse or for the spouse of a customer. However, you can deduct these costs if you can show that you had a clear business purpose, rather than a

personal or social purpose, for providing the entertainment.

Example. You entertain a customer. The cost is an ordinary and necessary business expense and is allowed under the entertainment rules. The customer's spouse joins you because it is impractical to entertain the customer without the spouse. You can deduct the cost of entertaining the customer's spouse. If your spouse joins the party because the customer's spouse is present, the cost of the entertainment for your spouse is also deductible.

50% Limit

In general, you can deduct only 50% of your business-related meal and entertainment expenses. (If you are subject to the Department of Transportation's "hours of service" limits, you can deduct a higher percentage. See *Individuals subject to "hours of service" limits*, later.)

The 50% limit applies to employees or their employers, and to self-employed persons (including independent contractors) or their clients, depending on whether the expenses are reimbursed.

Figure A summarizes the general rules explained in this section.

The 50% limit applies to business meals or entertainment expenses you have while:

- 1) Traveling away from home (whether eating alone or with others) on business,
- Entertaining customers at your place of business, a restaurant, or other location, or
- Attending a business convention or reception, business meeting, or business luncheon at a club.

Included expenses. Expenses subject to the 50% limit include:

- 1) Taxes and tips relating to a business meal or entertainment activity,
- Cover charges for admission to a nightclub,
- Rent paid for a room in which you hold a dinner or cocktail party, and
- 4) Amounts paid for parking at a sports arena.

However, the cost of transportation to and from a business meal or a business-related entertainment activity is not subject to the 50% limit.

Application of 50% limit. The 50% limit on meal and entertainment expenses applies if the expense is otherwise deductible and is not covered by one of the exceptions discussed later.

The 50% limit also applies to certain meal and entertainment expenses that are not business related. It applies to meal and entertainment expenses you have for the production of income, including rental or royalty income. It also applies to the cost of meals included in deductible educational expenses.

When to apply the 50% limit. You apply the 50% limit after determining the amount that would otherwise qualify for a deduction. You first have to determine the amount of meal and entertainment expenses that would be deductible under the other rules discussed in this publication.

Example 1. You spend \$100 for a business-related meal. If \$40 of that amount is not allowable because it is lavish and extravagant, the remaining \$60 is subject to the 50% limit. Your deduction cannot be more than \$30 ($50\% \times 60).

Example 2. You purchase two tickets to a concert and give them to a client. You purchased the tickets through a ticket agent. You paid \$150 for the two tickets, which had a face value of \$60 each (\$120 total). Your deduction cannot be more than \$60 ($50\% \times 120).

Exceptions to the 50% Limit

Generally, business-related meal and entertainment expenses are subject to the 50% limit. *Figure A* can help you determine if the 50% limit applies to you.

Expenses not subject to 50% limit. Your meal or entertainment expense is *not* subject to the 50% limit if the expense meets one of the following exceptions.

1 – Employee's reimbursed expenses. If you are an employee, you are not subject to the 50% limit on expenses for which your employer reimburses you under an accountable plan. Accountable plans are discussed in chapter 6. 2 – **Self-employed.** If you are self-employed, your deductible meal and entertainment expenses are not subject to the 50% limit if **all three** of the following requirements are met.

- 1) You have these expenses as an independent contractor.
- Your customer or client reimburses you or gives you an allowance for these expenses in connection with services you perform.
- You provide adequate records of these expenses to your customer or client. (See chapter 5.)

In this case, your client or customer is subject to the 50% limit on the expenses.

Example. You are a self-employed attorney who adequately accounts for meal and entertainment expenses to a client who reimburses you for these expenses. You are not subject to the directly-related or associated test, nor are you subject to the 50% limit. If the client can deduct the expenses, the client is subject to the 50% limit.

If you (the contractor) have expenses for meals and entertainment related to providing services for a client but do not adequately account for and seek reimbursement from the client for those expenses, you are subject to the directly-related or associated test and to the 50% limit.

3 – Advertising expenses. You are not subject to the 50% limit if you provide meals, entertainment, or recreational facilities to the general public as a means of advertising or promoting goodwill in the community. For example, neither the expense of sponsoring a television or radio show nor the expense of distributing free food and beverages to the general public is subject to the 50% limit.

4 – Sale of meals or entertainment. You are not subject to the 50% limit if you actually sell meals, entertainment, goods and services, or use of facilities to the public. For example, if you run a nightclub, your expense for the entertainment you furnish to your customers, such as a floor show, is not subject to the 50% limit.

5 – **Charitable sports event.** You are not subject to the 50% limit if you pay for a package deal that includes a ticket to a qualified charitable sports event. For the conditions the sports event must meet, see *Exception for events that benefit charitable organizations* under *Entertainment tickets*, earlier.

Individuals subject to "hours of service" limits. You can deduct a higher percentage of your meal expenses if the meals take place during or incident to any period subject to the Department of Transportation's "hours of service" limits. The percentage is 65% for 2002, and it gradually increases to 80% by the year 2008.

Individuals subject to the Department of Transportation's "hours of service" limits include the following persons.

- Certain air transportation workers (such as pilots, crew, dispatchers, mechanics, and control tower operators) who are under Federal Aviation Administration regulations.
- 2) Interstate truck operators and bus drivers who are under Department of Transportation regulations.

- Certain railroad employees (such as engineers, conductors, train crews, dispatchers, and control operations personnel) who are under Federal Railroad Administration regulations.
- Certain merchant mariners who are under Coast Guard regulations.

3. Gifts

If you give gifts in the course of your trade or business, you can deduct all or part of the cost. This chapter explains the limits and rules for deducting the costs of gifts.

\$25 limit. You can deduct no more than \$25 for business gifts you give directly or indirectly to any one person during your tax year. A gift to a company that is intended for the eventual personal use or benefit of a particular person or a limited class of people will be considered an indirect gift to that particular person or to the individuals within that class of people who receive the gift.

If you give a gift to a member of a customer's family, the gift is generally considered to be an indirect gift to the customer. This rule does not apply if you have a bona fide, independent business connection with that family member and the gift is not intended for the customer's eventual use.

If you and your spouse both give gifts, both of you are treated as one taxpayer. It does not matter whether you have separate businesses, are separately employed, or whether each of you has an independent connection with the recipient. If a partnership gives gifts, the partnership and the partners are treated as one taxpayer.

Example. Bob Jones sells products to Local Company. He and his wife, Jan, gave Local Company three cheese packages to thank them for their business. They paid \$80 for each package, or \$240 total. Three of Local Company's executives took the packages home for their families' use. Bob and Jan have no independent business relationship with any of the executives' other family members. They can deduct a total of \$75 (\$25 limit \times 3) for the cheese packages.

Incidental costs. Incidental costs, such as engraving on jewelry, or packaging, insuring, and mailing, are generally not included in determining the cost of a gift for purposes of the \$25 limit.

A cost is incidental only if it does not add substantial value to the gift. For example, the cost of gift wrapping is an incidental cost. However, the purchase of an ornamental basket for packaging fruit is not an incidental cost if the value of the basket is substantial compared to the value of the fruit.

Exceptions. The following items are not considered gifts for purposes of the \$25 limit.

1) An item that costs \$4 or less and:

- a) Has your name clearly and permanently imprinted on the gift, and
- b) Is one of a number of identical items you widely distribute.

Examples include pens, desk sets, and plastic bags and cases.

 Signs, display racks, or other promotional material to be used on the business premises of the recipient.

Gift or entertainment. Any item that might be considered either a gift or entertainment generally will be considered entertainment. However, if you give a customer packaged food or beverages that you intend the customer to use at a later date, treat it as a gift.

If you give a customer tickets to a theater performance or sporting event and you do not go with the customer to the performance or event, you have a choice. You can treat the cost of the tickets as either a gift expense or an entertainment expense, whichever is to your advantage.

You can change your treatment of the tickets at a later date by filing an amended return. Generally, an amended return must be filed within 3 years from the date the original return was filed or within 2 years from the time the tax was paid, whichever is later.

If you go with the customer to the event, you must treat the cost of the tickets as an entertainment expense. You cannot choose, in this case, to treat the cost of the tickets as a gift expense.



This chapter discusses expenses you can deduct for business transportation when you are not traveling away from home as defined in chapter 1. These expenses include the cost of transportation by air, rail, bus, taxi, etc., and the cost of driving and maintaining your car.

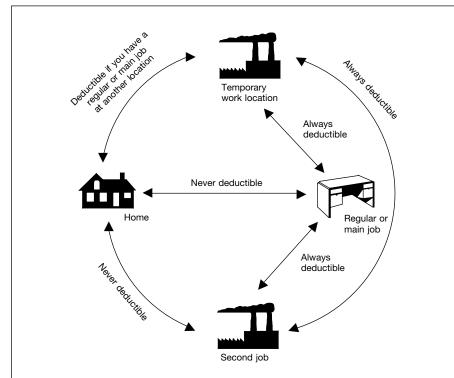
Transportation expenses include the ordinary and necessary costs of all of the following.

- Getting from one workplace to another in the course of your business or profession when you are traveling within the city or general area that is your tax home. Tax home is defined in chapter 1.
- Visiting clients or customers.
- Going to a business meeting away from your regular workplace.
- Getting from your home to a temporary workplace when you have one or more regular places of work. These temporary workplaces can be either within the area of your tax home or outside that area.

Transportation expenses do not include expenses you have while traveling away from home overnight. Those expenses are travel expenses which are discussed in chapter 1. However, if you use your car while traveling away from home overnight, use the rules in this chapter to figure your car expense deduction. See *Car Expenses*, later.

Figure B. When Are Transportation Expenses Deductible?

Most employees and self-employed persons can use this chart. (Do not use this chart if your home is your principal place of business. See *Office in the home*.)



Home: The place where you reside. Transportation expenses between your home and your main or regular place of work are personal commuting expenses.

Regular or main job: Your principal place of business. If you have more than one job, you must determine which one is your regular or main job. Consider the time you spend at each, the activity you have at each, and the income you earn at each.

Temporary work location: A place where your work assignment is realistically expected to last (and does in fact last) one year or less. Unless you have a regular place of business, you can only deduct your transportation expenses to a temporary work location <u>outside</u> your metropolitan area.

Second job: If you regularly work at two or more places in one day, whether or not for the same employer, you can deduct your transportation expenses of getting from one workplace to another. You cannot deduct your transportation costs between your home and a second job on a day off from your main job.

Illustration of transportation expenses. Figure B illustrates the rules for when you can deduct transportation expenses when you have a regular or main job away from your home. You may want to refer to it when deciding whether you can deduct your transportation expenses.

Temporary work location. If you have one or more regular work locations away from your home and you commute to a temporary work location in the same trade or business, you can deduct the expenses of the daily round-trip transportation between your home and the temporary location, regardless of distance.

If your employment at a work location is realistically expected to last (and does in fact last) for 1 year or less, the employment is temporary unless there are facts and circumstances that would indicate otherwise.

If your employment at a work location is realistically expected to last for more than 1 year or if there is no realistic expectation that the employment will last for 1 year or less, the employment is not temporary, regardless of whether it actually lasts for more than 1 year. If employment at a work location initially is realistically expected to last for 1 year or less, but at some later date the employment is realistically expected to last more than 1 year, that employment will be treated as temporary (unless there are facts and circumstances that would indicate otherwise) until your expectation changes. It will not be treated as temporary after the date you determine it will last more than 1 year.

If the temporary work location is beyond the general area of your regular place of work and you stay overnight, you are traveling away from home. You may have deductible travel expenses as discussed in chapter 1.

No regular place of work. If you have no regular place of work but ordinarily work in the metropolitan area where you live, you can deduct daily transportation costs between home and a temporary work site **outside** that metropolitan area.

Generally, a metropolitan area includes the area within the city limits and the suburbs that are considered part of that metropolitan area.

You cannot deduct daily transportation costs between your home and temporary work sites *within* your metropolitan area. These are nondeductible commuting expenses. Two places of work. If you work at two places in one day, whether or not for the same employer, you can deduct the expense of getting from one workplace to the other. However, if for some personal reason you do not go directly from one location to the other, you cannot deduct more than the amount it would have cost you to go directly from the first location to the second.

Transportation expenses you have in going between home and a part-time job on a day off from your main job are commuting expenses. You cannot deduct them.

Armed Forces reservists. A meeting of an Armed Forces reserve unit is a second place of business if the meeting is held on a day on which you work at your regular job. You can deduct the expense of getting from one workplace to the other as just discussed under *Two places of work*.

You usually cannot deduct the expense if the reserve meeting is held on a day on which you do not work at your regular job. In this case, your transportation generally is a nondeductible commuting expense. However, you can deduct your transportation expenses if the location of the meeting is temporary and you have one or more regular places of work.

If you ordinarily work in a particular metropolitan area but not at any specific location and the reserve meeting is held at a temporary location outside that metropolitan area, you can deduct your transportation expenses.

If you travel away from home overnight to attend a guard or reserve meeting, you can deduct your travel expenses. These expenses are discussed in chapter 1.

Commuting expenses. You cannot deduct the costs of taking a bus, trolley, subway, or taxi, or of driving a car between your home and your main or regular place of work. These costs are personal commuting expenses. You cannot deduct commuting expenses no matter how far your home is from your regular place of work. You cannot deduct commuting expenses even if you work during the commuting trip.

Example. You had a telephone installed in your car. You sometimes use that telephone to make business calls while commuting to and from work. Sometimes business associates ride with you to and from work, and you have a business discussion in the car. These activities do not change the trip from personal to business. You cannot deduct your commuting expenses.

Parking fees. Fees you pay to park your car at your place of business are nondeductible commuting expenses. You can, however, deduct business-related parking fees when visiting a customer or client.

Advertising display on car. Putting display material that advertises your business on your car does not change the use of your car from personal use to business use. If you use this car for commuting or other personal uses, you still cannot deduct your expenses for those uses.

Car pools. You cannot deduct the cost of using your car in a nonprofit car pool. Do not include payments you receive from the passengers in your income. These payments are considered reimbursements of your expenses. However, if you operate a car pool for a profit, you must include payments from passengers in

your income. You can then deduct your car expenses (using the rules in this publication).

Hauling tools or instruments. Hauling tools or instruments in your car while commuting to and from work does not make your car expenses deductible. However, you can deduct any additional costs you have for hauling tools or instruments (such as for renting a trailer you tow with your car).

Union members' trips from a union hall. If you get your work assignments at a union hall and then go to your place of work, the costs of getting from the union hall to your place of work are nondeductible commuting expenses. Although you need the union to get your work assignments, you are employed where you work, not where the union hall is located.

Office in the home. If you have an office in your home that qualifies as a principal place of business, you can deduct your daily transportation costs between your home and another work location in the same trade or business. (See Publication 587, *Business Use of Your Home,* for information on determining if your home office qualifies as a principal place of business.)

Examples of deductible transportation. The following examples show when you can deduct transportation expenses based on the location of your work and your home.

Example 1. You regularly work in an office in the city where you live. Your employer sends you to a one-week training session at a different office in the same city. You travel directly from your home to the training location and return each day. You can deduct the cost of your daily round-trip transportation between your home and the training location.

Example 2. Your principal place of business is in your home. You can deduct the cost of round-trip transportation between your qualifying home office and your client's or customer's place of business.

Example 3. You have no regular office, and you do not have an office in your home. In this case, the location of your first business contact is considered your office. Transportation expenses between your home and this first contact are nondeductible commuting expenses. Transportation expenses between your last business contact and your home are also nondeductible commuting expenses. Although you cannot deduct the costs of these trips, you can deduct the costs of going from one client or customer to another.

Car Expenses

If you use your car for business purposes, you ordinarily can deduct car expenses. You generally can use one of the two following methods to figure your deductible expenses.

- Standard mileage rate.
- · Actual car expenses.

If you use actual expenses to figure your deduction for a car you lease, there are rules that affect the amount of your lease payments that you can deduct. See *Leasing a Car*, later. In this publication, "car" includes a van, pickup, or panel truck. For the definition of "car" for depreciation purposes, see *Car defined* under *Actual Car Expenses*, later.

You may be entitled to a tax credit for an electric vehicle or a deduction from gross income for a part of the cost of a clean-fuel vehicle that you place in service during the year. The vehicle must meet certain requirements, and you do not have to use it in your business to qualify for the credit or the deduction. However, you must reduce your basis for depreciation of the electric vehicle or clean-fuel vehicle property by the amount of the credit or deduction you claim. See Depreciation Deduction, later, under Actual Car Expenses. For more information on electric or clean-fuel vehicles, see chapter 12 of Publication 535.

Rural mail carriers. If you are a rural mail carrier, you may be able to treat the amount of qualified reimbursement you received as the amount of your allowable expense. Because the qualified reimbursement is treated as paid under an accountable plan, your employer should not include the amount of reimbursement in your income. And, since the reimbursement equals the expense, you have no deduction to report on your tax return.

A "qualified reimbursement" is the amount of reimbursement you receive that meets both of the following conditions.

- It is given as an equipment maintenance allowance (EMA) to employees of the U.S. Postal Service.
- It is at the rate contained in the 1991 collective bargaining agreement. Any later agreement cannot increase the qualified reimbursement amount by more than the rate of inflation.

See your employer for information on your reimbursement.



If you are a rural mail carrier and received a qualified reimbursement, you cannot use the standard mileage rate.

Standard Mileage Rate

You may be able to use the standard mileage rate to figure the deductible costs of operating your car for business purposes. For 2002, the standard mileage rate is **36**½ *cents a mile* for all business miles. This rate is adjusted periodically.



If you use the standard mileage rate for a year, you **cannot** deduct your actual car expenses for that year. You cannot

car expenses for that year. You cannot deduct the special depreciation allowance (and you do not need to make the election not to claim the allowance), depreciation, or lease payments, maintenance and repairs, gasoline (including gasoline taxes), oil, insurance, and vehicle registration fees. See Choosing the standard mileage rate and Standard mileage rate not allowed, *later*.

You generally can use the standard mileage rate whether or not you are reimbursed and whether or not any reimbursement is more or less than the amount figured using the standard mileage rate. See chapter 6 for more information on reimbursements.

Choosing the standard mileage rate. If you want to use the standard mileage rate for a car you own, you must choose to use it in the first year the car is available for use in your business. Then in later years, you can choose to use either the standard mileage rate or actual expenses.

If you want to use the standard mileage rate for a car you lease, you must use it for the entire lease period. For leases that began on or before December 31, 1997, the standard mileage rate must be used for the entire portion of the lease period (including renewals) that is after 1997.

If you choose to use the standard mileage rate, you are considered to have chosen not to use the depreciation methods discussed later. This is because the standard mileage rate includes an allowance for depreciation that is not expressed in terms of years. If you change to the actual expenses method in a later year, but before your car is fully depreciated, you have to estimate the remaining useful life of the car and use straight line depreciation. For more information about depreciation included in the standard mileage rate, see *Exception* under *Methods of depreciation* under *Depreciation Deduction*, later.

Standard mileage rate not allowed. You cannot use the standard mileage rate if you:

- 1) Use the car for hire (such as a taxi),
- 2) Use two or more cars at the same time (as in fleet operations),
- Claimed a depreciation deduction for the car using any method other than straight line, for example, MACRS (as discussed later under *Methods of depreciation* under *Depreciation Deduction*),
- 4) Claimed a section 179 deduction (discussed later) on the car,
- 5) Claimed the special depreciation allowance (discussed later) on the car,
- 6) Claimed actual car expenses after 1997 for a car you leased, or
- Are a rural mail carrier who received a qualified reimbursement. (See *Rural mail carriers* under *Car Expenses*, earlier.)

Two or more cars. If you own two or more cars that are used for business at the same time, you cannot use the standard mileage rate for the business use of any car. However, you may be able to deduct your actual expenses for operating each of the cars in your business. See Actual Car Expenses, later, for information on how to figure your deduction.

You are **not** using two or more cars for business at the same time if you alternate using (use at different times) the cars for business.

The following examples illustrate the rules for when you can and cannot use the standard mileage rate for two or more cars.

Example 1. Marcia, a salesperson, owns a car and a van that she alternates using for calling on her customers. She can use the standard mileage rate for the business mileage of the car and the van.

Example 2. Tony uses his own pickup truck in his landscaping business. During the year, he traded in his old truck for a newer one. Tony can

use the standard mileage rate for the business mileage of both the old and the new trucks.

Example 3. Chris owns a repair shop and an insurance business. He uses his pickup truck for the repair shop and his car for the insurance business. No one else uses either the truck or the car for business purposes. Chris can use the standard mileage rate for the business use of the truck and the car.

Example 4. Maureen owns a car and a van that are both used in her housecleaning business. Her employees use the van and she uses the car to travel to the various customers. Maureen cannot use the standard mileage rate for the car or the van. This is because both vehicles are used in Maureen's business at the same time. She must use actual expenses for both vehicles.

Interest. If you are an employee, you cannot deduct any interest paid on a car loan. This applies even if you use the car 100% for business as an employee.

However, if you are self-employed and use your car in your business, you can deduct that part of the interest expense that represents your business use of the car. For example, if you use your car 60% for business, you can deduct 60% of the interest on Schedule C (Form 1040). You cannot deduct the rest of the interest expense.



If you use a home equity loan to purchase your car, you may be able to deduct the interest. See Publication 936, Home Mortgage Interest Deduction, for more information.

Personal property taxes. If you itemize your deductions on Schedule A (Form 1040), you can deduct on line 7 state and local personal property taxes on motor vehicles. You can take this deduction even if you use the standard mileage rate or if you do not use the car for business.

If you are self-employed and use your car in your business, you can deduct the business part of state and local personal property taxes on motor vehicles on Schedule C, Schedule C-EZ, or Schedule F (Form 1040). If you itemize your deductions, you can include the remainder of your state and local personal property taxes on the car on Schedule A (Form 1040).

Parking fees and tolls. In addition to using the standard mileage rate, you can deduct any business-related parking fees and tolls. (Parking fees that you pay to park your car at your place of work are nondeductible commuting expenses.)

Sale, trade-in, or other disposition. If you sell, trade in, or otherwise dispose of your car, you may have a gain or loss on the transaction or an adjustment to the basis of your new car. See Disposition of a Car, later.

Actual Car Expenses

If you do not use the standard mileage rate, you may be able to deduct your actual car expenses.



If you qualify to use both methods, you may want to figure your deduction both ways to see which gives you a larger deduction.

Actual car expenses include:

If you have fully depreciated a car that you still use in your business, you can continue to claim your other actual car expenses. Continue to keep records, as explained later in chapter 5.

Business and personal use. If you use your car for both business and personal purposes, you must divide your expenses between business and personal use. You can divide your expense based on the miles driven for each purpose.

Example. You are a sales representative for a clothing firm and drive your car 20,000 miles during the year: 12,000 miles for business and 8,000 miles for personal use. You can claim only 60% (12,000 ÷ 20,000) of the cost of operating your car as a business expense.

Employer-provided vehicle. If you use a vehicle provided by your employer for business purposes, you can deduct your actual unreimbursed car expenses. You cannot use the standard mileage rate. See Vehicle Provided by Your Employer in chapter 6.

Interest on car loans. If you are an employee, you cannot deduct any interest paid on a car loan. This interest is treated as personal interest and is not deductible. If you are self-employed and use your car in that business, see Interest, earlier, under Standard Mileage Rate.

Taxes paid on your car. If you are an employee, you can deduct personal property taxes paid on your car if you itemize deductions. Enter the amount paid on line 7 of Schedule A (Form 1040).

You cannot deduct sales taxes, even if you use your car 100% for business. Sales taxes are part of your car's basis and are recovered through depreciation. See Special Depreciation Allowance and Depreciation Deduction, later.

Fines and collateral. You cannot deduct fines and collateral you pay for traffic violations.

Casualty and theft losses. If your car is damaged, destroyed, or stolen, you may be able to deduct part of the loss that is not covered by insurance. See Publication 547, Casualties, Disasters, and Thefts, for information on deducting a loss on your car.

Depreciation and section 179 deductions. Generally, the cost of a car, plus sales tax and improvements, is a capital expense. Because the benefits last longer than one year, you generally cannot deduct a capital expense. However, you can recover this cost through the section 179 deduction (the deduction allowed by section 179 of the Internal Revenue Code), the special depreciation allowance, and depreciation deductions. By using depreciation, you recover the cost over more than one year by deducting part of it each year. The section 179 deduction, special depreciation allowance, and the depreciation deduction are discussed later.

Generally, there are limits on these deductions. Special rules apply if you use your car 50% or less in your work or business.

You can claim a section 179 deduction, the special depreciation allowance, and use a depreciation method other than straight line only if you do not use the standard mileage rate to

figure your business-related car expenses in the year you first place a car in service.

If you claim either a section 179 deduction, the special depreciation allowance, or depreciation using a method other than straight line for its estimated useful life in the year you first place a car in service, you cannot use the standard mileage rate on that car in any future year.

Car defined. For depreciation purposes, a car is any four-wheeled vehicle (including a truck or van) that is made primarily for use on public streets, roads, and highways. Its unloaded gross vehicle weight (gross vehicle weight in the case of a truck or van) must not be more than 6,000 pounds. A car includes any part, component, or other item that is physically attached to it or is usually included in the purchase price.

A car does not include:

- 1) An ambulance, hearse, or combination ambulance-hearse used directly in a business. or
- 2) A vehicle used directly in the business of transporting persons or property for pay or hire

See Special Depreciation Allowance, later for more information on how to depreciate your vehicle.

Section 179 Deduction

The section 179 deduction allows you to treat part or all of the business cost of a car as a current expense rather than taking depreciation deductions over a number of years.

The limit on total section 179 and de-TIP preciation deductions (discussed later) may reduce or eliminate any benefit from claiming the section 179 deduction.

You can claim the section 179 deduction only in the year you place the car in service. For this purpose, a car is *placed in service* when it is ready and available for a specific use, whether in a trade or business, a tax-exempt activity, a personal activity, or for the production of income. Even if you are not using the property, it is in service when it is ready and available for its specific use.

A car first used for personal purposes cannot qualify for the deduction in a later year when its use changes to business.

Example. In 2001 you bought a new car and placed it in service for personal purposes. This year, you began to use it for business. Changing its use to business use does not qualify the cost of your car for a section 179 deduction this year. However, you can claim a depreciation deduction for the business use of the car. See Depreciation Deduction, later.

Limits. There are limits on:

- 1) The total cost of qualifying property you can choose to treat as a section 179 deduction, and
- 2) The total amount of the section 179 deduction plus the depreciation deduction (discussed later) you can claim for a qualifying property.

Limit on cost of qualifying property. Generally, you can choose to treat up to \$24,000 of

the cost of qualifying property as a section 179 deduction in 2002. The limit depends on the percentage of business use. You must use the property more than 50% for business to claim any section 179 deduction. If you used the property more than 50% for business, multiply the cost of the property by the percentage of business use. The result is the cost of the property that qualifies for the section 179 deduction.

Example. Peter purchased a car this year for \$14,500 and he used it 60% for business. The total cost of Peter's car that gualifies for the section 179 deduction is \$8,700 ($$14,500 \text{ cost} \times$ 60% business use). But see Limit on total section 179 and depreciation deductions, discussed next.

Limit on total section 179 and depreciation deductions. Generally, the total amount of section 179 and depreciation deductions that you can claim for a car that you place in service in 2002 cannot be more than \$7,660 if you claim the special depreciation allowance (\$3,060 if you elect not to claim the special depreciation allowance for the car or the car is not qualified property as explained later under Special Depreciation Allowance). The limit is reduced if vour business use of the car is less than 100%. See Depreciation Limits, later, for more information.

Example. In the previous example, Peter had a car with a qualifying cost (for purposes of the section 179 deduction) of \$8,700. However, Peter's total section 179 deduction and depreciation deduction is limited. If Peter claims the special depreciation deduction (discussed later), the total of the two deductions cannot be more than \$4,596 (\$7,660 limit x 60% business use). If Peter's car does not qualify for the special depreciation allowance or Peter elects not to claim the allowance, the total of the two deductions cannot be more than \$1,836 (\$3,060 x 60% business use).

Cost of car. For purposes of the section 179 deduction, the cost of the car does not include any amount figured by reference to any other property held by you at any time. For example, if you buy (for cash and a trade-in) a new car to use in your business, your cost for purposes of the section 179 deduction does not include your adjusted basis in the car you trade in for the new car. Your cost includes only the cash you paid.

Basis of car for depreciation. The amount of the section 179 deduction reduces your basis in your car. If you choose the section 179 deduction, you must subtract the amount of the deduction from the cost of your car. The resulting amount is the basis in your car that you use to figure your depreciation deduction.

When to choose. If you want to take the section 179 deduction, you must make the choice in the tax year you both purchase the car and place it in service for business or work.

How to choose. Employees use Form 2106 to make this choice and report the section 179 deduction. All others use Form 4562. Make your choice by taking the deduction on the appropriate form and file it with your original tax return.

If you timely filed your return for the year without making the election, you can still make the election by filing an amended return within 6 months of the due date of the return (excluding extensions). You cannot make the choice on an amended tax return filed after the due date of your return (*including* extensions).

If you make the election on an amended return, attach the appropriate election form (2106 or 4562) to it and print "Filed pursuant to section 301.9100-2" on the election statement. File the amended return at the same address you filed the original return.

Once made, the choice can be changed only with the consent of the Internal Revenue Service (IRS).

Reduction in business use. To be eligible to claim the section 179 deduction, you must use your car more than 50% for business or work in the year you acquired it. If your business use of the car is 50% or less in a later tax year during the recovery period, you have to recapture (include in income) in that later year any excess depreciation. Any section 179 deduction claimed on the car is included in calculating the excess depreciation. For information on this calculation, see Excess depreciation later in this chapter under Car Used 50% or Less for Business.

Dispositions. If you dispose of a car on which you had claimed the section 179 deduction, the amount of that deduction is treated as a depreciation deduction for recapture purposes. You treat any gain on the disposition of the property as ordinary income up to the amount of the section 179 deduction and any allowable depreciation (unless you establish the amount actually allowed). For information on the disposition of a car, see Disposition of a Car, later.

Special Depreciation Allowance

The special depreciation allowance is a deduction equal to 30% of the depreciable basis of qualified property. If your car qualifies for this deduction, you must reduce the car's adjusted basis by the amount of the allowance, unless you elect not to claim the allowance, as discussed later. You figure the amount of the special depreciation allowance after any section 179 deduction you choose to claim, but before figuring your regular depreciation deduction under MACRS.

You can claim the special depreciation allowance only for the year the qualified property is placed in service.

Qualified property. Qualified property includes a car (See Car defined earlier, under Actual Car Expenses.) that meets all of the following requirements.

- 1) You bought the car new after September 10.2001.
- You placed the car in service for business 2) in 2002, and
- 3) You used the car more than 50% in a qualified business use.

For more information on other depreciable property that may qualify for the special depreciation allowance, see Publication 946.

Example. Bob bought a new car in 2002 for \$20,000 and placed it in service immediately, using it 75% for business. Bob's car is qualified property.

Bob chooses not to take a section 179 deduction for the car. Bob first must figure the car's depreciable basis, which is \$15,000 (\$20,000 \times 75%). He then figures the special depreciation allowance of \$4,500 (\$15,000 × 30%).

The remaining depreciable basis of \$10,500 (\$15,000 - \$4,500) is depreciated using MACRS (200% declining balance method, half-year convention) and results in a deduction of \$2,100 (\$10,500 × 20%), for a total depreciation deduction for 2002 of \$6,600 (\$4,500 + \$2,100). However, Bob's depreciation deduction is limited to \$5,745 (\$7,660 \times 75%), as discussed next.

Depreciation limit. The limit on your depreciation deduction for 2002 is \$7,660 for a car that is qualified property (defined above) and for which you claim the special depreciation allowance. The limit is \$22,980 if the car is an electric car.

If you use a car less than 100% in your business or work, the limit is \$7,660 (or \$22,980 for an electric car) multiplied by the percentage of business and investment use during the year.

For cars that do not qualify for (or for which you choose not to claim) the special depreciation allowance, the limit is \$3,060 (\$9,180 for electric cars), see Depreciation Limits later.

Election not to claim the special depreciation allowance. You can elect not to claim the special depreciation allowance for a car that is qualified property by making a statement attached to, or written on, your return indicating that you are electing not to claim the special depreciation allowance for 5-year property. As a general rule, you must make this election by the due date (including extensions) of your return.

You can have an automatic extension of 6 months from the due date of your return (excluding extensions) to make the election with an amended return. To get this extension, you must file your original return by the due date (including extensions). At the top of the statement, write "Filed pursuant to section 301.9100-2."

If you elect not to claim the special depreciation allowance for a car that is qualified property, you cannot claim it for any other 5-year property placed in service during the same year.

Unless you elect not to claim the special depreciation allowance, you must reduce the car's adjusted basis by the amount of the allowance, even if the allowance was not claimed.

Claiming the special depreciation allowance for 2001. If you filed your 2001 calendar year return before June 1, 2002, and did not claim the new special depreciation allowance for a qualified car, you can claim it by filing an amended return on Form 1040X, by April 15, 2003. At the top of the Form 1040X, print "Filed pursuant to Revenue Procedure 2002-33." If you are an employee, attach Form 2106, If you are self-employed, attach Form 4562.

Or, you can claim the special depreciation allowance by filing Form 3115, with your 2002 return. For details, see Revenue Procedure 2002 - 33.

Depreciation Deduction

If you use actual car expenses to figure your deduction for a car you own and use in your business, you can claim a depreciation deduction: that is, you can deduct a certain amount each year as a recovery of your cost or other basis in your car. You cannot use the standard mileage rate if you decide to take a depreciation deduction in the year you first place the car in service.

In addition, you may be able to claim the special depreciation allowance for new cars purchased and placed in service in 2002. See *Special Depreciation Allowance* earlier.

You generally need to know the following things about the car you intend to depreciate.

- 1) Your *basis* in the car.
- 2) The date you *place* the car *in service*.
- 3) The *method of depreciation* and recovery period you will use.

Basis. Your basis in a car for figuring depreciation is generally its cost. This includes any amount you borrow or pay in cash, other property, or services.

Generally, you figure depreciation using your basis. However, in some situations (such as use of the straight line method) you will use your adjusted basis (your basis reduced by depreciation allowed or allowable in earlier years). For one of these situations see, *Exception* under *Methods of depreciation*, later.

If you change the use of a car from personal to business, your basis is the lesser of the fair market value or your adjusted basis in the car on the date of conversion. Additional rules concerning basis are discussed later in this chapter under *Unadjusted basis*.

Placed in service. You generally place a car in service when it is available for use in your work or business, in an income-producing activity, or in a personal activity. Depreciation begins when the car is placed in service for use in your work or business or for the production of income.

For purposes of computing depreciation, if you first start using the car only for personal use and later convert it to business use, you place the car in service on the date of conversion.

Car placed in service and disposed of in the same year. If you place a car in service and dispose of it in the same tax year, you cannot claim any depreciation deduction for that car.

Methods of depreciation. Generally, you figure depreciation on cars using the Modified Accelerated Cost Recovery System (MACRS). MACRS is discussed later in this chapter.

Exception. If you used the standard mileage rate in the first year of business use and change to the actual expenses method in a later year, you cannot depreciate your car under the MACRS rules. You must use straight line depreciation over the estimated remaining useful life of the car.

To figure depreciation under the straight line method, you must reduce your basis in the car (but not below zero) by a set rate per mile for all miles for which you used the standard mileage rate. The rate per mile varies depending on the year(s) you used the standard mileage rate. For the rate(s) to use, see *Depreciation adjustment* when you used the standard mileage rate under *Disposition of a Car*, later.

This reduction of basis is in addition to those basis adjustments described later under *Unadjusted basis*. You must use your adjusted basis in your car to figure your depreciation deduction. For additional information on the straight line method of depreciation, see Publication 946. **More-than-50%-use test.** Generally, you must use your car more than 50% for qualified business use (defined next) during the year to use MACRS. You must meet this more-than-50%-use test each year of the recovery period (6 years under MACRS) for your car.

If your business use is 50% or less, you must use the straight line method to depreciate your car. This is explained later under *Car Used 50% or Less for Business.*

Qualified business use. A qualified business use is any use in your trade or business. It does not include use for the production of income (investment use). However, you do combine your business and investment use to compute your depreciation deduction for the tax year.

Use of your car by another person. Do not treat any use of your car by another person as use in your trade or business unless that use meets one of the following three conditions.

- 1) It is directly connected with your business.
- It is properly reported by you as income to the other person (and, if you have to, you withhold tax on the income).
- It results in a payment of fair market rent. This includes any payment to you for the use of your car.

Business use changes. If you used your car more than 50% in qualified business use in the year you placed it in service, but 50% or less in a later year (including the year of disposition), you have to change to the straight line method of depreciation. See *Qualified business use 50%* or less in a later year under Car Used 50% or Less for Business, later.



Property does not cease to be used more than 50% in qualified business use by reason of a transfer at death.

Use for more than one purpose. If you use your car for more than one purpose during the tax year, you must allocate the use to the various purposes. You do this on the basis of mileage. Figure the percentage of qualified business use by dividing the number of miles you drive your car for business purposes during the year by the total number of miles you drive the car during the year for any purpose.

Change from personal to business use. If you change the use of a car from 100% personal use to business use during the tax year, you may not have mileage records for the time before the change to business use. In this case, you figure the percentage of business use for the year as follows.

- Determine the percentage of business use for the period following the change. Do this by dividing business miles by total miles driven during that period.
- Multiply the percentage in (1) by a fraction. The numerator (top number) is the number of months the car is used for business and the denominator (bottom number) is 12.

Example. You use a car only for personal purposes during the first 6 months of the year. During the last 6 months of the year, you drive the car a total of 15,000 miles of which 12,000 miles are for business. This gives you a business use percentage of 80% ($12,000 \div 15,000$)

for that period. Your business use for the year is 40% (80% \times $^{6\!/}_{12}).$

Limits. The amount you can claim for section 179 and depreciation deductions may be limited. The maximum amount you can claim depends on the year in which you placed your car in service. You have to reduce the maximum amount if you did not use the car exclusively for business. See *Depreciation Limits*, later.

Unadjusted basis. You use your unadjusted basis (often referred to as your basis or your basis for depreciation) to figure your depreciation using the MACRS depreciation chart, explained later under *Modified Accelerated Cost Recovery System (MACRS).* Your unadjusted basis for figuring depreciation is your original basis increased or decreased by certain amounts.

To figure your unadjusted basis, begin with your car's original basis, which generally is its cost. Cost includes sales taxes, destination charges, and dealer preparation. Increase your basis by any substantial improvements you make to your car, such as adding air conditioning or a new engine. Decrease your basis by any deductible casualty loss, section 179 deduction, special depreciation allowance, diesel fuel tax credit, gas guzzler tax, clean-fuel vehicle deduction, and qualified electric vehicle credit. See Publication 535 for more information on the clean-fuel vehicle deduction and the qualified electric vehicle credit.

If your business use later falls to 50% or less, you may have to recapture (include in your income) any excess depreciation. See Car Used 50% or Less for Business, later, for more information.

If you acquired the car by gift or inheritance, see Publication 551, *Basis of Assets,* for information on your basis in the car.

Improvements. A major improvement to a car is treated as a new item of 5-year recovery property. It is treated as placed in service in the year the improvement is made. It does not matter how old the car is when the improvement is added. Follow the same steps for depreciating the improvement as you would for depreciating the original cost of the car. However, you must treat the improvement and the car as a whole when applying the limits on the depreciation deductions. Your car's depreciation deduction for the year (plus any section 179 deduction, special depreciation allowance, and depreciation on any improvements) cannot be more than the depreciation limit that applies for that year. See Depreciation Limits, later.

Effect of trade-in on basis. When you trade an old car for a new one, your original basis in the new car is generally your adjusted basis in the old car plus any additional payment you make.

Traded car used only for business. If you trade in a car that you used only in your business for another car that will be used only in your business, your original basis in the new car is your adjusted basis in the old car, plus any additional amount you pay for the new car.

Example 1. Paul trades in a car that has an adjusted basis of \$3,000 for a new car. In addition, he pays cash of \$17,000 for the new car. His original basis of the new car is \$20,000 (his \$3,000 adjusted basis in the old car plus the

\$17,000 cash paid). Paul's unadjusted basis would be the same unless he claims the section 179 deduction, special depreciation allowance, or has other increases or decreases to his original basis.

Example 2. In July 1999, Marcia purchased a car for \$26,000 and placed it in service for 100% use in her business. She did not claim a section 179 deduction. Marcia's unadjusted basis for the car was \$26,000. For 1999 through 2001, Marcia figured her depreciation deduction using the MACRS depreciation chart for those years.

In September 2002, Marcia traded that car in and paid \$14,200 cash for a new car to be used 100% in her business. Marcia is allowed one-half of the MACRS depreciation amount figured for 2002 for her old car. (See *Disposition of a Car*, later.) Marcia does not claim either the special depreciation allowance or the section 179 deduction.

Marcia figures her basis in the new car as follows.

Cost of old car Less: Total depreciation allowed from 1999 through 2002	\$26,000
	<u> </u>
Adjusted basis of old car and basis of part of new car that must be depreciated over the remaining recovery period using the same depreciation method	<u>\$13,492</u>
Additional basis (cash paid) for new car that is treated as newly purchased MACRS property	+ 14,200
Total basis of new car	\$27,692

Traded car used partly in business. If you trade in a car that you used partly in your business for a new car that you will use in your business, you must make a "trade-in" adjustment for the personal use of the old car. This adjustment has the effect of reducing your basis in your old car, but not below zero, for purposes of figuring your depreciation deduction for the new car. (This adjustment is not used, however, when you determine the gain or loss on the later disposition of the new car. See Publication 544, *Sales and other Dispositions of Assets*, for information on how to report the disposition of your car.)

To figure the unadjusted basis of your new car for depreciation, first add to your adjusted basis in the old car any additional amount you pay for the new car. Then subtract from that total the excess, if any, of:

- The total of the amounts that would have been allowable as depreciation during the tax years before the trade if 100% of the use of the car had been business and investment use, over
- 2) The total of the amounts actually allowable as depreciation during those years.

For information about figuring depreciation, see *Modified Accelerated Cost Recovery System (MACRS)*, which follows *Example 2*, later.

Example 1. In March, Mark traded his 1998 van (placed in service in 1998) for a new 2002 model. He used the old van 75% for business and he used the new van 75% for business in 2002. Mark claimed actual expenses (including \$8,494 depreciation expense) for the business

use of the old van since 1998. He did not claim a section 179 deduction for the old or the new van.

Mark paid \$12,800 for the 1998 van in June 1998. He paid an additional \$9,800 when he acquired the 2002 van. Mark was allowed ½ of the depreciation deduction amount (which is included in the \$8,494 depreciation expense total) for his old van for 2002, the year of disposition, as explained later under *Disposition of a Car*. Mark does not claim the special depreciation allowance.

Mark figures the unadjusted basis for depreciating his new van as shown next.

Cost of old van	\$12,800
Less: Total depreciation allowed on the	
business cost of old van, \$9,600	
(\$12,800 × 75%), from 1998-2002	- 8,494
Adjusted basis of old van before	\$ 4,306
trade-in adjustment	

Trade-in adjustment:

Depreciation at 100% business us			
$2002 - (\$12,800 \times .1152) \times \frac{1}{2}$	\$	737	
(Limit: \$1,775)			
$2001 - 12,800 \times .1152$		1,475)
(Limit: \$1,775)			
$2000 - 12,800 \times .192$		2,458	8
(Limit: \$2,950)			
$1999 - 12,800 \times .32$		4,096	5
(Limit: \$5,000)			
1998—12,800 × .20		2,560)
(Limit: \$3,160)			-
Total	\$1	1,326	6
Less: Actual depreciation			
allowed	_	8,494	1
Excess of 100% over actual	\$	2,832	2
Less: Lesser of Excess amount (\$	2.8	32)	
or Adjusted basis of old van	, -	- /	
(\$4,306)			- 2,832
(+ 1,000)			
Unadjusted Basis of part of new van			
that must be depreciated over	the		
remaining recovery period usir	ng		
the same depreciation method	-		\$1,474
Additional basis (cash paid) for new van			

that is treated as newly purchased MACRS property \$9,800

Example 2. Rob paid \$15,000 for a new car that he placed in service in 1999. He used it partly for business in 1999 (9,000 business miles of 15,000 total miles), 2000 (12,000 business miles of 16,000 total miles), and 2001 (14,400 miles of 18,000 total miles). He used the standard mileage rate in those years to claim the business use of his car. (See Depreciation adjustment when you used the standard mileage rate under Disposition of a Car, later.)

On January 2, 2002, Rob traded in this car and paid an additional \$6,000 for his new car. Rob figures the unadjusted basis for his new car as shown next.

\$15,000
<u>- 4,920</u>
\$10,080

Trade-in adjustment:

Depreciation at 100% business	use:
2001—18,000 mi. × .15	\$2,700
2000—16,000 mi. × .14	2,240
1999—15,000 mi. × .12	1,800
Total	\$6,740
Less: Actual depreciation	
allowed	- 4,920

Excess of 100% over actual \$1,820	
Less: Lesser of Excess amount (\$1,820) <i>or</i> Adjusted basis of old car (\$10,080)	<u>– 1,820</u>
Unadjusted basis of part of new car that must be depreciated over the remaining recovery period using the same depreciation method	\$8,260
Additional basis (cash paid) for new car that is treated as newly purchased MACRS property	\$6,000

Modified Accelerated Cost Recovery System (MACRS). The Modified Accelerated Cost Recovery System (MACRS) is the name given to the tax rules for getting back (recovering) through depreciation deductions the cost of property used in a trade or business or to produce income.

The maximum amount you can deduct is limited, depending on the year you placed your car in service. See *Depreciation Limits*, later.

Recovery period. Under MACRS, cars are classified as 5-year property. You actually depreciate the cost of a car, truck, or van over a period of 6 calendar years. This is because your car is generally treated as placed in service in the middle of the year and you claim depreciation for one-half of both the first year and the sixth year.

Depreciation deduction for certain Indian reservation property. Shorter recovery periods are provided under MACRS for qualified Indian reservation property placed in service on Indian reservations after 1993 and before 2005. The recovery period that applies for a business-use car is 3 years instead of 5 years. However, the depreciation limits, discussed later, will still apply.

For more information on the qualifications for this shorter recovery period and the percentages to use in figuring the depreciation deduction, see chapter 4 of Publication 946.

Depreciation methods. You can use one of the following three methods to depreciate your car.

- The 200% declining balance method (200% DB) over a 5-year recovery period that switches to the straight line method when that method provides an equal or greater deduction.
- The 150% declining balance method (150% DB) over a 5-year recovery period that switches to the straight line method when that method provides an equal or greater deduction.
- The straight line method (SL) over a 5-year recovery period.

If you use Table 3 (discussed later under MACRS depreciation chart) to determine your depreciation rate for 2002, you do not need to determine in what year using the straight line method provides an equal or greater deduction. This is because the chart has the switch to the straight line method built into its rates.

Before choosing a method, you may wish to consider the following facts.

- 1) Using the straight line method provides equal yearly deductions throughout the recovery period.
- 2) Using the declining balance methods provides greater deductions during the earlier recovery years with the deductions generally getting smaller each year.

MACRS depreciation chart. A 2002 MACRS Depreciation Chart and instructions are included in this chapter as Table 3. Using this table will make it easy for you to figure the 2002 depreciation deduction for your car. A similar chart appears in the Instructions for Form 2106.



You may have to use the tables in Publication 946 instead of using this MACRS Depreciation Chart.

You must use the Depreciation Tables in Publication 946 rather than the 2002 MACRS Depreciation Chart in this publication if any one of the following three conditions applies to you.

- 1) You file your return on a fiscal year basis.
- 2) You file your return for a short tax year (less than 12 months).
- 3) During the year, all of the following conditions apply.
 - a) You placed some property in service from January through September.
 - b) You placed some property in service from October through December.
 - c) Your basis in the property you placed in service from October through December (excluding nonresidential real property, residential rental property, and property placed in service and disposed of in the same year) was more than 40% of your total bases in all property you placed in service during the year.

Depreciation in future years. If you use the percentages from the chart, you generally must continue to use them for the entire recovery period of your car. However, you cannot continue to use the chart if your basis in your car is adjusted because of a casualty. In that case, for the year of the adjustment and the remaining recovery period, figure the depreciation without the chart using your adjusted basis in the car at the end of the year of the adjustment and over the remaining recovery period. See Figuring the Deduction Without Using the Tables in chapter 4 of Publication 946.



In future years, do not use the chart in this edition of the publication. Instead, use the chart in the publication or the form instructions for those future years.

Disposition of car during recovery period. If you dispose of the car before the end of the recovery period, you are generally allowed a half year of depreciation in the year of disposition unless you purchased the car during the last guarter of a year. See Depreciation deduction for the year of disposition under Disposition of a Car, later, for information on how to figure the depreciation allowed in the year of disposition.

How to use the 2002 chart. To figure your depreciation deduction for 2002, find the per-

centage in the column of the chart based on the date that you first placed the car in service and the depreciation method that you are using. Multiply the unadjusted basis of your car (defined earlier) by that percentage to determine the amount of your depreciation deduction. If you prefer to figure your depreciation deduction without the help of the chart, see Publication 946.



Your deduction cannot be more than the maximum depreciation limit for cars. See Depreciation Limits, later.

Example. Phil bought a used truck in February 2001 to use exclusively in his landscape business. He paid \$6,200 for the truck with no trade-in. Phil did not claim any section 179 deduction, and he chose to use the 200% DB method to get the largest depreciation deduction in the early years.

Phil used the MACRS depreciation chart in 2001 to find his percentage. The unadjusted basis of his truck equals its cost because Phil used it exclusively for business. He multiplied the unadjusted basis of his truck, \$6,200, by the percentage that applied, 20%, to figure his 2001 depreciation deduction of \$1,240.

In 2002, Phil used the truck for personal purposes when he repaired his father's cabin. His records show that the business use of his truck was 90% in 2002. Phil used Table 3 to find his percentage. Reading down the first column for the date placed in service and across to the 200% DB column, he locates his percentage, 32%. He multiplies the unadjusted basis of his truck, \$5,580 (\$6,200 cost × 90% business use), by 32% to figure his 2002 depreciation deduction of \$1,786.

Depreciation Limits

There are limits on the amount you can deduct for depreciation of your car. The section 179 deduction is treated as depreciation for purposes of the limits. The maximum amount you can deduct each year depends on the year you place the car in service. These limits are shown in the following tables.

Maximum **Depreciation Deduction** for Cars

Date Placed In Service	1st Year	2nd Year	3rd Year	4th & Later Years
2002	\$7,660 ¹	\$4,900	\$2,950	\$1,775
9/11/2001- 12/31/2001	7,660 ¹	4,900	2,950	1,775
1/01/2001 – 9/10/2001	3,060	4,900	2,950	1,775
2000	3,060	4,900	2,950	1,775
1999	3,060	5,000	2,950	1,775
1998	3,160	5,000	2,950	1,775
1997	3,160	5,000	3,050	1,775
1995–1996	3,060	4,900	2,950	1,775
¹ If the special depreciation allowance does not apply				

or you make the election not to claim the special depreciation allowance, the first year limit is \$3,060.

Exceptions for clean-fuel cars. There are two exceptions to the depreciation limits for cars. They are effective after August 5, 1997, for

cars that run on clean fuel. Clean-fuel cars are discussed in chapter 12 of Publication 535. The exceptions follow.

- 1) Amounts you pay for retrofit parts and components to modify a car to run on clean fuel are not subject to the depreciation limit on cars. Only the cost of the car before modification is subject to the limit.
- 2) If you place a car in service after August 5, 1997, that was produced to run on electricity, your depreciation limit is increased. The amounts are shown in the following tables.

Maximum Depreciation Deduction For Electric Cars Placed in Service After August 5, 1997

Date Placed In Service	1st Year	2nd Year	3rd Year	4th & Later Years
2002	\$22,980 ¹	\$14,700	\$8,750	\$5,325
9/11/2001- 12/31/2001	23,080 ¹	14,800	8,850	5,325
1/01/2001- 9/10/2001	9,280	14,800	8,850	5,325
2000-2001	9,280	14,800	8,850	5,325
1999	9,280	14,900	8,950	5,325
1998	9,380	15,000	8,950	5,425
1997	9,480	15,100	9,050	5,425

¹ If the special depreciation allowance does not apply or you make the election not to claim the special depreciation allowance, the first year limit is \$9,280 for 2001 and \$9,180 for 2002.



The examples throughout this chapter illustrate gas-fueled cars.

Car used less than full year. The depreciation limits are not reduced if you use a car for less than a full year. This means that you do not reduce the limit when you either place a car in service or dispose of a car during the year. However, the depreciation limits are reduced if you do not use the car exclusively for business and investment purposes. See Reduction for personal use, later.

Example. Marie purchased a car in June 2002 for \$18,000 to use exclusively in her business. She does not claim the section 179 deduction, but she does claim the special depreciation allowance, and she chooses the 200% DB method of depreciation.

Marie figures her special depreciation allowance of \$5,400 (18,000 × 30%).

Marie's MACRS depreciation (using the rate from Table 3) is \$2,520 ((\$18,000 - \$5,400) \times 20%) for a total depreciation deduction of \$7,920 (\$2,520 + \$5,400). However, the maximum amount she can deduct for depreciation is \$7,660. (See Deductions in years after the recovery period, later.)

Reduction for personal use. The depreciation limits are reduced based on your percentage of personal use. If you use a car less than 100% in your business or work, you must determine the depreciation deduction limit by multiplying the limit amount by the percentage of business and investment use during the tax year.

(Use to Figure Depreciation for 2002.)

If you claim actual expenses for your car, use the chart below to find the depreciation method and percentage to use for your 2002 return. If your car was placed in service before 1987, see the depreciation chart in the Form 2106 instructions.

First, using the left column, find the date you first placed the car in service. Then select the depreciation method and percentage from column (a), (b), or (c) following the rules explained in this chapter.

For cars placed in service before 2002, you must use the same method you used on last year's return unless a decline in your business use requires you to change to the straight line method. (See *Car Used 50% or Less for Business.*)

Multiply the unadjusted basis of your car by your business use percentage. Multiply the result by the percentage you found in the chart to find the amount of your depreciation deduction for 2002. (Also see *Depreciation Limits*.)

If you placed your car in service after September of any year and you placed other business property in service during the same year, you may have to use the Jan. 1—Sept. 30 percentage instead of the Oct. 1—Dec. 31 percentage for your car.

To find out if this applies to you, determine: 1) the basis of all business property you placed in service after September of that year and 2) the basis of all business property you placed in service during that entire year. If the basis of the property placed in service after September is not more than 40% of the basis of all property (certain property is excluded) placed in service for the entire year, use the percentage for Jan. 1—Sept. 30 for figuring depreciation for your car. See *Which Convention Applies*? in chapter 4 of Publication 946 for more details.

Example. You buy machinery (basis of \$22,000) in May 2002 and a new van (basis of \$14,000) in October 2002, both used 100% in your business. You use the percentage for Jan. 1—Sept. 30, 2002, to figure the depreciation for your van. This is because the \$14,000 basis of the property (van) placed in service after September is not more than 40% of the basis of all property placed in service during the year ($40\% \times ($22,000 + 14,000) = $14,400$).

	(a)	(b)	(c)
Date Placed In Service	200% Declining Balance (200% DB) ¹	150% Declining Balancing (150% DB) ¹	Straight Line (SL)
Oct. 1 — Dec. 31, 2002	200 DB 5.0%	150 DB 3.75%	SL 2.5%
Jan. 1 — Sept. 30, 2002	200 DB 20.0	150 DB 15.0	SL 10.0
Oct. 1 — Dec. 31, 2001 ²	200 DB 38.0	150 DB 28.88	SL 20.0
Jan. 1 — Sept. 30, 2001	200 DB 32.0	150 DB 25.5	SL 20.0
Oct. 1 — Dec. 31, 2000	200 DB 22.8	150 DB 20.21	SL 20.0
Jan. 1 — Sept. 30, 2000	200 DB 19.2	150 DB 17.85	SL 20.0
Oct. 1 — Dec. 31, 1999	200 DB 13.68	150 DB 16.4	SL 20.0
Jan. 1 — Sept. 30, 1999	200 DB 11.52	150 DB 16.66	SL 20.0
Oct. 1 — Dec. 31, 1998	200 DB 10.94	150 DB 16.41	SL 20.0
Jan. 1 — Sept. 30, 1998	200 DB 11.52	150 DB 16.66	SL 20.0
Oct. 1 — Dec. 31, 1997	200 DB 9.58	150 DB 14.35	SL 17.5
Jan. 1 — Sept. 30, 1997	200 DB 5.76	150 DB 8.33	SL 10.0
Prior to 1997 ³			

 $^{1}\mbox{You}$ can use this column only if the business use of your car is more than 50%.

²If you made the election under Notice 2001-70 to use the higher percentage rate for vehicles placed in service January 1 through September 30, 2001, use the percentage rate shown for vehicles placed in service January 1 through September 30, 2001.

³If your car was subject to the maximum limits for depreciation and you have unrecovered basis in the car, you can continue to claim depreciation. See Deductions in years after the recovery period under Depreciation Limits.

Example. In June 2002, Karl, an outside dental supply salesman, purchased a new car for \$25,400 to make sales calls in a territory that extends 200 miles around his home base. He uses his car 85% for his business. Karl does not claim the section 179 deduction but, he does claim the special depreciation allowance, and he chooses the 200% DB method to figure his depreciation deduction.

In 2002, Karl figures his special depreciation allowance of $(25,400 \times 85\%) \times 30\%$. Karl then figures his MACRS deduction by first figuring his unadjusted basis of 15,113 (($25,400 \times 85\%$) – 6,447), and then multiplying it by the MACRS rate from *Table 3* to get 3,023 ($15,113 \times 20\%$). Karl's total depreciation for 2002 is 9,500 (6,477 + 3,023). However, Karl's deduction is limited to 6,511. This

is the depreciation limit (\$7,660) multiplied by the business use percentage (85%).

Karl continues to use his car 85% for business. Depreciation in the next four years continues to be subject to deduction limits. Karl figures his depreciation limits for those years as follows.

Year	Limit x Business Use	Depreciation
2003	\$ 4,900 × 85%	\$ 4,165
2004	$2,950 \times 85\%$	2,508
2005, 2006	1,775 × 85%	1,509

In 2007, using the rate from *Table 3,* Karl's MACRS deduction is \$871 ($$15,113 \times 5.76\%$). Since that amount is less than the depreciation limit of \$1,509 ($$1,775 \times 85\%$), Karl's depreciation deduction for 2007 is \$871.

If Karl continues to use his car for business after 2007, he can continue to claim a depreciation deduction for his unrecovered basis. However, he cannot deduct more than \$1,775 multiplied by his business use percentage. See *Deductions in years after the recovery period,* later.

Section 179 deduction. The section 179 deduction is treated as a depreciation deduction. If you place a car in service in 2002, use it only for business, and choose the section 179 deduction, the combined section 179 and depreciation deduction for that car for 2002 is limited to \$7,660 (\$3,060 if you elect not to claim the special depreciation allowance for the car or the car is not qualified property).

Example. On September 4, 2002, Jack bought a used car for \$10,000 and placed it in service. He used it 80% for his business and he chooses to take a section 179 deduction for the car.

Before applying the limit, Jack figures his maximum section 179 deduction to be \$8,000. This is the cost of his qualifying property (up to the maximum \$24,000 amount) multiplied by his business use ($\$10,000 \times 80\%$).

Jack then figures that his section 179 deduction for 2002 is limited to \$2,448 (80% of \$3,060). He then has an unadjusted basis of 55,552 (($10,000 \times 80\%$) – \$2,448) for determining his depreciation deduction. Since he has already reached the maximum limit for 2002, Jack will use the unadjusted basis to figure his depreciation deduction for 2003.

Deductions in years after the recovery period. If the depreciation limits apply to your car, you may have unrecovered basis in your car at the end of the recovery period. If you continue to use your car for business, you can deduct that unrecovered basis after the recovery period ends.

Unrecovered basis. This is your cost or other basis in the car reduced by any clean-fuel vehicle deduction, electric vehicle credit, and depreciation and section 179 deductions that would have been allowable if you had used the car 100% for business and investment use.

The recovery period. For 5-year property, your recovery period is 6 calendar years. A part year's depreciation is allowed in the first calendar year, a full year's depreciation is allowed in each of the next 4 calendar years, and a part year's depreciation is allowed in the 6th calendar year.

Under MACRS, your recovery period is the same whether you use declining balance or straight line depreciation. You determine your unrecovered basis in the 7th year after you placed the car in service.

How to treat unrecovered basis. If you continue to use your car for business after the recovery period, you can claim a depreciation deduction in each succeeding tax year until you recover your full basis in the car. The maximum amount you can deduct each year is determined by the date you placed the car in service and your business-use percentage. For example, no deduction is allowed for a year you use your car 100% for personal purposes.

Example. In May 1996, Bob bought and placed in service a car that he used exclusively in his business. The car cost \$28,600. Bob did not claim a section 179 deduction for the car. He continued to use the car 100% in his business throughout the recovery period (1996 through 2001). For those years, Bob used *Table 3* and the *Maximum Depreciation Deduction for Cars* table (as explained earlier) to compute his depreciation deductions as shown in the following table.

Year	MACRS	MACRS Amount	Maximum Deduction	Deprec. Allowed
1996	20.00	\$5,720	\$3,060	\$ 3,060
1997	32.00	9,152	4,900	4,900
1998	19.20	5,491	2,950	2,950
1999	11.52	3,295	1,775	1,775
2000	11.52	3,295	1,775	1,775
2001	5.76	1,647	1,775	1,647
Total			\$16,235	\$16,107

Page 22 Chapter 4 Transportation

At the end of 2001, Bob had an unrecovered basis in the car of \$12,493. This was the \$28,600 original basis of his car less the \$16,107 depreciation deductions allowed during the recovery period.

Bob continued to use the car 100% for business in 2002. He can claim a depreciation deduction of \$1,775 (the maximum allowed for each subsequent year) for the year. If he continues to use the car 100% for business in 2003 and later years, Bob can deduct the lesser of \$1,775 or his remaining unrecovered basis in each of those years until his deductions total the \$10,718 unrecovered basis (\$12,493 – \$1,775 claimed in 2002).

If Bob's business use of the car was less than 100% during any year, his depreciation deduction would be less than the maximum amount allowable for that year. However, in determining his unrecovered basis in the car, he would still reduce his original basis by the maximum amount allowable. Bob's unrecovered basis at the beginning of 2002 would be \$12,365 (\$28,600 - \$16,235) in this example. This is true even if his actual depreciation deduction for any year was less than the maximum amount shown.

Car Used 50% or Less for Business

If you use your car 50% or less for qualified business use (defined earlier under *Depreciation Deduction*) either in the year the car is placed in service or in a later year, special rules apply. The rules that apply in these two situations are explained in the following paragraphs. (For this purpose, "car" was defined earlier under *Actual Car Expenses.*)

Qualified business use 50% or less in year placed in service. If you use your car 50% or less for qualified business use (defined earlier under *Depreciation Deduction.*) in the year the car is placed in service, the following three special rules apply.

- 1) You cannot take the section 179 deduction.
- 2) You cannot take the special depreciation allowance.
- 3) You must figure depreciation using the straight line method over a 5-year recovery period. You must continue to use the straight line method even if your percentage of business use increases to more than 50% in a later year.

Instead of making the computation yourself, you can use column (c) of *Table 3* to find the percentage to use.

Example. On May 22, 2002, Dan bought a car for \$15,000. He used it 40% for his consulting business. Because he did not use the car more than 50% for business, Dan cannot take any section 179 deduction or the special depreciation allowance and he must use the straight line method over a 5-year recovery period to recover the cost of his car.

Dan deducts \$600 in 2002. This is the lesser of:

1) \$600 ((\$15,000 cost × 40% business use) × 10% recovery percentage (from column (c), *Table 3*)), or

2) \$1,224 (\$3,060 maximum limit × 40% business use).

Qualified business use 50% or less in a later year. If you use your car more than 50% in qualified business use in the tax year it is placed in service but the business use drops to 50% or less in a later year, you can no longer use an accelerated depreciation method for that car.

For the year the business use drops to 50% or less and all later years in the recovery period, you must use the straight line depreciation method over a 5-year recovery period. In addition, for the year your business use drops to 50% or less, you must recapture (include in your gross income) any excess depreciation (discussed later). You also increase the adjusted basis of your car by the same amount.

Example. In June 1999, you purchased a car for exclusive use in your business. You met the more-than-50%-use test for the first 3 years of the recovery period (1999 through 2001) but failed to meet it in the fourth year (2002). You determine your depreciation for 2002 using 20% (from column (c) of *Table 3*). You also will have to determine and include in your gross income any excess depreciation, discussed next.

Excess depreciation. You must include any excess depreciation in your gross income and add it to your car's adjusted basis for the first tax year in which you do not use the car more than 50% in qualified business use. Use **Form 4797**, *Sales of Business Property*, to figure and report the excess depreciation in your gross income.

Excess depreciation is:

- The amount of the depreciation deductions allowable for the car (including any section 179 deduction claimed and any special depreciation allowance claimed) for tax years in which you used the car more than 50% in gualified business use, minus
- 2) The amount of the depreciation deductions that would have been allowable for those years if you *had not* used the car more than 50% in qualified business use for the year you placed it in service. This means the amount of depreciation figured using the straight line method.

Example. On June 25, 1999, you bought a car for \$11,000 and placed it in service. You did not claim the section 179 deduction. You used the car exclusively in qualified business use for 1999, 2000, and 2001. For those years, you used the appropriate *MACRS Depreciation Chart* to figure depreciation deductions totaling \$7,832 (\$2,200 for 1999, \$3,520 for 2000, and \$2,112 for 2001) under the 200% DB method.

During 2002, you used the car 50% for business and 50% for personal purposes. Since you did not meet the more-than-50%-use test, you must include in gross income for 2002 your excess depreciation determined as follows.

Total depreciation claimed: (MACRS 200% DB method)	\$7,832
Minus total depreciation allowable:	
(Straight line method)	
1999—10% of \$11,000 \$1,100)
2000—20% of \$11,000 2,200)
2001—20% of \$11,000 2,200	5,500
Excess depreciation	\$2,332

In 2002, using Form 4797, you figure and report the \$2,332 excess depreciation you must

include in your gross income. Your adjusted basis in the car is also increased by \$2,332. Your 2002 depreciation deduction is \$1,100 (\$11,000 (unadjusted basis) \times 50% (business use percentage) \times 20% (from column (c) of *Table* 3 on the line for Jan. 1— Sept. 30, 1999)).

Leasing a Car

If you lease a car that you use in your business, you can use the standard mileage rate or actual expenses to figure your deductible car expense. This section explains how to figure actual expenses for a leased car.

Deductible payments. You can deduct the part of each lease payment that is for the use of the car in your business. You cannot deduct any part of a lease payment that is for personal use of the car, such as commuting.

You must spread any advance payments over the entire lease period. You cannot deduct any payments you make to buy a car, even if the payments are called lease payments.

If you lease a car for 30 days or more, you may have to reduce your lease payment deduction by an "inclusion amount."

Inclusion Amounts

If you lease a car that you use in your business for a lease term of 30 days or more, you may have to include an inclusion amount in your income for each tax year you lease the car. To do this, you do not add an amount to income. Instead, you reduce your deduction for your lease payment. (This reduction has an effect similar to the limit on the depreciation deduction you would have on the car if you owned it.)

The inclusion amount is a percentage of part of the fair market value of the leased car multiplied by the percentage of business and investment use of the car for the tax year. It is prorated for the number of days of the lease term in the tax year.

The inclusion amount applies to each tax year that you lease the car if the fair market value (defined next) of the car when the lease began was more than the amounts shown in the following table.

Year Lease Began	Fair Market Value*
1999-2002	\$ 15,500
1997-1998	15,800
1995-1996	15,500
1994	14,600
1993	14,300
1992	13,700
1991	13,400
1987-1990	12,800
*These amounts are highe	er for electric cars.

Fair market value. Fair market value is the price at which the property would change hands between a buyer and a seller, neither having to buy or sell, and both having reasonable knowledge of all the necessary facts. Sales of similar property around the same date may be helpful in figuring the fair market value of the property.

Figure the fair market value on the first day of the lease term. If the capitalized cost of a car is specified in the lease agreement, use that amount as the fair market value.

Figuring the inclusion amount. Inclusion amounts are listed in *Appendix A* and, for electric cars leased after August 5, 1997, in *Appendix B*. If the fair market value of the car is

\$100,000 or less, use the appropriate appendix (depending on the year you first placed the car in service) to determine the inclusion amount. If the fair market value is more than \$100,000, see the Revenue Procedure(s) identified in the footnote of the appendices for the inclusion amount. Revenue Procedures are available at most IRS offices and many local libraries.

For each tax year during which you lease the car for business, determine your inclusion amount by following these three steps.

- Locate the appendix that applies to you. To find the inclusion amount, do the following.
 - a) Find the line that includes the fair market value of the car on the first day of the lease term.
 - b) Go across the line to the column for the tax year in which the car is used under the lease to find the dollar amount. For the *last* tax year of the lease, use the dollar amount for the *preceding* year.
- Prorate the dollar amount from (1)(b) for the number of days of the lease term included in the tax year.
- Multiply the prorated amount from (2) by the percentage of business and investment use for the tax year. This is your inclusion amount.

Example. On January 17, 2001, you leased a car for 3 years and placed it in service for use in your business. The car had a fair market value of \$32,250 on the first day of the lease term. You use the car 75% for business and 25% for personal purposes during each year of the lease. Assuming you continue to use the car 75% for business, you use *Appendix* A-5 to arrive at the following inclusion amounts for each year of the lease:

Tax	Dollar	Proration	Business	Inclusion
year	amount		use	amount
2001	\$140	349/365	75%	\$100
2002	308	365/365	75%	231
2003	456	365/365	75%	342
2004	456	16/366	75%	15

For each year of the lease that you deduct lease payments, you must reduce your deduction by the inclusion amount computed for that year.

Leased car changed from business to personal use. If you lease a car for business use and, in a later year, change it to personal use, follow the rules explained earlier under *Figuring the inclusion amount*. For the tax year in which you stop using the car for business, use the dollar amount for the previous tax year. Prorate the dollar amount for the number of days in the lease term that fall within the tax year.

Example. On August 16, 2001, Will leased an electric car with a fair market value of \$58,600 for 3 years. He used the car exclusively in his own data processing business. On November 5, 2002, Will closed his business and went to work for a company where he is not required to use a car for business. Using *Appendix B*-5, Will computed his inclusion amount for 2001 and 2002 as shown in the following table and reduced his deductions for lease payments by those amounts.

Tax	Dollar	Proration	Business	Inclusion
year	amount		<u>use</u>	amount
2001	\$99	138/365	100%	\$ 37
2002	218	309/365	100%	185

Leased car changed from personal to business use. If you lease a car for personal use and, in a later year, change it to business use, you must determine the car's fair market value on the date of conversion. Then figure the inclusion amount using the rules explained earlier under *Figuring the inclusion amount*. Use the fair market value on the date of conversion.

Example. In March 2000, Janice leased a car for 4 years for personal use. On June 1, 2002, she started working as a self-employed advertising consultant and started using the leased car for business purposes. Her records show that her business use for June 1 through December 31 was 60%. To figure her inclusion amount for 2002, Janice obtained an appraisal from an independent car leasing company that showed the fair market value of her 2000 car on June 1, 2002, was \$18,650. Using *Appendix* A-6, Janice computed her inclusion amount for 2002 as shown in the following table.

Tax	Dollar		Business	Inclusion
year	amount	Proration	use	amount
2002	\$ 16	214/365	60%	\$6

Reporting inclusion amounts. For information on reporting inclusion amounts, employees should see *Car rentals* under *Completing Forms* 2106 and 2106–*EZ* in chapter 6. Sole proprietors should see the instructions for Schedule C (Form 1040) and farmers should see the instructions for Schedule F (Form 1040).

Disposition of a Car

If you dispose of your car, you may have a taxable gain or a deductible loss. The portion of any gain that is due to depreciation (including any section 179 or clean-fuel vehicle deduction) that you claimed on the car will be treated as ordinary income. However, you may not have to recognize a gain or loss if you dispose of the car because of a casualty, theft, or trade-in.

This section gives some general information about dispositions of cars. For information on how to report the disposition of your car, see Publication 544.

Casualty or theft. For a casualty or theft, a gain results when you receive insurance or other reimbursement that is more than your adjusted basis in your car. If you then spend all of the proceeds to acquire replacement property (a new car or repairs to the old car) within a specified period of time, you do not recognize any gain. Your basis in the replacement property is its cost minus any gain that is not recognized. See Publication 547 for more information.

Trade-in. When you trade in an old car for a new one, the transaction is considered a like-kind exchange. Generally, no gain or loss is recognized. (For exceptions, see chapter 1 of Publication 544.) In a trade-in situation, your basis in the new property is generally your adjusted basis in the old property plus any additional amount you pay. (See *Unadjusted basis*, earlier.)

Depreciation adjustment when you used the standard mileage rate. If you used the standard mileage rate for the business use of your car, depreciation was included in that rate. The rate of depreciation that was allowed in the standard mileage rate is shown in the chart that follows. You must reduce your basis in your car (but not below zero) by the amount of this depreciation.



These rates do not apply for any year in which the actual expenses method was used.

Year(s)	Depreciation Rate per Mile
2001 - 2002	\$.15
2000	.14
1994 - 1999	.12
1992 - 1993	.111/2
1989 - 1991	.11
1988	.101/2
1987	.10
1986	.09
1983 - 1985	.08
1982	.071/2
1980 – 1981	.07

For tax years after 1989, the depreciation rates apply to all business miles. For tax years before 1990, the depreciation rates apply to the first 15,000 miles.

Example. In 1997, you bought a car for exclusive use in your business. The car cost \$14,000. From 1997 through 2002, you used the standard mileage rate to figure your car expense deduction. You drove your car 14,100 miles in 1997, 16,300 miles in 1998, 15,600 miles in 2009, 16,700 miles in 2000, 15,100 miles in 2001, and 14,900 miles in 2002. Your depreciation is figured as follows.

Year	Miles x Rate	Depreciation
1997	14,100 × .12	\$ 1,692
1998	16,300 × .12	1,956
1999	15,600 × .12	1,872
2000	$16,700 \times .14$	2,338
2001	$15,100 \times .15$	2,265
2002	$14,900 \times .15$	2,235
Total de	epreciation	\$12,358

At the end of 2002, your adjusted basis in the car is 1,642 (14,000 - 12,358).

Depreciation deduction for the year of disposition. If you deduct actual car expenses and you dispose of your car before the end of its recovery period, you are allowed a reduced depreciation deduction for the year of disposition.

To figure the reduced depreciation deduction for a car disposed of in 2002, first determine the depreciation deduction for the full year using *Table 3.*

If you used a *Date Placed in Service* line for *Jan.* 1—*Sept.* 30, you can deduct one-half of the depreciation amount figured for the full year. Figure your depreciation deduction for the full year using the rules explained in this chapter and deduct 50% of that amount with your other actual car expenses.

If you used a *Date Placed in Service* line for *Oct.* 1—*Dec.* 31, you can deduct a percentage of the depreciation amount figured for the full year. The percentage you use is determined by the month you disposed of the car. Figure your depreciation deduction for the full year using the rules explained in this chapter and multiply the

result by the percentage from the following table for the month that you disposed of the car.

Month	Percentage
Jan., Feb., March	37.5% 62.5%

Do not use this table if you are a fiscal year filer. See Sale or Other Disposition Before the Recovery Period Ends in chapter 4 of Publication 946.



Recordkeeping

If you deduct travel, entertainment, gift, or transportation expenses, you must be able to prove (substantiate) certain elements of expense. This chapter discusses the records you need to keep to prove these expenses.

If you keep timely and accurate records, you will have support to show the IRS if your tax return is ever examined. You will also have proof of expenses that your employer may require if you are reimbursed under an accountable plan. These plans are discussed in chapter 6 under *Reimbursements*.

How To Prove Expenses

Table 4 is a summary of records you need to prove each expense discussed in this publication. You must be able to prove the elements listed across the top portion of the chart. You prove them by having the information and receipts (where needed) for the expenses listed in the first column.



You cannot deduct amounts that you approximate or estimate.

You should keep adequate records to prove your expenses or have sufficient evidence that will support your own statement. You must generally prepare a written record for it to be considered adequate. This is because written evidence is more reliable than oral evidence alone. However, if you prepare a record in a computer memory device with the aid of a logging program, it is considered an adequate record.

What Are Adequate Records?

You should keep the proof you need in an account book, diary, statement of expense, or similar record. You should also keep documentary evidence that, together with your record, will support each element of an expense.

Documentary evidence. You generally must have documentary evidence, such as receipts, canceled checks, or bills, to support your expenses.

Exception. Documentary evidence is not needed if any of the following conditions apply.

- You have meals or lodging expenses while traveling away from home for which you account to your employer under an accountable plan, and you use a per diem allowance method that includes meals and/or lodging. (Accountable plans and per diem allowances are discussed in chapter 6.)
- 2) Your expense, other than lodging, is less than \$75.
- 3) You have a transportation expense for which a receipt is not readily available.

Adequate evidence. Documentary evidence ordinarily will be considered adequate if it shows the amount, date, place, and essential character of the expense.

For example, a hotel receipt is enough to support expenses for business travel if it has all of the following information.

- 1) The name and location of the hotel.
- 2) The dates you stayed there.
- 3) Separate amounts for charges such as lodging, meals, and telephone calls.

A restaurant receipt is enough to prove an expense for a business meal if it has all of the following information.

- 1) The name and location of the restaurant.
- 2) The number of people served.
- 3) The date and amount of the expense.

If a charge is made for items other than food and beverages, the receipt must show that this is the case.

Canceled check. A canceled check, together with a bill from the payee, ordinarily establishes the cost. However, a canceled check by itself does not prove a business expense without other evidence to show that it was for a business purpose.

Duplicate information. You do not have to record information in your account book or other record that duplicates information shown on a receipt as long as your records and receipts complement each other in an orderly manner.

You do not have to record amounts your employer pays directly for any ticket or other travel item. However, if you charge these items to your employer, through a credit card or otherwise, you must keep a record of the amounts you spend.

Timely-kept records. You should record the elements of an expense or of a business use at or near the time of the expense or use and support it with sufficient documentary evidence. A timely-kept record has more value than a statement prepared later when generally there is a lack of accurate recall.

You do not need to write down the elements of every expense on the day of the expense. If you maintain a log on a weekly basis that ac-

Table 4. How To Prove Certain Business Expenses

IF you have expenses	THEN you mu	ist keep records	that show details of	the following elements.			
for:	Amount	Time	Place or Description	Business Purpose and Business Relationship			
Travel	Cost of each separate expense for travel, lodging, and meals. Incidental expenses may be totaled in reasonable categories such as taxis, daily meals for traveler, etc.	Dates you left and returned for each trip and number of days spent on business.	Destination or area of your travel (name of city, town, or other designation).	Purpose: Business purpose for the expense or the business benefit gained or expected to be gained. <u>Relationship:</u> N/A			
Entertainment	Cost of each separate expense. Incidental expenses such as taxis, telephones, etc., may be totaled on a daily basis.	Date of entertainment. (Also see <i>Business</i> <i>Purpose.</i>)	Name and address or location of place of entertainment. Type of entertainment if not otherwise apparent. (Also see <i>Business</i> <i>Purpose</i> .)	Purpose: Business purpose for the expense or the business benefit gained or expected to be gained. For entertainment, the nature of the business discussion or activity. If the entertainment was directly before or after a business discussion: the date, place, nature, and duration of the business discussion,			
Gifts	Cost of the gift.	Date of the gift.	Description of the gift.	and duration of the business discussion, and the identities of the persons who tool part in both the business discussion and t entertainment activity.			
				Relationship: Occupations or other information (such as names, titles, or other designations) about the recipients that shows their business relationship to you. For entertainment, you must also prove that you or your employee was present if the entertainment was a business meal.			
Transportation	Cost of each separate expense. For car expenses, the cost of the car and any improvements, the date you started using it for business, the mileage for each business use, and the total miles for the year.	Date of the expense. For car expenses, the date of the use of the car.	Your business destination.	Purpose: Business purpose for the expense. Relationship: N/A			

counts for use during the week, the log is considered a timely-kept record.

If you give your employer, client, or customer an expense account statement, it can also be considered a timely-kept record. This is true if you copy it from your account book, diary, statement of expense, or similar record.

Proving business purpose. You must generally provide a written statement of the business purpose of an expense. However, the degree of proof varies according to the circumstances in each case. If the business purpose of an expense is clear from the surrounding circumstances, then you do not need to give a written explanation.

Example. If you are a sales representative who calls on customers on an established sales route, you do not have to give a written explanation of the business purpose for traveling that route. You can satisfy the requirements by recording the length of the delivery route once, the date of each trip at or near the time of the trips, and the total miles you drove the car during the tax year. You could also establish the date of each trip with a receipt, record of delivery, or other documentary evidence.

Confidential information. You do not need to put confidential information relating to an element of a deductible expense (such as the place, business purpose, or business relation-

ship) in your account book, diary, or other record. However, you do have to record the information elsewhere at or near the time of the expense and have it available to fully prove that element of the expense.

What If I Have Incomplete Records?

If you do not have complete records to prove an element of an expense, then you must prove the element with:

- Your own written or oral statement containing specific information about the element, and
- 2) Other supporting evidence that is sufficient to establish the element.

If the element is the description of a gift, or the cost, time, place, or date of an expense, the supporting evidence must be either direct evidence or documentary evidence. Direct evidence can be written statements, or the oral testimony of your guests or other witnesses setting forth detailed information about the element. Documentary evidence can be receipts, paid bills, or similar evidence.

If the element is either the business relationship of your guests or the business purpose of the amount spent, the supporting evidence can be circumstantial, rather than direct. For example, the nature of your work, such as making deliveries, provides circumstantial evidence of the use of your car for business purposes. Invoices of deliveries establish when you used the car for business.

Sampling. You can keep an adequate record for parts of a tax year and use that record to prove the amount of business or investment use for the entire year. You must demonstrate by other evidence that the periods for which an adequate record is kept are representative of the use throughout the tax year.

Example. You use your car to visit the offices of clients, meet with suppliers and other subcontractors, and pick up and deliver items to clients. There is no other business use of the car, but you and your family use the car for personal purposes. You keep adequate records during the first week of each month that show that 75% of the use of the car is for business. Invoices and bills show that your business use continues at the same rate during the later weeks of each month. Your weekly records are representative of the use of the car each month and are sufficient evidence to support the percentage of business use for the year.

Exceptional circumstances. You can satisfy the substantiation requirements with other evidence if, because of the nature of the situation in

which an expense is made, you cannot get a receipt. This applies if **all** the following are true.

- 1) You were unable to obtain evidence for an element of the expense or use that completely satisfies the requirements explained earlier under *What Are Adequate Records*.
- 2) You are unable to obtain evidence for an element that completely satisfies the two rules listed earlier under *What if I Have Incomplete Records.*
- 3) You have presented other evidence for the element that is the best proof possible under the circumstances.

Destroyed records. If you cannot produce a receipt because of reasons beyond your control, you can prove a deduction by reconstructing your records or expenses. Reasons beyond your control include fire, flood, and other casualty.

Separating and Combining Expenses

This section explains when expenses must be kept separate and when expenses can be combined.

Separating expenses. Each separate payment is generally considered a separate expense. For example, if you entertain a customer or client at dinner and then go to the theater, the dinner expense and the cost of the theater tickets are two separate expenses. You must record them separately in your records.

Season or series tickets. If you buy season or series tickets for business use, you must treat each ticket in the series as a separate item. To determine the cost of individual tickets, divide the total cost (but not more than face value) by the number of games or performances in the series. You must keep records to show whether you use each ticket as a gift or entertainment. Also, you must be able to prove the cost of nonluxury box seat tickets if you rent a skybox or other private luxury box for more than one event. See Entertainment tickets in chapter 2.

Combining items. You can make one daily entry in your record for reasonable categories of expenses. Examples are taxi fares, telephone calls, or other incidental travel costs. Meals should be in a separate category. You can include tips for meal-related services with the costs of the meals.

Expenses of a similar nature occurring during the course of a single event are considered a single expense. For example, if during entertainment at a cocktail lounge, you pay separately for each serving of refreshments, the total expense for the refreshments is treated as a single expense.

Car expenses. You can account for several uses of your car that can be considered part of a single use, such as a round trip or uninterrupted business use, with a single record. Minimal personal use, such as a stop for lunch on the way between two business stops, is not an interruption of business use.

Example. You make deliveries at several different locations on a route that begins and ends at your employer's business premises and that includes a stop at the business premises

between two deliveries. You can account for these using a single record of miles driven.

Gift expenses. You do not always have to record the name of each recipient of a gift. A general listing will be enough if it is evident that you are not trying to avoid the \$25 annual limit on the amount you can deduct for gifts to any one person. For example, if you buy a large number of tickets to local high school basketball games and give one or two tickets to each of many customers, it is usually enough to record a general description of the recipients.

Allocating total cost. If you can prove the total cost of travel or entertainment but you cannot prove how much it cost for each person who participated in the event, you may have to allocate the total cost among you and your guests on a pro rata basis. To do so, you must establish the number of persons who participated in the event.

An allocation would be needed, for example, if you did not have a business relationship with all of your guests. See *Allocating between business and nonbusiness* in chapter 2.

If your return is examined. If your return is examined, you may have to provide additional information to the IRS. This information could be needed to clarify or to establish the accuracy or reliability of information contained in your records, statements, testimony, or documentary evidence before a deduction is allowed.

How Long To Keep Records and Receipts

You must keep records as long as they may be needed for the administration of any provision of the Internal Revenue Code. Generally, this means you must keep records that support your deduction (or an item of income) for 3 years from the date you file the income tax return on which the deduction is claimed. A return filed early is considered filed on the due date. For a more complete explanation of how long to keep records, get Publication 583, *Starting a Business and Keeping Records*.

You must keep records of the business use of your car for each year of the recovery period. See More-than-50%-use test in chapter 4 under Depreciation Deduction.

Reimbursed for expenses. Employees who give their records and documentation to their employers and are reimbursed for their expenses generally do not have to keep copies of this information. However, you may have to prove your expenses if any of the following conditions apply.

- You claim deductions for expenses that are more than reimbursements.
- 2) Your expenses are reimbursed under a nonaccountable plan.
- Your employer does not use adequate accounting procedures to verify expense accounts.
- 4) You are related to your employer as defined under *Standard Meal Allowance* in chapter 1.

Reimbursements, adequate accounting, and nonaccountable plans are discussed in chapter 6.

Examples of Records

Examples of records that show the information you need to keep for different types of expenses are included in this publication as *Table 6* and *Table 7*. They are part of the illustrated examples shown at the end of chapter 6.

6.

How To Report

This chapter explains where and how to report the expenses discussed in this publication. It discusses reimbursements and how to treat them under accountable and nonaccountable plans. It also explains rules for independent contractors and clients, fee-basis officials, certain performing artists, and certain disabled employees. The chapter ends with illustrations of how to report travel, entertainment, gift, and car expenses on Forms 2106 and 2106-EZ.

Where To Report

This section provides general information on where to report the expenses discussed in this publication.

Self-employed. You must report your income and expenses on Schedule C or C-EZ (Form 1040) if you are a sole proprietor, or on Schedule F (Form 1040) if you are a farmer. You do not use Form 2106 or 2106–EZ.

If you claim car or truck expenses, you must provide certain information on the use of your vehicle. You provide this information on Schedule C, Schedule C–EZ, or Form 4562.

If you file Schedule C:

- 1) Report your travel expenses, except meals, on line 24a,
- Report your meals (actual cost or standard meal allowance) and entertainment on line 24b (The 50% limit is figured on line 24c.),
- 3) Report your gift expenses and transportation expenses, other than car expenses, on line 27, and
- Report your car expenses on line 10. Complete Part IV of the form unless you have to file Form 4562 for depreciation or amortization.

If you file Schedule C-EZ, report the total of all business expenses on line 2. You can only include 50% of your meals and entertainment in that total. If you include car expenses, you must also complete Part III of the form.

- If you file Schedule F:
- Report your car expenses on line 12. Attach Form 4562 and provide information on the use of your car in Part V of Form 4562.
- Report all other business expenses discussed in this publication on line 34. You can only include 50% of your meals and entertainment on that line.

See your forms instructions for more information on how to complete your tax return.

Both self-employed and an employee. If you are both self-employed and an employee, you must keep separate records for each business activity. Report your business expenses for self-employment on Schedule C, C-EZ, or F (Form 1040), as discussed earlier. Report your business expenses for your work as an employee on Form 2106 or 2106-EZ, as discussed next.

Employees. If you are an employee, you generally must complete Form 2106 to deduct your travel, transportation, and entertainment expenses. However, you can use the shorter Form 2106-EZ instead of Form 2106 if you meet all 3 of the following conditions.

- 1) You are an employee deducting expenses attributable to your job.
- You were not reimbursed by your em-2) ployer for your expenses (amounts included in box 1 of your Form W-2 are not considered reimbursements).
- 3) If you claim car expenses, you use the standard mileage rate.

For more information on how to report your expenses on Forms 2106 and 2106-EZ, see Completing Forms 2106 and 2106-EZ, later.

Gifts. If you did not receive any reimbursements (or the reimbursements were all included in box 1 of your Form W-2), the only business expense you are claiming is for gifts, and the Special Rules discussed later do not apply to you, do not complete Form 2106 or 2106-EZ. Instead, claim the amount of your deductible gifts directly on line 20 of Schedule A (Form 1040).

Statutory employees. If you received a Form W-2 and the "Statutory employee" box in box 13 was checked, report your income and expenses related to that income on Schedule C or C-EZ (Form 1040). Do not complete Form 2106 or 2106-EZ.

Statutory employees include full-time life insurance salespersons, certain agent or commission drivers, traveling salespersons, and certain homeworkers.



If you are entitled to a reimbursement from your employer but you do not claim it, you cannot claim a deduction for the expenses to which that unclaimed reimbursement applies.

Reimbursement for personal expenses. If your employer reimburses you for nondeductible personal expenses, such as for vacation trips, your employer must report the reimbursement as wage income in box 1 of your Form W-2. You cannot deduct personal expenses.

Income-producing property. If you have travel or transportation expenses related to income-producing property, report your deductible expenses on the form appropriate for that activity.

For example, if you have rental real estate income and expenses, report your expenses on Schedule E, Supplemental Income and Loss. See Publication 527, Residential Rental Property, for more information on the rental of real estate. If you have deductible investment-related transportation expenses, report them on line 22 of Schedule A (Form 1040).

Vehicle Provided by Your Employer

If your employer provides you with a car, you may be able to deduct the actual expenses of operating that car for business purposes. The amount you can deduct depends on the amount that your employer included in your income and the business and personal miles you drove during the year. You cannot use the standard mileage rate.

Value reported on Form W-2. Your employer can figure and report either the actual value of your personal use of the car or the value of the car as if you used it only for personal purposes (100% income inclusion). Your employer must separately state the amount if 100% of the annual lease value was included in your income. If you are unsure of the amount included in your Form W-2, ask your employer.

Full value included in your income. You can deduct the value of the business use of an employer-provided car if your employer reported 100% of the value of the car in your income. On your 2002 Form W-2, the amount of the value will be included in box 1, Wages, tips, other compensation, and box 12.

To claim your expenses, complete Part II, Sections A and C, of Form 2106. Enter your actual expenses on line 23 of Section C and include the entire value of the employer-provided car on line 25. Complete the rest of the form.

Less than full value included in your income. If less than the full annual lease value of the car was included on your Form W-2, this means that your Form W-2 only includes the value of your personal use of the car. Do not enter this value on your Form 2106; it is not deductible.

If you paid any actual costs (that your employer did not provide or reimburse you for) to operate the car, you can deduct the business portion of those costs. Examples of costs that you may have are gas, oil, and repairs. Complete Part II, Sections A and C, of Form 2106. Enter your actual costs on line 23 of Section C and leave line 25 blank. Complete the rest of the form.

Reimbursements

This section explains what to do when you receive an advance or are reimbursed for any of the employee business expenses discussed in this publication.

If you received an advance, allowance, or reimbursement for your expenses, how you report this amount and your expenses depends on whether the reimbursement was paid to you under an accountable plan or a nonaccountable plan.

This section explains the two types of plans, how per diem and car allowances simplify proving the amount of your expenses, and the tax treatment of your reimbursements and expenses. It also covers rules for independent contractors.

No reimbursement. You are not reimbursed or given an allowance for your expenses if you are paid a salary or commission with the understanding that you will pay your own expenses. In this situation, you have no reimbursement or allowance arrangement, and you do not have to read this section on reimbursements. Instead, see Completing Forms 2106 and 2106-EZ, later, for information on completing your tax return.

Reimbursement, allowance, or advance. A reimbursement or other expense allowance arrangement is a system or plan that an employer uses to pay, substantiate, and recover the expenses, advances, reimbursements, and amounts charged to the employer for employee business expenses. Arrangements include per diem and car allowances.

A per diem allowance is a fixed amount of daily reimbursement your employer gives you for your lodging, meals, and incidental expenses when you are away from home on business. (The term "incidental expenses" is defined in chapter 1 under Standard Meal Allowance.) A car allowance is an amount your employer gives you for the business use of your car.

Your employer should tell you what method of reimbursement is used and what records you must provide.

Employers. If you are an employer and you reimburse employee business expenses, how you treat this reimbursement on your employee's Form W-2 depends in part on whether you have an accountable plan. Reimbursements treated as paid under an accountable plan, as explained next, are not reported as pay. Reimbursements treated as paid under nonaccountable plans, as explained later, are reported as pay. See Publication 15, Circular E, Employer's Tax Guide, for information on employee pay.

Accountable Plans

To be an accountable plan, your employer's reimbursement or allowance arrangement must include all three of the following rules.

- 1) Your expenses must have a business connection — that is, you must have paid or incurred deductible expenses while performing services as an employee of your employer.
- 2) You must adequately account to your employer for these expenses within a reasonable period of time.
- 3) You must return any excess reimbursement or allowance within a reasonable period of time.

"Adequate accounting" and "returning excess reimbursements" are discussed later.

An excess reimbursement or allowance is any amount you are paid that is more than the business-related expenses that you adequately accounted for to your employer.

The definition of *reasonable period of time* depends on the facts and circumstances of your situation. However, regardless of the facts and circumstances of your situation, actions that take place within the times specified in the following list will be treated as taking place within a reasonable period of time.

- 1) You receive an advance within 30 days of the time you have an expense.
- 2) You adequately account for your expenses within 60 days after they were paid or incurred.

- 3) You return any excess reimbursement within 120 days after the expense was paid or incurred.
- 4) You are given a periodic statement (at least quarterly) that asks you to either return or adequately account for outstanding advances and you comply within 120 days of the statement.

Employee meets accountable plan rules. If

you meet the three rules for accountable plans. your employer should not include any reimbursements in your income in box 1 of your Form W-2. If your expenses equal your reimbursement, you do not complete Form 2106. You have no deduction since your expenses and reimbursement are equal.



If your employer included reimbursements in box 1 of your Form W-2 and vou meet all three rules for accountable plans, ask your employer for a corrected Form W-2.

Accountable plan rules not met. Even though you are reimbursed under an accountable plan, some of your expenses may not meet all three rules. Those expenses that fail to meet all three rules for accountable plans are treated as having been reimbursed under a nonaccountable plan (discussed later).

Reimbursement of nondeductible expenses. You may be reimbursed under your employer's accountable plan for expenses related to that employer's business, some of which are deductible as employee business expenses and some of which are not deductible. The reimbursements you receive for the nondeductible expenses do not meet rule (1) for accountable plans, and they are treated as paid under a nonaccountable plan.

Example. Your employer's plan reimburses you for travel expenses while away from home on business and also for meals when you work late at the office, even though you are not away from home. The part of the arrangement that reimburses you for the nondeductible meals when you work late at the office is treated as paid under a nonaccountable plan.



The employer makes the decision whether to reimburse employees under an accountable plan or a nonac-

countable plan. If you are an employee who receives payments under a nonaccountable plan, you cannot convert these amounts to payments under an accountable plan by voluntarily accounting to your employer for the expenses and voluntarily returning excess reimbursements to the employer.

Adequate Accounting

One of the three rules for an accountable plan is that you must adequately account to your employer for your expenses. You adequately account by giving your employer a statement of expense, an account book, a diary, or a similar record in which you entered each expense at or near the time you had it, along with documentary evidence (such as receipts) of your travel, mileage, and other employee business expenses. (See Table 4 in chapter 5 for details you need to

enter in your record and documents you need to prove certain expenses.)

You must account for all amounts you received from your employer during the year as advances, reimbursements, or allowances. This includes amounts you charged to your employer by credit card or other method. You must give your employer the same type of records and supporting information that you would have to give to the IRS if the IRS guestioned a deduction on your return. You must pay back the amount of any reimbursement or other expense allowance for which you do not adequately account or that is more than the amount for which you accounted.

Per Diem and Car Allowances

If your employer reimburses you for your expenses using a per diem or a car allowance, you can generally use the allowance as proof for the amount of your expenses. A per diem or car allowance satisfies the adequate accounting requirements for the amount of your expenses only if all four of the following conditions apply.

- 1) Your employer reasonably limits payments of your expenses to those that are ordinary and necessary in the conduct of the trade or business.
- 2) The allowance is similar in form to and not more than the federal rate (defined later).
- 3) You prove the time (dates), place, and business purpose of your expenses to your employer (as explained in Table 4) within a reasonable period of time.
- 4) You are not related to your employer (as defined under Standard Meal Allowance in chapter 1). If you are related to your employer, you must be able to prove your expenses to the IRS even if you have already adequately accounted to your employer and returned any excess reimbursement.

If the IRS finds that an employer's travel allowance practices are not based on reasonably accurate estimates of travel costs (including recognition of cost differences in different areas for per diem amounts), you will not be considered to have accounted to your employer. In this case, you must be able to prove your expenses to the IRS

The federal rate. The federal rate can be figured using any one of the following methods.

- 1) For per diem amounts:
 - a) The regular federal per diem rate.
 - b) The standard meal allowance.
 - c) The high-low rate.
- 2) For car expenses:
 - a) The standard mileage rate.
 - b) A fixed and variable rate (FAVR).

For per diem amounts, use the rate in TIP effect for the area where you stop for sleep or rest.

Regular federal per diem rate. The regular federal per diem rate is the highest amount that the federal government will pay to its employees for lodging, meals, and incidental expenses (or meals and incidental expenses only) while they are traveling away from home in a particular area. The rates are different for different locations. Your employer should have these rates available. (Employers can get Publication 1542, which gives the rates in the continental United States for the current year.)

The standard meal allowance. The standard meal allowance (discussed in chapter 1) is the federal rate for meals and incidental expenses (M&IE). The rate for most small localities in the United States is \$30. Most major cities and many other localities qualify for higher rates. The rates for all localities within the continental United States are listed in Publication 1542.

You receive an allowance only for meals and incidental expenses when your employer does one of the following.

- 1) Provides you with lodging (furnishes it in kind).
- 2) Reimburses you, based on your receipts, for the actual cost of your lodging.
- 3) Pays the hotel, motel, etc., directly for your lodging.
- 4) Does not have a reasonable belief that you had (or will have) lodging expenses, such as when you stay with friends or relatives or sleep in the cab of your truck.
- 5) Figures the allowance on a basis similar to that used in computing your compensation, such as number of hours worked or miles traveled.

High-low rate. This is a simplified method of computing the federal per diem rate for travel within the continental United States. It eliminates the need to keep a current list of the per diem rate for each city.

Under the high-low method, the per diem amount for travel during January through September of 2002 is \$204 (including \$42 for M&IE) for certain high-cost locations. All other areas have a per diem amount of \$125 (including \$34 for M&IE). (Employers can get Publication 1542 (Revised February 2002), which gives the areas eligible for the \$204 per diem amount under the high-low method for all or part of this period.)

Effective October 1, 2002, the M&IE rate for certain high-cost locations increased to \$45. The M&IE rate for all other locations increased to \$35. Employers can continue to use the lower rates for the remainder of 2002 if those rates and locations are used consistently during October, November, and December for all employees. Employers who did not use the high-low method during the first 9 months of 2002 cannot begin to use it before 2003. See Revenue Procedure 2002-63 for more information.

Prorating the standard meal allowance on partial days of travel. The standard meal allowance is for a full 24-hour day of travel. If you travel for part of a day, such as on the days you depart and return, you must prorate the full-day M&IE rate. This rule also applies if your employer uses the regular federal per diem rate or the high-low rate.

You can use either of the following methods to figure the federal M&IE for that day.

- 1) Method 1:
 - a) For the day you depart, add 3/4 of the standard meal allowance amount for that day.
 - b) For the day you return, add ³/₄ of the standard meal allowance amount for the preceding day.
- 2) Method 2: Prorate the standard meal allowance using any method that you consistently apply and that is in accordance with reasonable business practice. For example, an employer can treat 2 full days of per diem (that includes M&IE) paid for travel away from home from 9 a.m. of one day to 5 p.m. of the next day as being no more than the federal rate. This is true even though a federal employee would be limited to a reimbursement of M&IE for only 1½ days of the federal M&IE rate.

The standard mileage rate. This is a set rate per mile that you can use to compute your deductible car expenses. For 2002, the standard mileage rate is 361/2 cents a mile for all business miles. This rate is adjusted periodically.

Fixed and variable rate (FAVR). This is an allowance your employer may use to reimburse your car expenses. Under this method, your employer pays an allowance that includes a combination of payments covering fixed and variable costs, such as a cents-per-mile rate to cover your variable operating costs (such as gas, oil, etc.) plus a flat amount to cover your fixed costs (such as depreciation (or lease payments), insurance, etc.). If your employer will request the necessary records from you.

Reporting your expenses with a per diem or car allowance. If your reimbursement is in the form of an allowance received under an accountable plan, the following two facts affect your reporting.

- 1) The federal rate.
- 2) Whether the allowance or your actual expenses were more than the federal rate.

The following discussions explain where to report your expenses depending upon how the amount of your allowance compares to the federal rate.

Allowance LESS than or EQUAL to the federal rate. If your allowance is less than or equal to the federal rate, the allowance will not be included in box 1 of your Form W-2. You do not need to report the related expenses or the allowance on your return if your expenses are equal to or less than the allowance.

However, if your actual expenses are more than your allowance, you can complete Form 2106 and deduct the excess amount on Schedule A (Form 1040). If you are using actual expenses, you must be able to prove to the IRS the total amount of your expenses and reimbursements for the entire year. If you are using the standard meal allowance or the standard mileage rate, you do not have to prove that amount.

Example 1. In April, Jeremy takes a 2-day business trip to Denver. The federal rate for Denver is \$154 per day. As required by his employer's accountable plan, he accounts for the time (dates), place, and business purpose of

the trip. His employer reimburses him \$154 a day (\$308 total) for living expenses. Jeremy's living expenses in Denver are not more than \$154 a day.

Jeremy's employer does not include any of the reimbursement on his Form W-2 and Jeremy does not deduct the expenses on his return.

Example 2. In June, Matt takes a 2-day business trip to Boston. Matt's employer uses the high-low method to reimburse employees. Since Boston is a high-cost area, Matt is given an advance of \$180 a day (\$360 total) for his lodging, meals, and incidental expenses. Matt's actual expenses totaled \$490.

Since Matt's \$490 of expenses are more than his \$360 advance, he includes the excess expenses when he itemizes his deductions. Matt completes Form 2106 (showing **all** of his expenses and reimbursements). He must also allocate his reimbursement between his meals and other expenses as discussed later under *Completing Forms 2106 and 2106–EZ.*

Example 3. Nicole drives 10,000 miles a year for business. Under her employer's accountable plan, she accounts for the time (dates), place, and business purpose of each trip. Her employer pays her a mileage allowance of 20 cents a mile.

Since Nicole's \$3,650 expenses computed under the standard mileage rate (10,000 miles \times 36½ cents) are more than her \$2,000 reimbursement (10,000 miles \times 20 cents), she itemizes her deductions to claim the excess expenses. Nicole completes Form 2106 (showing **all** of her expenses and reimbursements) and enters \$1,650 (\$3,650 – \$2,000) as an itemized deduction.

Allowance MORE than the federal rate. If your allowance is more than the federal rate, your employer must include the allowance amount up to the federal rate in box 12 of your Form W-2. This amount is not taxable. However, the excess allowance will be included in box 1 of your Form W-2. You must report this part of your allowance as if it were wage income.

If your actual expenses are less than or equal to the federal rate, you do not complete Form 2106 or claim any of your expenses on your return.

However, if your actual expenses are more than the federal rate, you can complete Form 2106 and deduct those excess expenses. You must report on Form 2106 your reimbursements up to the federal rate (as shown in box 12 of your Form W-2) and all your expenses. You should be able to prove these amounts to the IRS.

Example 1. Laura lives and works in Austin. Her employer sent her to Albuquerque for 2 days on business. Laura's employer paid the hotel directly for her lodging and reimbursed Laura \$40 a day (\$80 total) for meals and incidental expenses. Laura's actual meal expenses were not more than the federal rate for Albuquerque, which is \$38 per day.

Her employer included the \$4 that was more than the federal rate $((\$40 - \$38) \times 2)$ in box 1 of Laura's Form W-2. Her employer shows \$76 (\$38 a day $\times 2$) in box 12 of her Form W-2. This amount is not included in Laura's income. Laura does not have to complete Form 2106; however, she must include the \$4 in her gross income as wages (by reporting the total amount shown in box 1 of her Form W-2).

Example 2. Joe also lives in Austin and works for the same employer as Laura. In May the employer sent Joe to San Diego for 4 days and paid the hotel directly for Joe's hotel bill. The employer reimbursed Joe \$50 a day for his meals and incidental expenses. The federal rate for San Diego is \$46 a day.

Joe can prove that his actual meal expenses totaled \$290. His employer's accountable plan will not pay more than \$50 a day for travel to San Diego, so Joe does not give his employer the records that prove that he actually spent \$290. However, he does account for the time, place, and business purpose of the trip. This is Joe's only business trip this year.

Joe was reimbursed \$200 (50×4 days), which is \$16 more than the federal rate of \$184 (46×4 days). The employer includes the \$16 as income on Joe's Form W-2 in box 1. The employer also enters \$184 in box 12 of Joe's Form W-2.

Joe completes Form 2106 to figure his deductible expenses. He enters the total of his actual expenses for the year (\$290) on Form 2106. He also enters the reimbursements that were not included in his income (\$184). His total deductible expense, before the 50% limit, is \$106. After he figures the 50% limit on his unreimbursed meals and entertainment, he will include the balance, \$53, as an itemized deduction.

Example 3. Debbie drives 10,000 miles for business. Under her employer's accountable plan, she gets reimbursed 38 cents a mile, which is $1^{1/2}$ cents a mile more than the standard mileage rate.

Debbie's employer must include the reimbursement amount up to the standard mileage rate, \$3,650 (10,000 miles \times 36¹/₂ cents), in box 12 of her Form W–2. That amount is not taxable. Her employer must also include \$150 (10,000 miles \times 1¹/₂ cents) in box 1 of her Form W–2. This is the reimbursement that is more than the standard mileage rate.

If Debbie's expenses are equal to or less than the standard mileage rate, she would not complete Form 2106. If her expenses are more than the standard mileage rate, she would complete Form 2106 and report her total expenses and reimbursement (shown in box 12 of her Form W-2). She would then claim the excess expenses as an itemized deduction.

Returning Excess Reimbursements

Under an accountable plan, you are required to return any excess reimbursement or other expense allowances for your business expenses to the person paying the reimbursement or allowance. *Excess reimbursement* means any amount for which you did not adequately account within a reasonable period of time. For example, if you received a travel advance and you did not spend all the money on business-related expenses, or you do not have proof of all your expenses, you have an excess reimbursement.

"Adequate accounting" and "reasonable period of time" were discussed earlier in this chapter.

Travel advance. You receive a travel advance if your employer provides you with an expense allowance before you actually have the expense, and the allowance is reasonably ex-

Table 5. Reporting Travel, Entertainment, Gift, and Car Expenses and Reimbursements

IF the type of reimbursement (or other expense allowance) arrangement is under:	THEN the employer reports on Form W-2:	AND the employee reports on Form 2106: *
An accountable plan with:		
Actual expense reimbursement: Adequate accounting made and excess returned	No amount.	No amount.
Actual expense reimbursement: Adequate accounting and return of excess both required <u>but</u> excess not returned	The excess amount as wages in box 1.	No amount.
Per diem or mileage allowance up to the federal rate: Adequate accounting made <u>and</u> excess returned	No amount.	All expenses and reimbursements only if excess expenses are claimed. Otherwise, form is not filed.
Per diem or mileage allowance up to the federal rate: Adequate accounting and return of excess both required <u>but</u> excess not returned	The excess amount as wages in box 1. The amount up to the federal rate is reported only in box 12—it is not reported in box 1.	No amount.
Per diem or mileage allowance exceeds the federal rate: Adequate accounting up to the federal rate only <u>and</u> excess not returned	The excess amount as wages in box 1. The amount up to the federal rate is reported only in box 12—it is not reported in box 1.	All expenses (and reimbursements reported on Form W-2, box 12) only if expenses in excess of the federal rate are claimed. Otherwise, form is not filed.
A nonaccountable plan with:		
Either adequate accounting or return of excess, or both, not required by plan	The entire amount as wages in box 1.	All expenses.
No reimbursement plan:	The entire amount as wages in box 1.	All expenses.

* You may be able to use Form 2106-EZ. See Completing Forms 2106 and 2106-EZ in chapter 6.

pected to be no more than your expense. Under an accountable plan, you are required to adequately account to your employer for this advance and to return any excess within a reasonable period of time.

If you do not adequately account for or do not return any excess advance within a reasonable period of time, the amount you do not account for or return will be treated as having been paid under a nonaccountable plan (discussed later).

Unproved amounts. If you do not prove that you actually traveled on each day for which you received a per diem or car allowance (proving the elements described in *Table 4*), you must return this unproved amount of the travel advance within a reasonable period of time. If you do not do this, the unproved amount will be considered paid under a nonaccountable plan (discussed later).

Per diem allowance MORE than federal rate. If your employer's accountable plan pays you an allowance that is higher than the federal rate, you do not have to return the difference between the two rates for the period you can prove business-related travel expenses. However, the difference will be reported as wages on

your Form W-2. This excess amount is considered paid under a nonaccountable plan (discussed later).

Example. Your employer sends you on a 5-day business trip to Phoenix and gives you a \$225 ($$45 \times 5$ days) advance to cover your meals and incidental expenses. The federal per diem for meals and incidental expenses for Phoenix is \$42. Your trip lasts only 3 days. Under your employer's accountable plan, you must return the \$90 ($$45 \times 2$ days) advance for the 2 days you did not travel. You do not have to return the \$9 difference between the allowance you received and the federal rate for Phoenix ((\$45 - \$42) \times 3 days). However, the \$9 will be reported on your Form W-2 as wages.

Nonaccountable Plans

A nonaccountable plan is a reimbursement or expense allowance arrangement that does not meet one or more of the three rules listed earlier under *Accountable Plans*.

In addition, even if your employer has an accountable plan, the following payments will be

treated as being paid under a nonaccountable plan:

- 1) Excess reimbursements you fail to return to your employer, and
- Reimbursement of nondeductible expenses related to your employer's business. See *Reimbursement of nondeductible expenses,* earlier, under *Accountable Plans.*

An arrangement that repays you for business expenses by reducing the amount reported as your wages, salary, or other pay will be treated as a nonaccountable plan. This is because you are entitled to receive the full amount of your pay whether or not you have any business expenses.

If you are not sure if the reimbursement or expense allowance arrangement is an accountable or nonaccountable plan, ask your employer.

Reporting your expenses under a nonaccountable plan. Your employer will combine the amount of any reimbursement or other expense allowance paid to you under a nonaccountable plan with your wages, salary, or other pay. Your employer will report the total in box 1 of your Form W-2.

You must complete Form 2106 or 2106–EZ and itemize your deductions to deduct your expenses for travel, transportation, meals, or entertainment. Your meal and entertainment expenses will be subject to the 50% limit discussed in chapter 2. Also, your total expenses will be subject to the 2%-of-adjusted-gross-income limit that applies to most miscellaneous itemized deductions.

Example 1. Kim's employer gives her \$500 a month (\$6,000 total for the year) for her business expenses. Kim does not have to provide any proof of her expenses to her employer, and Kim can keep any funds that she does not spend.

Kim is being reimbursed under a nonaccountable plan. Her employer will include the \$6,000 on Kim's Form W-2 as if it were wages. If Kim wants to deduct her business expenses, she must complete Form 2106 or 2106-EZ and itemize her deductions.

Example 2. Kevin is paid \$2,000 a month by his employer. On days that he travels away from home on business, his employer designates \$50 a day of his salary as paid to reimburse his travel expenses. Because his employer would pay Kevin his monthly salary whether or not he was traveling away from home, the arrangement is a nonaccountable plan. No part of the \$50 a day designated by his employer is treated as paid under an accountable plan.

Rules for Independent Contractors and Clients

This section provides rules for independent contractors who incur expenses on behalf of a client or customer. The rules cover the reporting and substantiation of certain expenses discussed in this publication, and they affect both independent contractors and their clients or customers.

You are considered an independent contractor if you are self-employed and you perform services for a customer or client.

Accounting to Your Client

If you received a reimbursement or an allowance for travel, entertainment, or gift expenses that you incurred on behalf of a client, you should provide an adequate accounting of these expenses to your client. If you do not account to your client for these expenses, you must include any reimbursements or allowances in income. You must keep adequate records of these expenses whether or not you account to your client for these expenses.

If you do not separately account for and seek reimbursement for meals and entertainment in connection with providing services for a client, you are subject to the 50% limit on those expenses. See 50% Limit in chapter 2.

Adequate accounting. As a self-employed person, you adequately account by reporting your actual expenses. You should follow the recordkeeping rules in chapter 5.

How to report. For information on how to report expenses on your tax return, see Self-employed at the beginning of this chapter.

Required Records for Clients or Customers

If you are a client or customer, you generally do not have to keep records to prove the reimbursements or allowances you give, in the course of your business, to an independent contractor for travel or gift expenses incurred on your behalf. However, you must keep records if:

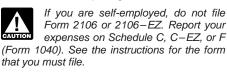
- 1) You reimburse the contractor for entertainment expenses incurred on your behalf, and
- 2) The contractor adequately accounts to you for these expenses.

Contractor adequately accounts. If the contractor adequately accounts to you for entertainment expenses, you (the client or customer) must keep records documenting each element of the expense, as explained in chapter 5. Use your records as proof for a deduction on your tax return. If entertainment expenses are accounted for separately, you are subject to the 50% limit on entertainment. If the contractor adequately accounts to you for reimbursed amounts, you do not have to report the amounts on an information return.

Contractor does not adequately account. If the contractor does not adequately account to you for allowances or reimbursements of entertainment expenses, you do not have to keep records of these items. You are not subject to the 50% limit on entertainment in this case. You can deduct the reimbursements or allowances as payment for services if they are ordinary and necessary business expenses. However, you must file Form 1099-MISC, Miscellaneous Income, to report amounts paid to the independent contractor if the total of the reimbursements and any other fees is \$600 or more during the calendar year.

Completing Forms 2106 and 2106-EZ

This section briefly describes how employees complete Forms 2106 and 2106-EZ. Table 5 explains what the employer reports on Form W-2 and what the employee reports on Form 2106. The instructions for the forms have more information on completing them.



Form 2106-EZ. You may be able to use the shorter Form 2106-EZ to claim your employee business expenses. You can use this form if you meet all 3 of the following conditions.

- 1) You are an employee deducting expenses attributable to your job.
- You were not reimbursed by your em-2) ployer for your expenses (amounts included in box 1 of your Form W-2 are not considered reimbursements).
- 3) If you claim car expenses, you use the standard mileage rate.

Car expenses. If you used a car to perform your job as an employee, you may be able to deduct certain car expenses. These are generally figured in Part II of Form 2106, and then claimed on line 1, Column A, of Part I of Form 2106. Car expenses using the standard mileage rate can also be figured on Form 2106-EZ by completing Part II and line 1 of Part I.

Information on use of cars. If you claim any deduction for the business use of a car, you must answer certain questions and provide information about the use of the car. The information relates to the following items.

- Mileage (total, business, commuting, and other personal mileage).
- Percentage of business use.
- Date placed in service.
- Use of other vehicles.
- After-work use.
- · Whether you have evidence to support the deduction.
- Whether or not the evidence is written.

Employees must complete Section A, Part II, Form 2106, or Part II, Form 2106-EZ, to provide this information.

Standard mileage rate. If you claim a deduction based on the standard mileage rate instead of your actual expenses, you must complete Section B, Part II, Form 2106. The amount on line 22 (Section B) is carried to line 1, Part I, Form 2106. In addition, on line 2, Part I, Form 2106, you can deduct parking fees and tolls that apply to the business use of the car. If you file Form 2106-EZ, complete line 1, Part I, for the standard mileage rate and line 2 for parking fees and tolls. See Standard Mileage Rate in chapter 4 for information on using this rate.

Actual expenses. If you claim a deduction based on actual expenses, you cannot use Form 2106-EZ. You must complete Section C, Part II, Form 2106. In addition, unless you lease your car, you must complete Section D to show your depreciation deduction and any section 179 deduction you can claim.

If you are still using a car that is fully depreciated, continue to complete Section C. Since you have no depreciation deduction, enter zero on line 28. In this case, do not complete Section D.

Car rentals. If you claim car rental expenses on line 24a of Form 2106, you may have to reduce that expense by an inclusion amount as described in chapter 4. If so, you can show your car expenses and any inclusion amount as follows.

- 1) Compute the inclusion amount without taking into account your business use percentage for the tax year.
- 2) Report the inclusion amount from (1) on line 24b, Part II, Form 2106.
- 3) Report on line 24c the net amount of car rental expenses (total car rental expenses minus the inclusion amount computed in (1)).

The net amount of car rental expenses will be adjusted on line 27, Part II, of Form 2106, to reflect the percentage of business use for the tax vear.

Transportation expenses. Show your transportation expenses that did not involve overnight travel on line 2, Column A, of Form 2106 or on line 2, Part I, of Form 2106-EZ. Also include on this line business expenses you have for parking fees and tolls. Do not include expenses of operating your car or expenses of commuting between your home and work.

Employee business expenses other than meals and entertainment. Show your other employee business expenses on lines 3 and 4, Column A. of Form 2106 or on lines 3 and 4 of Form 2106-EZ. Do not include expenses for meals and entertainment on those lines. Line 4 is for expenses such as gifts, educational expenses (tuition and books), office-in-the-home expenses, and trade and professional publications.



If line 4 expenses are the only ones you are claiming, you received no reimbursements (or the reimbursements were all included in box 1 of your Form W-2), and the Special Rules discussed later do not apply to you, do not complete Form 2106 or 2106-EZ. Claim these amounts directly on line 20 of Schedule A (Form 1040). List the type and amount of each expense on the dotted lines and include the total on line 20.

Meal and entertainment expenses. Show the full amount of your expenses for business-related meals and entertainment on line 5, Column B, of Form 2106. Include meals while away from your tax home overnight and other business meals and entertainment. Enter 50% of the line 8, Column B, meal and entertainment expenses on line 9, Column B, of Form 2106

If you file Form 2106-EZ, enter the full amount of your meals and entertainment on the line to the left of line 5 and multiply the total by 50%. Enter the result on line 5.

Hours of service limits. If you are subject to the Department of Transportation's "hours of service" limits (as explained earlier under *Indi*viduals subject to "hours of service" limits in chapter 2), use 65% instead of 50%.

Reimbursements. Enter on line 7 of Form 2106 (You cannot use Form 2106–EZ.) the amounts your employer (or third party) reimbursed you that were **not** reported to you in box 1 of your Form W–2. This includes any amount reported under code **L** in box 12 of Form W–2.

Allocating your reimbursement. If you were reimbursed under an accountable plan and want to deduct excess expenses that were not reimbursed, you may have to allocate your reimbursement. This is necessary when your employer pays your reimbursement in the following manner:

- Pays you a single amount that covers meals and/or entertainment, as well as other business expenses, and
- 2) Does not clearly identify how much is for deductible meals and/or entertainment.

You must allocate that single payment so that you know how much to enter in Column A and Column B of line 7 of Form 2106.

Example. Rob's employer paid him an expense allowance of \$5,000 this year under an accountable plan. The \$5,000 payment consisted of \$2,000 for airfare and \$3,000 for enter-tainment and car expenses. The employer did not clearly show how much of the \$3,000 was for the cost of deductible entertainment. Rob actually spent \$6,500 during the year (\$2,000 for airfare, \$2,000 for entertainment, and \$2,500 for car expenses).

Since the airfare allowance was clearly identified, Rob knows that \$2,000 of the payment goes in Column A, line 7, of Form 2106. To allocate the remaining \$3,000, Rob uses the worksheet from the instructions for Form 2106. His completed worksheet follows.

1.	Enter the total amount of reimbursements your employer gave you that were not reported to you in box 1 of Form	0.000
	W-2	3,000
2.	Enter the total amount of your expenses for the periods	
	covered by this reimbursement	4,500
3.	Of the amount on line 2, enter your total expense for meals	
	and entertainment	2.000
4.	Divide line 3 by line 2. Enter the result as a decimal (rounded to	
	at least three places)	.444
5.	Multiply line 1 by line 4. Enter the result here and in Column	
	B, line 7	1,332
6.	Subtract line 5 from line 1. Enter the result here and in Column	
	A, line 7	1,668

On line 7 of Form 2106, Rob enters 3,668 (2,000 airfare and 1,668 of the 3,000) in Column A and 1,332 (of the 3,000) in Column B.

After you complete the form. After you have completed your Form 2106 or 2106–EZ, follow the directions on that form to deduct your expenses on the appropriate line of your tax return. For most taxpayers, this is line 20 of Schedule A (Form 1040). However, if you are a government official paid on a fee basis, a performing artist, or

a disabled employee with impairment-related work expenses, see *Special Rules*, later.

Limits on employee business expenses. Your employee business expenses may be subject to any of the three limits described next. They are figured in the following order on the specified form.

1. Limit on meals and entertainment. Certain meal and entertainment expenses are subject to a 50% limit. If you are an employee, you figure this limit on line 9 of Form 2106 or line 5 of Form 2106-EZ. (See 50% Limit in chapter 2.)

2. Limit on miscellaneous itemized deductions. If you are an employee, deduct your employee business expenses (as figured on Form 2106 or 2106–EZ) on line 20 of Schedule A (Form 1040). Most miscellaneous itemized deductions, including employee business expenses, are subject to a 2%-ofadjusted-gross-income limit. This limit is figured on line 25 of Schedule A (Form 1040).

3. Limit on total itemized deductions. If your adjusted gross income (line 36 of Form 1040) is more than \$137,300 (\$68,650 if you are married filing separately), the total of certain itemized deductions, including employee business expenses, may be limited. See your form instructions for information on how to figure this limit.

Special Rules

This section discusses special rules that apply only to government officials who are paid on a fee basis, performing artists, and disabled employees with impairment-related work expenses.

Officials Paid on a Fee Basis

Certain fee-basis officials can claim their employee business expenses whether or not they itemize their other deductions on Schedule A (Form 1040).

Fee-basis officials are persons who are employed by a state or local government and who are paid in whole or in part on a fee basis. They can deduct their business expenses in performing services in that job as an adjustment to gross income rather than as a miscellaneous itemized deduction.

If you are a fee-basis official, include your employee business expenses from line 10 of Form 2106 or line 6 of Form 2106–EZ in the total on line 34 of Form 1040. Print "FBO" and the amount of your employee business expenses in the space to the left of line 34 of Form 1040.

Expenses of Certain Performing Artists

If you are a performing artist, you may qualify to deduct your employee business expenses as an adjustment to gross income rather than as a miscellaneous itemized deduction. To qualify, you must meet **all** of the following requirements.

- 1) During the tax year, you perform services in the performing arts for at least two employers.
- 2) You receive at least \$200 each from any two of these employers.

- Your related performing-arts business expenses are more than 10% of your gross income from the performance of those services.
- Your adjusted gross income is not more than \$16,000 before deducting these business expenses.

Special rules for married persons. If you are married, you must file a joint return unless you lived apart from your spouse at all times during the tax year. If you file a joint return, you must figure requirements (1), (2), and (3) separately for both you and your spouse. However, requirement (4) applies to your and your spouse's combined adjusted gross income.

Where to report. If you meet all of the above requirements, you should first complete Form 2106 or 2106–EZ. Then you include your performing-arts-related expenses from line 10 of Form 2106 or line 6 of Form 2106–EZ in the total on line 34 of Form 1040. Write "QPA" and the amount of your performing-arts-related expenses in the space to the left of line 34 of Form 1040.

If you do not meet all of the above requirements, you do not qualify to deduct your expenses as an adjustment to gross income. Instead, you must complete Form 2106 or 2106–EZ and deduct your employee business expenses as an itemized deduction on line 20 of Schedule A (Form 1040).

Impairment-Related Work Expenses of Disabled Employees

If you are an employee with a physical or mental disability, your impairment-related work expenses are not subject to the 2%-of-adjusted-gross-income limit that applies to most other employee business expenses. After you complete Form 2106 or 2106-EZ, enter your impairment-related work expenses from line 10 of Form 2106 or line 6 of Form 2106–EZ on line 27 of Schedule A (Form 1040), and identify the type and amount of this expense on the dotted line next to line 27. Enter your employee business expenses that are **unrelated** to your disability from line 10 of Form 2106 or line 6 of Form 2106 or line 6 of Form 2106–EZ on line 20 of Schedule A (Form 1040).

Impairment-related work expenses are your allowable expenses for attendant care at your workplace and other expenses in connection with your workplace that are necessary for you to be able to work.

You are disabled if you have:

- A physical or mental disability (for example, blindness or deafness) that functionally limits your being employed, or
- A physical or mental impairment (for example, a sight or hearing impairment) that substantially limits one or more of your major life activities, such as performing manual tasks, walking, speaking, breathing, learning, or working.

You can deduct impairment-related expenses as business expenses if they are:

 Necessary for you to do your work satisfactorily,

- For goods and services not required or used, other than incidentally, in your personal activities, and
- Not specifically covered under other income tax laws.

Example. You are blind. You must use a reader to do your work. You use the reader both during your regular working hours at your place of work and outside your regular working hours away from your place of work. The reader's services are only for your work. You can deduct your expenses for the reader as business expenses.

Illustrated Examples

The following examples illustrate the reporting of travel, entertainment, gift, and transportation expenses on Forms 2106 and 2106–EZ. Business use of a car is shown using actual car expenses in *Example 1* and the standard mileage rate in *Example 2*. Sample records that prove some of the claimed expenses are also shown.

Example 1. David Pine purchased a new car for \$18,500 (including sales tax) on January 6, 2002. In 2002, he used the car 70% for business purposes. A sample page from David's logbook is illustrated in *Table 6.* He records his business mileage (but not his personal miles) and expenses daily.

David uses **Form 2106** to claim actual car expenses. He completes Part II, Section A, as shown later on his illustrated form. He does not claim the section 179 deduction. He does claim the special depreciation allowance and uses the MACRS double declining balance method (200% DB) to determine his depreciation deduction.

David figures his special depreciation allowance of \$3,885 (\$18,500 (basis) \times 70% (busi-

ness use) \times 30%). Next, he figures his MACRS deduction of \$1,813 (\$9,065 (remaining basis) \times 20%).

David's total depreciation deduction would normally be \$5,698 (\$3,885 + \$1,813). However, it is limited in the first year to \$5,362(\$7,660 (from the *Maximum Depreciation Deduction for Cars* table shown in chapter 4) \times 70%). He enters these amounts in Part II, Section D.

His other car expenses included \$3,080 for gas, oil, repairs, and insurance. He enters this amount in Part II, Section C, and multiplies it by the 70% business use. He adds this amount (\$2,156) to the depreciation deduction (\$5,362) and reports the total (\$7,518) on line 1, Part I.

His other transportation expenses for parking fees, tolls, and taxis were \$1,190. He enters this amount on line 2, Part I. David's employer reimbursed him a total of \$2,940 for his car and transportation expenses. This amount was paid from an accountable plan and was not shown on David's Form W-2. However, since he is claiming expenses that are more than his reimbursements, he must show the entire reimbursement amount on line 7, Column A, Part I. Since David had no meal or entertainment expenses, he enters his excess deductible expenses (\$5,768) on line 10, Part I. He can deduct these expenses (subject to the 2%-of-adjusted-gross-income limit) on line 20 of Schedule A (Form 1040) if he itemizes his deductions.

Example 2. Bill Wilson is an employee of Fashion Clothing Co. in Manhattan, NY. In a typical week, Bill leaves his home on Long Island on Monday morning and drives to Albany to exhibit the Fashion line for 3 days to prospective customers. Then he drives to Troy to show Fashion's new line of merchandise to Town Department Store, an old customer. While in Troy, he talks with Tom Brown, purchasing agent for

Town Department Store, to discuss the new line. He later takes John Smith of Attire Co. out to dinner to discuss Attire Co.'s buying Fashion's new line of clothing.

Bill purchased his car on January 3, 1999. He uses the standard mileage rate for car expense purposes. He records his total mileage, business mileage, parking fees, and tolls for the year. Bill records his expenses and other pertinent information in his *Weekly Traveling Expense and Entertainment Record*, shown in *Table* 7. He obtains receipts for his expenses of \$75 or more.

During the year, Bill drove a total of 25,000 miles of which 20,000 miles were for business. Following the instructions for Part II of Form 2106, he answers all the questions and figures his car expense to be \$7,300 (20,000 business miles \times 36¹/₂ cents standard mileage rate.

His total employee business expenses are shown in the following table.

Type of Expense	Amount
Parking fees and tolls	7,300 2,632
Lodging, laundry, dry cleaning Entertainment	8,975 1,870
Gifts, education, etc	430 \$21,532

Bill received an allowance of \$3,600 (\$300 per month) to help offset his expenses. Bill did not have to account to his employer for the reimbursement and the \$3,600 was included as income in box 1 of his Form W-2.

Because Bill's reimbursement was included in his income and he is using the standard mileage rate for his car expenses, he files **Form 2106–EZ** with his tax return.

Table 6. Daily Business Mileage and Expense Log

Name: David Pine

			C	Odometer Reading	gs	Expens	ses
Date	Destination (City, Town, or Area)	Business Purpose	Start	Stop	Miles this trip	Type (Gas, oil, tolls, etc.)	Amount
6/9/02							
6/10/02	Local (St. Louis)	Sales calls	8,097	8,188	91	Gas	\$ 18.25
6/11/02	Indianapolis	Sales calls	8,211	8,486	275	Parking	2.00
6/12/02	Louisville	See Bob Smith (Pot. Client)	8,486	8,599	113	Gas/Repair flat tire	16.50 8.00
6/13/02	Return to St. Louis		8,599	8,875	276	Gas	17.25
6/14/02	Local (St. Louis)	Sales calls	8,914	9,005	91		
6/15/02							
	Weekly Total		8,097	9,005	846		\$ 62.00
Total Year-to-Date					6,236		\$993.00

010C	Employee Busir	less Exnenses		OMB No. 1545-0139		
Form 2106	• •	 See separate instructions. 				
Department of the Treasury Internal Revenue Service	► Attach to		Attachment Sequence No. 54			
Your name		Occupation in which you incurred expenses	Soci	al security number		

Your name	
-----------	--

David Pine

Sales

nber 559 00 9559

Part I

Employee Business Expenses and Reimbursements

Ste	p 1 Enter Your Expenses	Column A Other Than Meals and Entertainment				Column B Meals and Entertainment			
1	Vehicle expense from line 22 or line 29. (Rural mail carriers: See instructions.)	1	7,518						
2	Parking fees, tolls, and transportation, including train, bus, etc., that did not involve overnight travel or commuting to and from work	2	1,190						
3	Travel expense while away from home overnight, including lodging, airplane, car rental, etc. Do not include meals and entertainment	3							
4	Business expenses not included on lines 1 through 3. Do not include meals and entertainment.	4							
5 6	Meals and entertainment expenses (see instructions) Total expenses. In Column A, add lines 1 through 4 and enter the result. In Column B, enter the amount from line 5	5	8,708						

Note: If you were not reimbursed for any expenses in Step 1, skip line 7 and enter the amount from line 6 on line 8.

Step 2 Enter Reimbursements Received From Your Employer for Expenses Listed in Step 1

7	Enter reimbursements received from your employer that were not reported to you in box 1 of Form W-2. Include any reimbursements reported under code "L" in box 12 of your Form W-2 (see				
	instructions)	7	2,940		

Step 3 Figure Expenses To Deduct on Schedule A (Form 1040)

For	Paperwork Reduction Act Notice, see instructions.	at. No. 11700N			Form 2106	(2002)
10	Add the amounts on line 9 of both columns and enter the total here Schedule A (Form 1040), line 20. (Fee-basis state or local gover performing artists, and individuals with disabilities: See the instru- where to enter the total.)	ernment off ictions for s	icials, qualified pecial rules or	k	5,768	
9	In Column A, enter the amount from line 8. In Column B, multiply line 8 by 50% (.50). (Employees subject to Department of Transportation (DOT) hours of service limits: Multiply meal expenses by 65% (.65) instead of 50%. For details, see instructions.).	9	5,768			
	 income on Form 1040, line 7 Note: If both columns of line 8 are zero, you cannot deduct employee business expenses. Stop here and attach Form 2106 to your return. 	8	5,768			
8	Subtract line 7 from line 6. If zero or less, enter -0 However, if line 7 is greater than line 6 in Column A, report the excess as		F 700			

4.4	Enter the data the vehicle was placed in corritor	11	1/6	102	/	/
12	Enter the date the vehicle was placed in service	12	20,000		/	 miles
13	Business miles included on line 12.	13	14,000	miles		miles
14	Percent of business use. Divide line 13 by line 12		70	%		%
	Average daily roundtrip commuting distance		10	miles		miles
16			2,400	miles		miles
17	Other miles. Add lines 13 and 16 and subtract the total from line 12	17	3,600	miles		miles
18	Do you (or your spouse) have another vehicle available for personal use?.				. 🗌 Yes	🗹 No
19	Was your vehicle available for personal use during off-duty hours?					🗌 No
20	Do you have evidence to support your deduction?					🗌 No
21	If "Yes," is the evidence written?				. 🗹 Yes	🗌 No

Section B—Standard Mileage Rate (See the instructions for Part II to find out whether to complete this section or Section C.)

22	Multiply line 13 by 361/2¢ (.365) .		 				22			
	tion C—Actual Expenses		a) Ve	hicle 1		(b) Vehicle 2				
23	Gasoline, oil, repairs, vehicle insurance, etc.	23		3,080						
24a	Vehicle rentals	24a								
b	Inclusion amount (see instructions)	24b	 		[[[[[[[]]]				//////	
с	Subtract line 24b from line 24a	24c								
25	Value of employer-provided vehicle (applies only if 100% of annual lease value was included on Form W-2—see instructions)	25		2000						
26	Add lines 23, 24c, and 25 .	26		3,080						
27	Multiply line 26 by the percentage on line 14	27		2,156						
28	Depreciation. Enter amount from line 38 below	28		5,362						
29	Add lines 27 and 28. Enter total here and on line 1	29		7,518						

Section D—Depreciation of Vehicles (Use this section only if you owned the vehicle and are completing Section C for the vehicle.)

- **30** Enter cost or other basis (see instructions)
- **31** Enter section 179 deduction and special allowance (see instructions)
- **32** Multiply line 30 by line 14 (see instructions if you claimed the section 179 deduction or special allowance)
- **33** Enter depreciation method and percentage (see instructions)
- **34** Multiply line 32 by the percentage on line 33 (see instructions)
- 35 Add lines 31 and 34.36 Enter the limit from the table in
- the line 36 instructions . . .37 Multiply line 36 by the percentage on line 14 . . .
- **38** Enter the **smaller** of line 35 or line 37. Also enter this amount on line 28 above

		(a) Ve	hicle 1	(b) Vehicle 2							
30	18,500										
31			3,885								
32	9,065										
33		20%									
34			1,813								
35			5,698								
36	7,660										
37			5,362								
38			5,362								

(b) Vehicle 2

THIS IS NOT AN OFFICIAL INTERNAL REVENUE FORM

Table 7. Weekly Traveling Expense and Entertainment Record

Expenses		Sunday	Monda	v	Tuesday		Wednesda	av	Thursda	v	Friday		Saturday	Total	
1. Travel Exper Airlines				Ť		Í									Γ
Excess bagg	age														
Bus - Train	-														T
Cab and Lim	ousine														t
Tips															t
Porter															t
 Meals and L Breakfast 	odging:				6	75	6	00	5	25	7	00		25	C
Lunch			9	75	10	00	9	25	8	25	8	50		45	7
Dinner			22	00	18	25	17	50						57	7
Hotel and Mo (Detail in Sch	edule B)		50	00	50	00	50	00	45	00				195	C
 Entertainmer (Detail in Sch 	-								50	00				50	C
4. Other Expen															+
Postage															
Telephone &	Telegraph		1	50							1	00		2	5
Stationery &	Printing														
Stenographer															
Sample Roon	n				15	00	15	00						30	0
Advertising															Τ
Assistant(s) & Model(s)					20	00	20	00						40	C
Trade Shows															T
 Car Expense (Detail mileaged) 	s: (List all e in Sched	car expenses lule A.)	- the divisi	on k	between bu	usir	less and pe	rso	nal expense	es m	nay be mad	le at	t the end of th	e year.)	
Gas, oil, lube	, wash														
Repairs, parts	S														
Tires, supplie	s														
Parking fees,	tolls		4	00					3	00	3	00		10	C
6. Other (Identify)															Τ
Total			87	25	120	00	117	75	111	50	19	50		456	0
Note: Attach rec	eipted bills	for (1) ALL lo	odging and	(2) a	any other e	expe	enses of \$7	5.00) or more.				·		
Schedule A - Ca	ar														
Mileage: End			57,6	500	57,6	20	57,65	50	57,6	60	57,8	40			
Start			57,4	145	57,6	00	57,62	20	57,6	50	57,6	60			
Total			155		20		30		10		180			3	39
Business Mileag	le		155		20		30		10		170			3	38
Schedule B - Lo			-1												
Hotel Name or			Bay Hote	e/	Bay Hote	I	Bay Hotel		Modern Hotel						
Motel Cit	-		Albany		Albany		Albany		Troy						
Schedule C - Er	ntertainme	nt													
Date Item		Place			Amount Busine			ess	s Purpose		Business Relationship				
August 8, 2002	Bar	John's Stea	k House	House		00	Discuss pure		rchases		Smith-Attire Co.				
	Dinner	Troy			35 00)								
	i I				1	1	1								

WEEKLY REIMBURSEMENTS:

Form **2106-EZ**

Unreimbursed Employee Business Expenses

Department of the Treasury Internal Revenue Service	► Attach to Form 1040.	Attachment Sequence No. 54A
Your name	Occupation in which you incurred expenses S	ocial security number
Bill Wilson	Sales	555 00 5555

You May Use This Form Only if All of the Following Apply.

- You are an employee deducting ordinary and necessary expenses attributable to your job. An ordinary expense is one that is common and accepted in your field of trade, business, or profession. A necessary expense is one that is helpful and appropriate for your business. An expense does not have to be required to be considered necessary.
- You **do not** get reimbursed by your employer for any expenses (amounts your employer included in box 1 of your Form W-2 are not considered reimbursements).
- If you are claiming vehicle expense, you are using the standard mileage rate for 2002.

Caution: You can use the standard mileage rate for 2002 **only if:** (a) you owned the vehicle and used the standard mileage rate for the first year you placed the vehicle in service **or** (b) you leased the vehicle and used the standard mileage rate for the portion of the lease period after 1997.

Par	t I Figure Your Expenses			
1	Vehicle expense using the standard mileage rate. Complete Part II and multipy line 8a by 361/2¢ (.365)	1	7,300	
2	Parking fees, tolls, and transportation, including train, bus, etc., that did not involve overnight travel or commuting to and from work	2	325	
3	Travel expense while away from home overnight, including lodging, airplane, car rental, etc. Do not include meals and entertainment.	3	8,975	
4	Business expenses not included on lines 1 through 3. Do not include meals and entertainment	4	430	
5	Meals and entertainment expenses: \$4,502 x 50% (.50) (Employees subject to Department of Transportation (DOT) hours of service limits: Multiply meal expenses by 65% (.65) instead of 50%. For details, see instructions.)	5	2,251	
6	Total expenses. Add lines 1 through 5. Enter here and on line 20 of Schedule A (Form 1040). (Fee-basis state or local government officials, qualified performing artists, and individuals with disabilities: See the instructions for special rules on where to enter this amount.)	6	19,281	
Par	t II Information on Your Vehicle. Complete this part only if you are claiming vehicle	le ex	pense on line 1.	
7 8 a	When did you place your vehicle in service for business use? (month, day, year) \blacktriangleright 1. / Of the total number of miles you drove your vehicle during 2002, enter the number of miles you Business 20,000 b Commuting 2,600 c Other	useo		
9	Do you (or your spouse) have another vehicle available for personal use?		. 🗹 Yes 🗆	No
10 11a b	Was your vehicle available for personal use during off-duty hours?	· ·		No No No

General Instructions

Section references are to the Internal Revenue Code.

Changes To Note

Standard mileage rate. The standard mileage rate has been increased to $36\frac{1}{2}$ cents for each mile of business use in 2002.

Meal expenses. The percentage of meal expenses that may be deducted by employees subject to Department of Transportation (DOT) hours of service limits has been increased to 65% for 2002.

Purpose of Form

You may use Form 2106-EZ instead of Form 2106 to claim your unreimbursed employee business expenses if you meet all the requirements listed above Part I.

Recordkeeping

You cannot deduct expenses for travel (including meals, unless you used the standard meal allowance), entertainment, gifts, or use of a car or other listed property, unless you keep records to prove the time, place, business purpose, business relationship (for entertainment and gifts), and amounts of these expenses. Generally, you must also have receipts for all lodging expenses (regardless of the amount) and any other expense of \$75 or more.

Additional Information

For more details about employee business expenses, see:

Pub. 463, Travel, Entertainment, Gift, and Car Expenses

Pub. 529, Miscellaneous DeductionsPub. 587, Business Use of Your Home (Including Use by Day-Care Providers)Pub. 946, How To Depreciate Property

Specific Instructions

Part I—Figure Your Expenses

Line 2. See the line 8b instructions for the definition of commuting.

Line 3. Enter lodging and transportation expenses connected with overnight travel away from your tax home (defined below). You cannot deduct expenses for travel away from your tax home for any period of temporary employment of more than 1 year. Do not include expenses for meals and entertainment. For more details, including limits, see Pub. 463.

OMB No. 1545-1441

└)(∩

Generally, your **tax home** is your main place of business or post of duty regardless of where you maintain your family home. If you do not have a regular or main place of business because of the nature of your work, then your tax home is the place where you regularly live. If you do not fit in either of these categories, you are considered an itinerant and your tax home is wherever you work. As an itinerant, you are never away from home and cannot claim a travel expense deduction. For more details on your tax home, see Pub. 463.

Line 4. Enter other job-related expenses not listed on any other line of this form. Include expenses for business gifts, education (tuition and books), home office, trade publications,

For Paperwork Reduction Act Notice, see back of form.

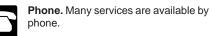
Cat. No. 20604Q

 Get information on starting and operating a small business.

You can also reach us with your computer using File Transfer Protocol at ftp.irs.gov.

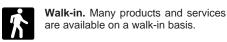
TaxFax Service. Using the phone at-tached to your fax machine, you can receive forms and instructions by calling 703-368-9694. Follow the directions from the prompts. When you order forms, enter the catalog number for the form you need. The items you request will be faxed to you.

For help with transmission problems, call the FedWorld Help Desk at 703-487-4608.



- · Ordering forms, instructions, and publications. Call 1-800-829-3676 to order current and prior year forms, instructions, and publications.
- · Asking tax questions. Call the IRS with your tax questions at 1-800-829-1040.
- · Solving problems. Take advantage of Everyday Tax Solutions service by calling your local IRS office to set up an in-person appointment at your convenience. Check your local directory assistance or www.irs.gov for the numbers.
- TTY/TDD equipment. If you have access to TTY/TDD equipment, call 1-800-829-4059 to ask tax questions or to order forms and publications.
- TeleTax topics. Call 1-800-829-4477 to listen to pre-recorded messages covering various tax topics.

Evaluating the quality of our telephone services. To ensure that IRS representatives give accurate, courteous, and professional answers, we use several methods to evaluate the quality of our telephone services. One method is for a second IRS representative to sometimes listen in on or record telephone calls. Another is to ask some callers to complete a short survey at the end of the call.



· Products. You can walk in to many post offices, libraries, and IRS offices to pick up certain forms, instructions, and publications. Some IRS offices, libraries, grocery stores, copy centers, city and county governments, credit unions, and office supply stores have an extensive collection of products available to print from a CD-ROM or photocopy from reproducible proofs. Also, some IRS offices and libraries have the Internal Revenue Code, regulations, Internal Revenue Bulletins, and Cumulative Bulletins available for research purposes.

 Services. You can walk in to your local IRS office to ask tax questions or get help with a tax problem. Now you can set up an appointment by calling your local IRS office number and, at the prompt, leaving a message requesting Everyday Tax Solutions help. A representative will call you back within 2 business days to schedule an in-person appointment at your convenience.

Mail. You can send your order for forms, instructions, and publications to the Distribution Center nearest to you and receive a response within 10 workdays after your request is received. Find the address that applies to your part of the country.

- Western part of U.S.: Western Area Distribution Center Rancho Cordova, CA 95743-0001
- Central part of U.S.: Central Area Distribution Center P.O. Box 8903 Bloomington, IL 61702-8903
- · Eastern part of U.S. and foreign addresses: Eastern Area Distribution Center P.O. Box 85074 Richmond, VA 23261-5074



CD-ROM for tax products. You can order IRS Publication 1796, Federal Tax Products on CD-ROM, and obtain:

- · Current tax forms, instructions, and publications.
- Prior-vear tax forms and instructions.
- · Popular tax forms that may be filled in electronically, printed out for submission, and saved for recordkeeping.
- Internal Revenue Bulletins.

The CD-ROM can be purchased from National Technical Information Service (NTIS) by calling 1-877-233-6767 or on the Internet at http://www.irs.gov/cdorders. The first release is available in early January and the final release is available in late February.

CD-ROM for small businesses. IRS Publication 3207, Small Business Resource Guide, is a must for every small business owner or any taxpayer about to start a business. This handy, interactive CD contains all the business tax forms, instructions and publications needed to successfully manage a business. In addition, the CD provides an abundance of other helpful information, such as how to prepare a business plan, finding financing for your business, and much more. The design of the CD makes finding information easy and quick and incorporates file formats and browsers that can be run on virtually any desktop or laptop computer.

It is available in March. You can get a free copy by calling 1-800-829-3676 or by visiting the website at www.irs.gov/smallbiz.

How To Get Tax Help

You can get help with unresolved tax issues, order free publications and forms, ask tax questions, and get more information from the IRS in several ways. By selecting the method that is best for you, you will have quick and easy access to tax help.

Contacting your Taxpayer Advocate. If you have attempted to deal with an IRS problem unsuccessfully, you should contact your Taxpayer Advocate.

The Taxpayer Advocate represents your interests and concerns within the IRS by protecting your rights and resolving problems that have not been fixed through normal channels. While Taxpayer Advocates cannot change the tax law or make a technical tax decision, they can clear up problems that resulted from previous contacts and ensure that your case is given a complete and impartial review.

To contact your Taxpayer Advocate:

- Call the Taxpayer Advocate at 1-877-777-4778.
- Call, write, or fax the Taxpayer Advocate office in your area.
- Call 1-800-829-4059 if you are a TTY/ TDD user.

For more information, see Publication 1546, The Taxpayer Advocate Service of the IRS.

Free tax services. To find out what services are available, get Publication 910, Guide to Free Tax Services. It contains a list of free tax publications and an index of tax topics. It also describes other free tax information services, including tax education and assistance programs and a list of TeleTax topics.



Personal computer. With your personal computer and modem, you can access the IRS on the Internet at

www.irs.gov. While visiting our web site, you can:

- · See answers to frequently asked tax questions or request help by e-mail.
- · Download forms and publications or search for forms and publications by topic or keyword.
- Order IRS products on-line.
- · View forms that may be filled in electronically, print the completed form, and then save the form for recordkeeping
- View Internal Revenue Bulletins published in the last few years.
- · Search regulations and the Internal Revenue Code.
- Receive our electronic newsletters on hot tax issues and news.
- · Learn about the benefits of filing electronically (IRS e-file).



Appendices

There are ten appendices.

Appendices A-1 through A-6 show the lease inclusion amounts that you may need to report if you leased a car (other than an electric

car) for 30 days or more. The tables are numbered.

Appendices B-1 through B-6 show the lease inclusion amounts that you may need to report if you leased an electric car.

If any of these apply to you, use the appendix for the year you first leased the car. (See chapter 4.)

			1			
Fair Mar	ket Value	For Lease Term Beginning in 1993	For Lease Term Beginning in 1994	For Lease Term Beginning in 1995	For Lease Term Beginning in 1996	For Lease Term Beginning in 1997
Over	Not Over	5th and Later				
\$ 15,800	\$ 16,100	\$ 40	\$ 39	\$ 28	\$ 21	\$ 10
16,100	16,400	48	49	43	32	21
16,400	16,700	55	58	56	42	32
16,700	17,000	63	68	71	53	44
17,000	17,500	73	81	89	67	58
17,500	18,000	87	97	113	84	77
18,000	18,500	99	113	136	102	95
18,500	19,000	112	129	159	119	114
19,000	19,500	125	145	184	136	132
19,500	20,000	137	161	207	154	151
20,000	20,500	150	176	230	171	169
20,500	21,000	163	193	254	189	187
21,000	21,500	175	208	277	207	205
21,500	22,000	189	225	301	225	224
22,000	23,000	207	248	336	250	252
23,000	24,000	233	280	383	286	288
24,000	25,000	259	312	429	320	326
25,000	26,000	285	344	477	355	362
26,000	27,000	310	376	524	390	399
27,000	28,000	335	408	570	425	435
28,000	29,000	362	440	617	460	473
29,000	30,000	387	471	665	495	509
30,000	31,000	412	503	711	531	546
31,000	32,000	438	535	758	565	583
32,000	33,000	464	567	804	600	620
33,000	34,000	490	599	851	635	657
34,000	35,000	515	631	899	670	693
35,000	36,000	540	662	946	705	731
36,000	37,000	566	694	992	740	767
37,000	38,000	591	726	1,039	775	804
38,000	39,000	617	757	1,086	810	841
39,000	40,000	643	790	1,133	844	878
40,000	41,000	669	822	1,180	880	915
41,000	42,000	695	854	1,227	915	951
42,000	43,000	720	886	1,274	950	989
43,000	44,000	746	918	1,320	985	1,026
44,000	45,000	771	950	1,367	1,020	1,062
45,000	46,000	796	981	1,415	1,054	1,098
46,000	47,000	822	1,013	1,462	1,089	1,136
47,000	48,000	847	1,045	1,508	1,125	1,172
48,000	49,000	874	1,077	1,556	1,159	1,209
49,000	50,000	899	1,109	1,603	1,195	1,246
50,000	51,000	925	1,141	1,649	1,230	1,282
51,000	52,000	950	1,172	1,696	1,264	1,320
52,000	53,000	975	1,204	1,743	1,299	1,356
53,000	54,000	1,002	1,236	1,790	1,334	1,394
54,000	55,000	1,027	1,268	1,837	1,370	1,430
55,000	56,000	1,052	1,299	1,884	1,404	1,467
56,000	57,000	1,078	1,331	1,931	1,440	1,504
57,000	58,000	1,104	1,363	1,977	1,474	1,540
58,000	59,000	1,130	1,395	2,024	1,509	1,578
59,000	60,000	1,155	1,427	2,072	1,544	1,615
60,000	62,000	1,194	1,475	2,142	1,597	1,670
62,000	64,000	1,245	1,538	2,235	1,667	1,743
64,000	66,000	1,295	1,602	2,330	1,737	1,817
66,000	68,000	1,347	1,666	2,423	1,807	1,890
68,000	70,000	1,398	1,730	2,517	1,876	1,964
70,000	72,000	1,450	1,793	2,611	1,947	2,038
72,000	74,000	1,500	1,857	2,704	2,016	2,112
74,000	76,000 ²	1,551	1,921	2,799	2,086	2,186

Appendix A-1. Inclusion Amounts for Cars First Leased in 1993 through 1997

¹For the last tax year of the lease, use the dollar amount for preceding year.

²If the fair market value of the car is more than \$76,000 or less than \$15,801, see the document listed for the first year of the lease.

For 1993, Revenue Procedure 93-35 (1993-2 CB 472)

For 1994, Revenue Procedure 94-53 (1994-2 CB 712)

For 1995, Revenue Procedure 95-9 (1995-1 CB 498)

For 1996, Revenue Procedure 96-25 (1996-1 CB 681)

For 1997, Revenue Procedure 97-20 (1997-1 CB 647)

If you leased an electric car after August 5, 1987, use Appendix B.

Fair Market Value Tax Year of Lease ¹						
Over	Not Over	1st	2nd	3rd	4th	5th and Later
\$ 15,800	\$ 16,100	\$ 1	\$5	\$ 8	\$ 12	\$ 14
16,100	16,400	4	10	16	22	25
16,400	16,700 17,000	6 9	15 20	25 33	31 41	36 47
16,700 17,000	17,500	9 12	20	43	53	62
17,500 18,000	18,000 18,500	16 20	37 46	56 70	70 85	80 99
18,500	19,000	20	55	83	101	117
19,000	19,500	28	64	96	117	136
19,500	20,000	32	73	110	133	154
20,000	20,500	36	82	123	149	173
20,500	21,000	40	91	136	165	191
21,000	21,500	45	99	150	181	209
21,500	22,000	49	108	163	197	228
22,000	23,000	55	122	183	221	255
23,000	24,000	63	140	210	252	292
24,000	25,000	71	158	236	285	329
25,000 26,000	26,000 27,000	79 88	176 193	263 290	316 348	366 403
27,000	28,000	96	211	317	380	403
28.000	29,000	104	229	343	412	433
28,000 29,000	29,000	104	229 247	343	412	513
30,000	31,000	120	265	396	476	550
31,000	32,000	128	283	423	508	587
32,000	33,000	137	301	449	540	624
33,000	34,000	145	319	476	571	661
34,000	35,000	153	337	502	604	697
35,000	36,000	161	355	529	635	735
36,000	37,000	169 178	373	556	667	771 808
37,000	38,000		391	582	699	
38,000	39,000	186 194	409	608 635	731	845 882
39,000 40,000	40,000 41,000	202	427 445	662	763 794	919
41,000	42,000	210	463	688	827	955
42,000	43,000	218	481	715	859	992
43,000	44,000	227	498	742	891	1,028
44,000	45,000	235	516	769	922	1,066
45,000	46,000	243	534	795	955	1,102
46,000	47,000	251	552	822	986	1,140
47,000	48,000	259	570	849	1,018	1,176
48,000	49,000	268	588	875	1,050	1,213
49,000 50,000	50,000 51,000	276 284	606 624	901 928	1,082 1,114	1,250 1,286
51,000	52,000	292	642	955	1,145	1,324
52,000	53,000	300	660	981	1,178	1,360
53,000	54,000	308	678	1,008	1,209	1,398
54,000	55,000	317	695	1,035	1,241	1,434
55,000	56,000	325	713	1,062	1,273	1,471
56,000	57,000	333	732	1,087	1,305	1,508
57,000	58,000	341	750	1,114	1,337	1,544
58,000	59,000	349	768	1,140	1,369	1,582
59,000	60,000	358	785	1,168	1,400	1,619
60,000 62,000	62,000 64,000	370 386	812 848	1,207 1,261	1,449 1,512	1,674 1,747
64,000	66,000	403	884	1,313	1,577	1,821
66,000	68,000	419	920	1,367	1,640	1,894
68,000	70,000	419	920	1,307	1,704	1,968
70,000	72,000	452	991	1,474	1,767	2,042
72,000	74,000	468	1,027	1,527	1,832	2,115
74,000	76,000	484	1,063	1,580	1,896	2,189
76,000	78,000	501	1,099	1,633	1,959	2,263
78,000	80,000	517	1,135	1,686	2,023	2,337
80,000	85,000	546	1,198	1,779	2,134	2,466
85,000	90,000	587 627	1,287	1,913	2,294	2,649
90,000	95,000	627	1,377	2,046	2,453	2,834
95,000	100,000 ²	668	1,467	2,178	2,613	3,018
95,000	100,000 ²	668	1,467	2,178	2,613	:

Appendix A-2. Inclusion Amounts for Cars (Other Than Electric Cars) First Leased in 1998

¹For the last tax year of the lease, use the dollar amount for the preceding year.

²If the fair market value of the car is more than \$100,000, see Revenue Procedure 98-30 (1998-17 IRB 6).

Fair Market Value Tax Year of Lease ¹						
Over	Not Over	1st	2nd	3rd	4th	5th and Late
\$ 15,500	\$ 15,800	\$2	\$ 3	\$ 4	\$4	\$6
15,800	16,100	4	7	10	13	14
16,100	16,400	6	11	17	20 28	23 32
16,400	16,700	8	15	23		
16,700 17,000	17,000 17,500	10 13	20 25	29 38	35 45	41 53
17,500	18,000	16	32	48	58	68
18,000 18,500	18,500 19,000	19 22	39 47	59 69	71 83	82 96
19,000	19,500	22	53	80	96	111
19,500	20,000	29	61	90	108	126
20,000	20,500	32	68	101	121	140
20,500	21,000	35	75	111	134	155
21,000	21,500	39	82	122	146	169
21,500	22,000	42	89	132	160	183
22,000	23,000	47	100	148	178	206
23,000	24,000	53	114	169	204	235
24,000	25,000	60	128	190	229	264
25,000	26,000	66	142	212	254	293
26,000	27,000	73	156	233	279	322
27,000	28,000	79	171	253	305	351
28,000	29,000	85	185	275	330	380
29,000 30,000	30,000 31,000	92 98	199 214	296 316	355 381	410 439
31,000	32,000	105	214	338	406	439
32,000	33,000	111	242	359	431	400
33,000	34,000	118	256	380	456	527
34,000	35,000	124	270	402	481	556
35,000	36,000	131	284	423	506	585
36,000	37,000	137	299	443	532	614
37,000	38,000	144	313	464	557	643
38,000	39,000	150	327	486	582	672
39,000	40,000	157	341	507	607	702
40,000	41,000	163	355	528	633	731
41,000	42,000	170	369	549	658	760
42,000	43,000	176	384	570	683	789
43,000	44,000	183	398	591	708	819
44,000 45,000	45,000 46,000	189 196	412 426	612 633	734 759	848 877
46,000	47,000	202	420	654	784	906
47,000	48,000	202	455	675	810	935
48.000	49,000	215	469	696	835	964
49,000	50,000	2213	483	718	860	993
50,000	51,000	228	497	739	885	1,023
51,000	52,000	234	512	759	911	1,052
52,000	53,000	241	526	780	936	1,081
53,000	54,000	247	540	802	961	1,110
54,000	55,000	254	554	823	986	1,140
55,000	56,000	260	569	843	1,012	1,169
56,000	57,000	267	582	865	1,037	1,198
57,000	58,000	273	597	886	1,062	1,227
58,000	59,000	280	611	907 928	1,087	1,256
59,000 60,000	60,000 62,000	286 296	625 646	928	1,113 1,151	1,285 1,329
62,000	64,000	309	675	1,002	1,151	1,329
64,000	66,000	322	703	1,044	1,252	1,446
66.000	68,000	335	732	1,086	1,302	1,504
68,000	70,000	348	760	1,128	1,353	1,563
70,000	72,000	361	788	1,171	1,403	1,621
72,000	74,000	374	817	1,212	1,454	1,679
74,000	76,000	387	845	1,255	1,504	1,738
76,000	78,000	399	874	1,297	1,555	1,796
78,000	80,000	412	902	1,339	1,606	1,854
80,000	85,000	435	952	1,413	1,694	1,956
85,000	90,000	467	1,023	1,518 1,623	1,821 1,947	2,102 2,248
00,000						
90,000 95,000	95,000 100.000 ²	500 532	1,094 1,165	1,729	2,073	2,248

Appendix A-3. Inclusion Amounts for Cars (Other Than Electric Cars) First Leased in 1999

¹For the last tax year of the lease, use the dollar amount for the preceding year.

²If the fair market value of the car is more than \$100,000, see Revenue Procedure 99-14 (1999-5 IRB 56).

Fair Ma	arket Value	Tax Year of Lease ¹						Tax Year of Lease ¹		
Over	Not Over	1st	2nd	3rd	4th	5th and Later				
\$ 15,500	\$ 15,800	\$3	\$ 6	\$9	\$ 10	\$ 12				
15,800	16,100	5	12	17	20	23				
16,100	16,400	8	17	25	30	34				
16,400	16,700	10	23	33	40	45				
16,700	17,000	13	28	42	49	57				
17,000	17,500	16	36	52	62	72				
17,500	17,500	20	45	66	78	91				
18,000	18,500	25	54	79	95	109				
18,500	19,000	29	63	93	111	128				
19,000	19,500	33	72	107	127	147				
19,500	20,000	37	81	121	143	166				
20,000	20,500	41	91	133	160	185				
20,500	21,000	45	100	147	176	204				
21,000	21,500	50	109	160	193	222				
21,500	22,000	54	118	174	209	241				
22,000	23,000	60	132	194	234	269				
23,000	24,000	68	150	222	266	306				
24,000	25,000	77	168	249	298	345				
25,000	26,000	85	187	276	331	381				
26,000	27,000	93	205	303	364	419				
27,000	28,000	102	223	330	396	457				
28,000	29,000	110	241	358	429	494				
29,000	30,000	119	259	385	461	532				
30,000	31,000	127	278	412	493	570				
31,000	32,000	135	296	439	527	607				
32,000	33,000	144	314	467	558	645				
33,000	34,000	152	333	493	591	683				
34,000	35,000	160	351	521	623	720				
35,000	36,000	169	369	548	656	757				
36,000	37,000	177	388	574	689	795				
37,000	38,000	185	406	602	721	833				
38,000	39,000	194	424	629	754	870				
49,000	40,000	202	443	656	786	908				
40,000	41,000	210	461	683	819	946				
41,000	42,000	219	479	710	852	983				
42,000	43,000	227	497	738	884	1,021				
43,000	44,000	235	516	765	916	1,058				
44,000	45,000	244	534	792	949	1,095				
45,000	46,000	252	552	819	982	1,133				
46,000	47,000	260	571	846	1,014	1,171				
47,000	48,000	269	589	873	1,047	1,208				
48,000	49,000	277	607	901	1,079	1,246				
49,000	50,000	285	626	927	1,112	1,284				
50,000	51,000	294	644	954	1,145	1,321				
51,000	52,000	302	662	982	1,177	1,359				
52,000	53,000	311	680	1,009	1,210	1,396				
53,000	54,000	319	699	1,036	1,242	1,433				
54,000	55,000	327	717	1,063	1,275	1,471				
55,000	56,000	336	735	1,090	1,308	1,508				
56,000	57,000	344	754	1,117	1,340	1,546				
57,000	58,000	352	772	1,145	1,372	1,584				
58,000	59,000	361	790	1,172	1,405	1,621				
59,000	60,000	369	808	1,199	1,438	1,659				
60,000	62,000	381	836	1,240	1,486	1,715				
62,000	64,000	398	873	1,294	1,551	1,790				
64,000	66,000	415	909	1,348	1,617	1,865				
66,000	68,000	432	945	1,403	1,681	1,941				
68,000	70,000	448	982	1,457	1,747	2,016				
70,000	72,000	465	1,019	1,511	1,811	2,092				
72,000	74,000	482	1,055	1,566	1,876	2,166				
74,000	76,000	498	1,092	1,620	1,942	2,241				
76,000	78,000	515	1,129	1,673	2,007	2,317				
78,000	80,000	532	1,165	1,728	2,072	2,392				
80,000	85,000	561	1,229	1,823	2,186	2,523				
85,000	90,000	603	1,320	1,959	2,349	2,711				
90,000	95,000	644	1,412	2,095	2,511	2,899				
95,000	100,000 ²	686	1,504	2,230	2,674	3,087				

Appendix A-4. Inclusion Amounts for Cars (Other Than Electric Cars) First Leased in 2000

¹For the last tax year of the lease, use the dollar amount for the preceding year.

²If the fair market value of the car is more than \$100,000, see Revenue Procedure 2000-18 (2000-9 I.R.B. 274).

Fair Mar	rket Value	Tax Year of Lease ¹				
Over	Not Over	1st	2nd	3rd	4th	5th and Later
\$ 15,500	\$ 15,800	\$3	\$ 6	\$9	\$ 10	\$ 11
15,800	16,100	5	12	16	20	22
16,100	16,400	8	17	24	30	33
16,400	16,700	10	22	33	39	44
16,700	17,000	13	27	41	48	56
17,000	17,500	16	35	51	61	70
17,500	18,000	20	44	64	77	89
18,000	18,500	24	53	78	92	107
18,500	19,000	28	62	91	109	125
19,000	19,500	32	71	104	125	143
19,500	20,000	36	80	117	141	162
20,000	20,500	40	89	131	156	181
20,500	21,000	45	97	144	173	199
21,000	21,500	49	106	158	188	217
21,500	22,000	53	115	171	204	236
22,000	23,000	59	129	190	229	263
23,000	24,000	67	147	217	260	300
24,000	25,000	75	165	243	292	337
25,000	26,000	83	183	270	324	373
26,000	27,000	91	201	296	356	410
27,000	28,000	100	218	324	387	447
28,000	29,000	108	236	350	419	484
29,000	30,000	116	254	377	451	520
30,000	31,000	124	272	403	483	557
31,000	32,000	132	290	430	515	594
32,000	33,000	140	308	456	547	631
33,000	34,000	149	326	482	579	667
34,000	35,000	157	343	510	610	705
35,000	36,000	165	361	536	643	741
36,000	37,000	173	379	563	674	778
37,000	38,000	181	397	590	705	815
38,000	39,000	189	415	616	738	851
39,000	40,000	198	433	642	770	888
40,000	41,000	206	451	669	801	925
41,000	42,000	214	469	695	833	962
42,000	43,000	222	487	722	865	998
43,000	44,000	230	505	748	897	1,036
44,000	45,000	238	523	775	929	1,072
45,000	46,000	247	540	802	961	1,108
46,000	47,000	255	558	828	993	1,145
47,000	48,000	263	576	855	1,024	1,183
48,000	49,000	271	594	881	1,057	1,219
49,000	50,000	279	612	908	1,088	1,256
50,000	51,000	287	630	935	1,119	1,293
51,000	52,000	296	648	961	1,151	1,330
52,000	53,000	304	666	987	1,184	1,366
53,000	54,000	312	684	1,014	1,215	1,403
54,000	55,000	320	702	1,040	1,248	1,439
55,000	56,000	328	720	1,067	1,279	1,476
56,000	57,000	336	738	1,093	1,311	1,514
57,000	58,000	345	755	1,120	1,343	1,550
58,000	59,000	353	773	1,147	1,375	1,586
59,000	60,000	361	791	1,173	1,407	1,624
60,000	62,000	373	818	1,213	1,455	1,678
62,000	64,000	390	854	1,266	1,518	1,752
64,000	66,000	406	890	1,319	1,582	1,825
66,000	68,000	422	926	1,372	1,645	1,900
68,000	70,000	439	961	1,426	1,709	1,972
70,000	72,000	455	997	1,479	1,772	2,047
72,000	74,000	471	1,033	1,532	1,836	2,120
74,000	76,000	488	1,068	1,585	1,901	2,193
76,000	78,000	504	1,104	1,638	1,964	2,267
78,000	80,000	520	1,140	1,692	2,027	2,341
80,000	85,000	549	1,203	1,784	2,139	2,469
85,000	90,000	590	1,292	1,917	2,298	2,653
90,000	95,000	631	1,382	2,049	2,458	2,837
95,000	100,000 ²	671	1,472	2,182	2,617	3,020

Appendix A-5. Inclusion	Amounts for Cars (C	Other Than Electric Cars)	First Leased in 2001
-------------------------	---------------------	---------------------------	----------------------

¹For the last tax year of the lease, use the dollar amount for the preceding year.

²If the fair market value of the car is more than \$100,000, see Revenue Procedure 2001-19 (2001-9 IRB 732).

Fair Mar	rket Value	Tax Year of Lease ¹				
Over	Not Over	1st	2nd	3rd	4th	5th and Later
\$ 15,500	\$ 15,800	\$2	\$3	\$5	\$6	\$6
15,800	16,100	3	7	9	11	13
16,100	16,400	4	10	14	17	19
16,400	16,700	6	13	18	22	26
16,700	17,000	7	16	23	29	31
17,000	17,500	9	20	29	35	40
17,500	18,000	11	25	37	44	50
18,000	18,500	14	30	44	53	61
18,500	19,000	16	35	52	62	72
19,000	19,500	18	40	60	71	82
19,500	20,000	21	45	67	80	93
20,000	20,500	23	50	75	89	103
20,500	21,000	25	56	82	98	114
21,000	21,500	28	60	90	108	123
21,500	22,000	30	66	97	117	134
22,000	23,000	33	74	108	130	150
23,000	24,000	38	84	123	149	171
24,000	25,000	43	94	139	166	192
25,000	26,000	47	104	154	185	213
26,000	27,000	52	114	169	203	234
27,000	28,000	57	124	185	220	255
28,000	29,000	61	135	199	239	276
29,000	30,000	66	145	214	258	296
30,000	31,000	71	155	230	275	318
31,000	32,000	75	165	245	294	338
32,000	33,000	80	175	260	312	360
33,000	34,000	85	185	276	329	381
34,000	35,000	89	196	290	348	402
35,000	36,000	94	206	305	367	422
36,000	37,000	99	216	321	384	443
37,000	38,000	103	226	336	403	464
38,000	39,000	108	236	351	421	485
39,000	40,000	112	247	366	439	506
40,000	41,000	117	257	381	457	527
41,000	42,000	122	267	396	475	549
42,000	43,000	126	278	411	493	570
43,000	44,000	131	288	426	512	590
44,000	45,000	136	298	441	530	611
45,000	46,000	140	308	457	548	632
46,000	47,000	145	318	472	566	653
47,000	48,000	150	328	487	584	674
48,000	49,000	154	339	502	602	695
49,000	50,000	159	349	517	620	717
50,000	51,000	164	359	532	639	737
51,000	52,000	168	369	548	657	758
52,000	53,000	173	379	563	675	779
53,000	54,000	177	390	578	693	800
54,000	55,000	182	400	593	711	821
55,000	56,000	187	410	608	729	842
56,000	57,000	191	420	624	747	863
57,000	58,000	196	430	639	766	883
58,000	59,000	201	440	654	784	905
59,000	60,000	205	451	669	802	925
60,000	62,000	212	466	692	829	957
62,000	64,000	222	486	722	866	999
64,000	66,000	231	507	752	902	1,041
66,000	68,000	240	527	783	938	1,083
68,000	70,000	250	547	813	974	1,125
70,000	72,000	259	568	843	1.011	1,166
72,000	74,000	268	589	873	1,047	1,208
74,000	76,000	277	609	904	1,083	1,250
76,000	78,000	287	629	934	1,120	1,292
78,000	80,000	296	650	964	1,156	1,334
80,000	85,000	312	686	1,017	1,219	1,408
85,000	90,000	335	737	1,092	1,311	1,512
90,000	95,000	359	787	1,169	1,401	1,617
95,000	100,000 ²	382	838	1,245	1,491	1,722

Appendix A-6. Inclusion Amounts for Cars (Other Than Electric Cars) First Leased in 2002

¹For the last tax year of the lease, use the dollar amount for the preceding year. ²If the fair market value of the car is more than \$100,000, see Revenue Procedure 2002-14 (2002-5 IRB 450).

Appendix B-1. Inclusion	Amounts for	Electric Cars	First Leased in 1997 ¹
-------------------------	-------------	----------------------	-----------------------------------

Fair Ma	rket Value	Tax Year of Lease ²					
Over	Not Over	1st	2nd	3rd	4th	5th and Later	
\$ 47,000	\$ 48,000	\$ 1	\$ 4	\$7	\$9	\$ 11	
48,000	49,000	9	22	33	41	48	
49,000	50,000	17	40	60	73	84	
50,000	51,000	25	58	87	104	122	
51,000	52,000	34	75	114	136	159	
52,000	53,000	42	93	140	169	195	
53,000	54,000	50	111	167	200	232	
54,000	55,000	58	129	194	232	269	
55,000	56,000	66	147	220	264	306	
56,000	57,000	74	165	247	296	342	
57,000	58,000	83	183	273	328	379	
58,000	59,000	91	201	300	359	417	
59,000	60,000	99	219	326	392	453	
60,000	62,000	111	246	366	440	508	
62,000	64,000	128	282	419	503	582	
64,000	66,000	144	318	472	567	656	
66,000	68,000	160	354	525	631	730	
68,000	70,000	177	389	579	695	803	
70,000	72,000	193	425	632	759	876	
72,000	74,000	209	461	686	822	950	
74,000	76,000	226	497	738	887	1,023	
76,000	78,000	242	533	792	950	1,097	
78,000	80,000	259	568	845	1,014	1,171	
80,000	85,000	287	632	938	1,125	1,300	
85,000	90,000	328	721	1,071	1,285	1,484	
90,000	95,000	369	811	1,204	1,444	1,669	
95,000	100,000 ³	410	900	1,337	1,604	1,853	

Appendix B-2. Inclusion Amounts for Electric Cars First Leased in 1998

Fair Market Value		Tax Year of Lease ²					
Over	Not Over	1st	2nd	3rd	4th	5th and Later	
\$ 47,000	\$ 48,000	\$5	\$ 11	\$ 18	\$21	\$23	
48,000	49,000	13	29	45	52	60	
49,000	50,000	21	47	71	85	96	
50,000	51,000	29	65	98	116	134	
51,000	52,000	38	83	124	148	171	
52,000	53,000	46	101	151	180	207	
53,000	54,000	54	119	177	212	244	
54,000	55,000	62	137	204	244	281	
55,000	56,000	70	155	231	275	318	
56,000	57,000	79	172	258	307	355	
57,000	58,000	87	190	284	340	391	
58,000	59,000	95	208	311	372	428	
59,000	60,000	103	226	338	403	465	
60,000	62,000	115	253	378	451	520	
62,000	64,000	132	289	430	515	594	
64,000	66,000	148	325	484	578	668	
66,000	68,000	164	361	537	643	741	
68,000	70,000	181	396	591	706	815	
70,000	72,000	197	432	644	770	888	
72,000	74,000	214	468	697	834	962	
74,000	76,000	230	504	750	898	1,035	
76,000	78,000	246	540	803	962	1,109	
78,000	80,000	263	576	856	1,025	1,183	
80,000	85,000	291	639	949	1,137	1,312	
85,000	90,000	332	728	1,083	1,296	1,496	
90,000	95,000	373	818	1,215	1,456	1,681	
95,000	$100,000^4$	414	908	1,348	1,615	1,865	

¹This table only applies to lease terms beginning after August 5, 1997. ²For the last tax year of the lease, use the dollar amount for the preceding year.

³If the fair market value of the car is more than \$100,000, see Revenue Procedure 98-24 (1998-10 IRB 31). ⁴If the fair market value of the car is more than \$100,000, see Revenue Procedure 98-30 (1998-17 IRB 6).

Appendix B-3. Inclusion	Amounts for	Electric Cars	First Leased in 1999
-------------------------	-------------	----------------------	----------------------

Fair Ma	rket Value			Tax Year of Lease	1						
Over	er Not Over 1st		2nd	3rd	4th	5th and Later					
\$ 47,000 \$ 48,000 \$ 7 \$ 14 48,000 49,000 14 28 49,000 50,000 20 43 50,000 51,000 27 57 51,000 52,000 33 71 52,000 53,000 39 86 53,000 54,000 46 100 54,000 55,000 52 114 55,000 56,000 59 128 56,000 57,000 65 142		28 43 57	\$ 21 42 62 83 105	\$ 26 51 77 102 127	\$ 30 59 88 118 147						
		151 177 202 228 253	177 205 235 264 292								
57,000 58,000 59,000 60,000 62,000	7,000 58,000 72 156 8,000 59,000 78 171 9,000 60,000 85 185 0,000 62,000 95 206		232 252 273 305 347	278 304 329 367 417	322 351 380 424 483						
64,000 66,000 68,000 70,000 72,000	66,000 68,000 70,000 72,000 74,000	120 133 146 159 172	263 291 320 348 377	389 432 473 516 558	468 518 569 619 669	541 600 658 716 775					
74,000 76,000 78,000 80,000 85,000	76,000 78,000 80,000 85,000 90,000	185 405 198 433 211 462 234 511 266 582		78,00019843364380,00021146268485,000234511758		78,00019843364377180,00021146268482285,000234511758910			822 910	833 891 949 1,052 1,198	
90,000 95,000	95,000 100,000 ²	298 331	654 724	968 1,075	1,163 1,289	1,343 1,489					

Appendix B-4. Inclusion Amounts for Electric Cars First Leased in 2000

Fair Ma	rket Value	Tax Year of Lease ¹							
Over	Not Over	1st	2nd	4th	5th and Later				
\$ 47,000	48,000 49,000 14 31 49,000 50,000 20 45 50,000 51,000 27 59		\$26	\$ 32	\$ 36				
48,000			47	57	66				
49,000			69	82	95				
50,000			90	107	124				
51,000			110	133	153				
52,000	53,000	39	88	132	157	183			
53,000	54,000	46	102	153	183	211			
54,000	55,000	52	116	174	209	240			
55,000	56,000	59	130	195	234	270			
56,000	57,000	65	145	216	259	299			
57,000 58,000 59,000 60,000 62,000	58,000 59,000 60,000 62,000 64,000	72 159 78 173 85 187 95 208		59,0007817325860,0008518727962,00095208311		258 279	284 310 335 373 423	328 357 387 430 489	
64,000	66,000	120	266	394	474	547			
66,000	68,000	133	294	437	524	606			
68,000	70,000	146	322	480	574	664			
70,000	72,000	159	351	521	625	723			
72,000	74,000	172	379	564	675	781			
74,000	76,000	185	407	606	727	838			
76,000	78,000	198	436	648	777	897			
78,000	80,000	211	464	690	828	955			
80,000	85,000	234	514	763	916	1,058			
85,000	90,000	266	585	869	1,042	1,204			
90,000	95,000	298	656	975	1,168	1,350			
95,000	100,000 ³	331	727	1,080	1,295	1,495			

¹For the last tax year of the lease, use the dollar amount for the preceding year.

²If the fair market value of the car is more than \$100,000, see Revenue Procedure 99-14 (1999-5 IRB 56). ³If the fair market value of the car is more than \$100,000, see Revenue Procedure 2000-18 (2000-9 IRB 726).

Appendix B-5. Inclusion Amounts for E	Electric Cars First Leased in 2001
---------------------------------------	------------------------------------

Fair Ma	rket Value	ket Value Tax Year of Lease ¹						
Over	Not Over	1st	2nd	3rd	4th	5th and Later		
\$ 47,000	48,000 49,000 17 39 49,000 50,000 25 57 50,000 51,000 33 75		\$ 33	\$ 40	\$ 46			
48,000			60	71	83			
49,000			86	104	119			
50,000			113	135	157			
51,000			139	167	193			
52,000	53,000	50	111	165	199	230		
53,000	54,000	58	129	192	231	266		
54,000	55,000	66	147	218	263	304		
55,000	56,000	74	165	245	295	340		
56,000	57,000	82	183	272	326	377		
57,000	58,000	91 200		299	358	414		
58,000	59,000	99 218		325	390	451		
59,000	60,000	107 236		352	422	487		
60,000	62,000	119 263		391	470	543		
62,000	64,000	136 298		445	533	616		
64,000	66,000	152	334	498	597	690		
66,000	68,000	168	370	551	661	763		
68,000	70,000	185	406	604	724	837		
70,000	72,000	201	442	657	788	910		
72,000	74,000	217	478	710	852	984		
74,000	76,000	234	513	764	915	1,057		
76,000	78,000	250	549	817	979	1,131		
78,000	80,000	266	585	870	1,043	1,204		
80,000	85,000	295	648	962	1,155	1,332		
85,000	90,000	336	737	1,095	1,314	1,517		
90,000	95,000	377	826	1,229	1,472	1,701		
95,000	100,000 ²	417	916	1,361	1,632	1,885		

Appendix B-6. Inclusion Amounts for Electric Cars First Leased in 2002

Fair Ma	rket Value	Tax Year of Lease ¹						
Over	\$,000 \$ 47,000 \$ 3 \$ 6 \$,000 48,000 7 16 \$,000 49,000 12 26 \$		Not Over 1st 2nd 3rd					
\$ 46,000 47,000 48,000 49,000			\$ 10 26 41 56	\$ 11 29 47 66	\$ 12 33 54 74			
50,000	51,000	21	47	71	83	96		
51,000	52,000	26	57	86	102	117		
52,000	53,000	31	67	101	120	138		
53,000	54,000	35	77	117	138	159		
54,000	55,000	40	87	132	156	180		
55,000	56,000	45	98	146	174	201		
56,000	57,000	49	108	161	193	222		
57,000	58,000	54	118	177	211	242		
58,000	59,000	59	128	192	229	264		
59,000	60,000	63	139	206	248	284		
60,000	62,000	70	154	229	275	316		
62,000	64,000	79	174	260	311	358		
64,000	66,000	89	195	290	347	400		
66,000	68,000	98	215	320	384	442		
68,000	70,000	107	236	350	420	484		
70,000	72,000	117	256	381	456	525		
72,000	74,000	126	276	411	493	567		
74,000	76,000	135	297	441	529	609		
76,000	78,000	145	317	472	564	652		
78,000	80,000	154	337	502	602	693		
80,000	85,000	170	373	555	665	767		
85,000	90,000	193	424	631	756	871		
90,000	95,000	217	475	706	847	976		
95,000	100,000 ³	240	526	782	937	1,081		

¹For the last tax year of the lease, use the dollar amount for the preceding year. ²If the fair market value of the car is more than \$100,000, see Revenue Procedure 2001-19 (2001-9 IRB 732). ³If the fair market value of the car is more than \$100,000, see Revenue Procedure 2002-14 (2002-5 IRB 450).



To help us develop a more useful index, please let us know if you have ideas for index entries. See "Comments and Suggestions" in the "Introduction" for the ways you can reach us.

Α

Accountable plan
Accounting to employer 28
Actual car expenses 16, 31
Actual cost 5
Adequate accounting 28
Adequate records 24
Advances, travel
Advertising 13, 14
Allocating between
business and
nonbusiness expenses 7, 10
Allocation of
reimbursement 32
Allowances and
reimbursements 27
Armed Forces
Artists, performing
Assistance (See Tax help)
Associated entertainment 11
Away from home 3

Q

В

_
Basis of car
Business and nonbusiness
entertainment 10
Business associate 5
Business trip 6, 7
Business use of
car 16, 17, 22, 23
More-than-50%-use test 18
Qualified business use 18

С

Car allowance
Car defined 16
Car expenses 15
Car pools 14
Car rentals
Clean-fuel cars 15, 20
Client, expenses paid for 30
Club dues 9
Comments on publication 2
Commuting 14
Conventions 9, 11
Cost of car
Cruise ships 9
Customer, expenses paid
for 30

D

18
20
22
20
20
24
24
11
32

Disposition of car 17, 23 Documentary evidence 24 Е Electric cars 15, 20 Employer-provided vehicles . . . 2 Entertainment: Deductible expenses 9, 10, 31 Facilities 10 Tickets 10, 26 Exceptions to the 50% limit 12 Excess depreciation of car . . 22 Excess reimbursements 27, 29 Expenses for others 4, 12 Extravagant expenses 5, 10

F

Fair mark	et v	ىلد		_	•						~ ~
		an	Je	0	T	Cá	ar				23
FAVR allo	owa	nc	е								29
Federal c											
prosecu	utior	าร									. 4
Federal ra	ate										28
Fee-basis	s off	icia	als	5							32
Forms:											
2106									3	1,	33
2106-l	ΕZ								3	1,	33
4562											26
4797											22
Free tax s	serv	ice	es								38

G Gifts, business 13

Н	
Hauling tools	15
Help (See Tax help)	
High-low rate	28
Home used as office	15
Hours of service limits	13
How to report business	
expenses	26
1	

Impairment-related work

impairment related werk
expenses 32
Incidental expenses 5
Inclusion amount
Incomplete records 25
Indefinite assignment 4
Independent contractor 30
Itinerant 3
K Keeping records 24, 26
Keeping records 24, 26
Keeping records 24, 26
Keeping records 24, 26

Depreciation deduction 18
Depreciation of car 20
Employee business
expenses
Exceptions to 50% limit 12
Gifts
Luxury water travel 8
Meals and
entertainment 12
Section 179
deduction 16, 21
Skyboxes 10
Local transportation 13
Luxury skyboxes 10
Luxury water travel 8

Μ

IVI
M&IE
MACRS depreciation 19
MACRS depreciation chart 20
Main place of business or
work 3
Meal allowance 5
Meal allowance, standard 28
Meal expenses 31
Actual cost 5
Standard meal allowance 5
Meals and entertainment:
50% limit
Meals and incidental
expenses 28
Meetings, expenses of
attending 10, 11
Membership fees 9
Military personnel 3, 14
More information (See Tax help)

Ν

Necessary expense Nonaccountable plan North American area	30
O Office in the home	
Ordinary expense	

Ρ

1
Per diem allowances:
High-low rate
Meals and incidental
expenses rate 28
Regular rate
Reporting expenses 28, 29
Performing artists
Personal trip 6,8
Personal use
of car 16, 18, 20, 22, 23
Placed in service, car 16
Probationary work period 4
Prorating standard meal
allowance
Proving expenses 24
Publications (See Tax help)

R
Reasonable period 27
Recordkeeping 24
Recovery period of car 19, 22
Regular federal per diem
rate 28
Reimbursements:
Excess
For personal
expenses 27, 28
General rules 27
Reporting 32
Unclaimed
Related to employer 6
Reporting business
expenses 26
Returning excess
reimbursement
Rural mail carriers 15

S

•
Section 179 deduction 16, 21
Self-employed person 13, 26
Skyboxes 10
Special depreciation allowance:
Amount 17
Election not to claim 17
Qualified property 17
Spouse, expenses for 4, 12
Standard meal
allowance 5, 28
Amount 6
Standard mileage rate:
Amount 15
Depreciation adjustment 24
How to report 29, 31
Substantiation of
expenses 24
Suggestions for publication 2

2

1			
Tax help			38
Tax home			
Taxpayer Advocate			
Temporary assignment		4	, 14
Temporary work location			14
Tickets:			
Charity event			10
Entertainment	1	0	, 26
Traffic violations			16
Trade-in of car	1	8	, 23
Traffic tickets			16
Transient			
Transportation			
Transportation expenses			
Transportation workers			. 6
Travel:			
Advance			29
Allocation rules			. 7
Away from home			
Deductible expenses			
Expenses for others			
In the United States			. 6
Luxury water	•	·	. 8
Meals expense	•	·	. 5
Outside the United States		·	. 7
_			

т	T١	1	TDD/	information				38

U

Union hall, trips from 15 Unrecovered basis of car 22

•

Volunteers 2

W

Water travel 8